# ST122HDMI2 ST124HDMI2

2/4-Port High Speed HDMI Video Splitter with Audio

# **Installation Guide**

# **Packaging Contents**

- 1 x HDMI Video Splitter
- 1 x Power Adapter
- 1 x Installation Guide

# **System Requirements**

- HDMI enabled display devices (e.g. monitor, HDTV, etc)
- HDMI enabled video source (e.g. computer, PVR/DVR, etc)
- Available AC power outlet

# Installation

- Make sure all displays and the video source device are turned off before installing.
- 2.Connect an HDMI cable (not included) from each of the video display devices (e.g. monitor, HDTV, etc) to the numbered output HDMI connectors on the video splitter.


**NOTE:** Port 1 is the primary output so EDID information will be taken from there. The capabilities of the display on Port 1 will be applied to all other ports so be careful not to exceed the capabilities of the other displays.


- 3.If connecting audio separately from HDMI, connect speakers to the corresponding 3.5mm audio outputs.
- 4.Connect an HDMI cable (not included) from the video source device (e.g. computer, PVR/DVR, etc) to the 'SOURCE' input HDMI connector on the video splitter.
- 5.If connecting audio separately from HDMI, connect the audio source to the input 3.5mm audio connector.
- 6.Connect the included power adapter to the video splitter.
- 7.Turn on the display devices, followed by the video source. The video output should be displayed on all connected display devices.



Hard-to-find made easy

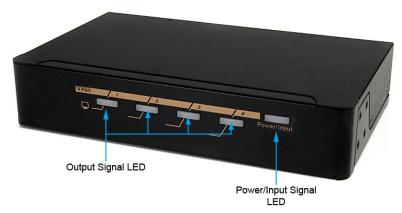
### ST122HDM12






### ST124HDMI2

\*actual product may vary from photos







## Hard-to-find made easy

# **Specifications**

	ST122HDMI2	ST124HDMI2
Number of Ports	2	4
Video Signal	High Speed HDMI (HDMI 1.3)	
Connectors	1 x HDMI female (input) 2 x HDMI female (output) 1 x 3.5mm mini-jack Audio (input) 2 x 3.5mm mini-jack Audio (output) 1 x DC Power	1 x HDMI female (input) 4 x HDMI female (output) 1 x 3.5mm mini-jack Audio (input) 4 x 3.5mm mini-jack Audio (output) 1 x DC Power
LEDs	1 x Power/Signal Input 2 x Signal Output	1 x Power/Signal Input 4 x Signal Output
Maximum Video Resolution	1920x1200 / 1080p	
Maximum Cable Distance	5 m	
Audio Support	Yes	
HDCP Support	Yes	
DDC Support	Yes	
Power Adapter	9~12VDC, 1500mA, center positive	
Enclosure Material	Metal	
Operating Temperature	0°C ~ 40°C (32°F ~ 104°F)	
Storage Temperature	-20°C ~ 60°C (-4°F ~ 140°F)	
Humidity	0% ~ 80%	
Dimensions	180.0mm x 80.0mm x 19.0mm	220.0mm x 135.0mm x 44.0mm
Weight	500 g	1074 g

#### **FCC Compliance Statement**

This equipment has been tested and found to comply with the limits for a Class B digital device, pursuant to part 15 of the FCC Rules. These limits are designed to provide reasonable protection against harmful interference in a residential installation. This equipment generates, uses and can radiate radio frequency energy and, if not installed and used in accordance with the instructions, may cause harmful interference to radio communications. However, there is no guarantee that interference will not occur in a particular installation. If this equipment does cause harmful interference to radio or television reception, which can be determined by turning the equipment off and on, the user is encouraged to try to correct the interference by one or more of the following measures:

- Reorient or relocate the receiving antenna.
- Increase the separation between the equipment and receiver.
- Connect the equipment into an outlet on a circuit different from that to which the receiver is connected.
- · Consult the dealer or an experienced radio/TV technician for help.

### Use of Trademarks, Registered Trademarks, and other Protected Names and Symbols

This manual may make reference to trademarks, registered trademarks, and other protected names and/or symbols of third-party companies not related in any way to StarTech.com. Where they occur these references are for illustrative purposes only and do not represent an endorsement of a product or service by StarTech.com, or an endorsement of the product(s) to which this manual applies by the third-party company in question. Regardless of any direct acknowledgement elsewhere in the body of this document, StarTech.com hereby acknowledges that all trademarks, registered trademarks, service marks, and other protected names and/or symbols contained in this manual and related documents are the property of their respective holders.

#### Technical Support

StarTech.com's lifetime technical support is an integral part of our commitment to provide industry-leading solutions. If you ever need help with your product, visit www.startech.com/support and access our comprehensive selection of online tools, documentation, and downloads.

### Warranty Information

This product is backed by a one year warranty.

In addition, StarTech.com warrants its products against defects in materials and workmanship for the periods noted, following the initial date of purchase. During this period, the products may be returned for repair, or replacement with equivalent products at our discretion. The warranty covers parts and labor costs only. StarTech.com does not warrant its products from defects or damages arising from misuse, abuse, alteration, or normal wear and tear.

#### Limitation of Liability

In no event shall the liability of StarTech.com Ltd. and StarTech.com USA LLP (or their officers, directors, employees or agents) for any damages (whether direct or indirect, special, punitive, incidental, consequential, or otherwise), loss of profits, loss of business, or any pecuniary loss, arising out of or related to the use of the product exceed the actual price paid for the product. Some states do not allow the exclusion or limitation of incidental or consequential damages. If such laws apply, the limitations or exclusions contained in this statement may not apply to you.