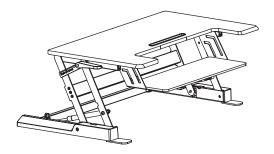
Owner's Manual



Height Adjustable Sit-Stand Desktop

Model: WWSSD3622





CAUTION: DO NOT EXCEED MAXIMUM LISTED WEIGHT CAPACITY (33 lb. / 15 kg). SERIOUS INJURY OR PROPERTY DAMAGE MAY OCCUR!

Este manual esta disponible en español en la página de Tripp Lite: www.tripplite.com

Ce manuel est disponible en français sur le site Web de Tripp Lite : www.tripplite.com

Русскоязычная версия настоящего руководства представлена на веб-сайте компании Tripp Lite по адресу: www.tripplite.com

Dieses Handbuch ist in deutscher Sprache auf der Tripp Lite-Website verfügbar: www.tripplite.com

PROTECT YOUR INVESTMENT!

Register your product for quicker service and ultimate peace of mind. You could also win an ISOBARGULTRA surge protector—a \$100 value! www.tripplite.com/warranty





Manufacturing Excellence.

1111 W. 35th Street, Chicago, IL 60609 USA • www.tripplite.com/support

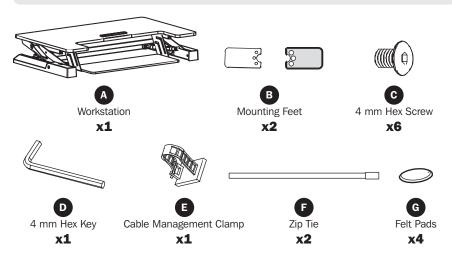
Copyright © 2017 Tripp Lite. All rights reserved.

17-06-251-933704-EN.indd 1 6/19/2017 3:24:32 PM

Component Checklist



IMPORTANT: Ensure all parts according to the component checklist have been received prior to installation. If any parts are missing or faulty, visit www.tripplite.com/support for service.



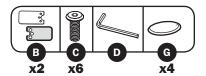
Assembly

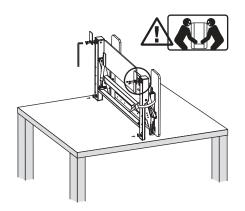


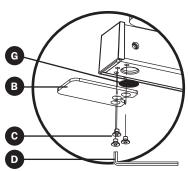
17-06-251-933704-EN.indd 2 6/19/2017 3:24:34 PM

2A

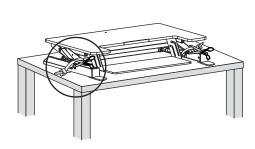
Flip the workstation onto its rear side so it stands upright. For improved stability and traction, attach the washers, mounting feet and hex screws. Secure hardware with the included 4 mm hex key.

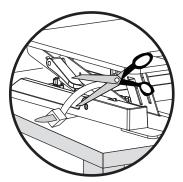






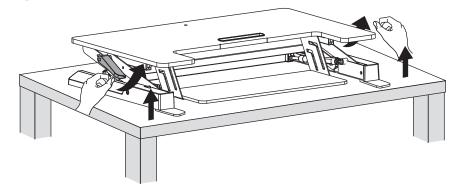
Using scissors or other sharp tool, cut the zip ties securing the workstation.





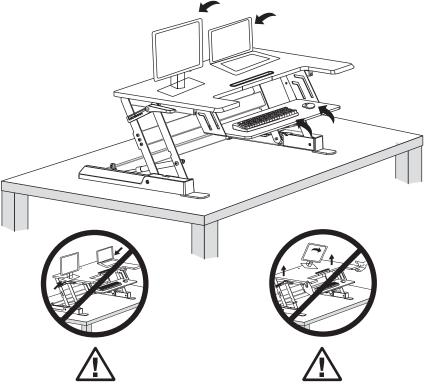
17-06-251-933704-EN.indd 3 6/19/2017 3:24:37 PM

3 Press both workstation handles to raise or lower the unit.



4

Place monitors, keyboard and/or laptops onto the workstation.

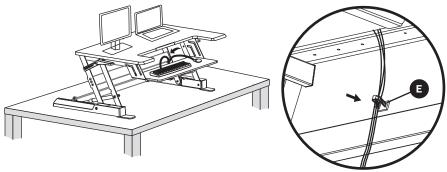


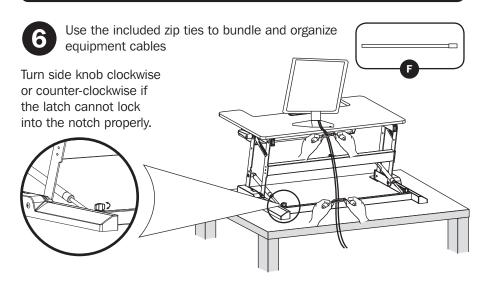
Keep monitors and laptops placed firmly in the center of the top surface. Allowing any part of the equipment to hang off the edge may result in property damage and/or personal injury.

Make sure to raise the unit slowly. Raising the workstation too quickly may create an unstable situation resulting in property damage and/or personal injury.













Leave enough cable slack to allow for full range of vertical motion (15" / 38 cm). Failure to heed this warning may result in property damage and/or personal injury.





To avoid the potential to pinch cables, it is important to follow the cable routing instructions in this manual. Failure to follow these instructions may result in equipment damage and/or personal injury.

∕!\ WARNING

PINCH POINT

DO NOT place hands on or near support bars. Pinch points are created during lifting and lowering the worksurface. Failure to follow these instructions may result in serious personal injury.



17-06-251-933704-EN.indd 7 6/19/2017 3:24:44 PM

Warranty and Product Registration

5-Year Limited Warranty

Seller warrants this product, if used in accordance with all applicable instructions, to be free from original defects in material and workmanship for a period of 5 years from the date of initial purchase. If the product should prove defective in material or workmanship within that period, Seller will repair or replace the product, in its sole discretion.

THIS WARRANTY DOES NOT APPLY TO NORMAL WEAR OR TO DAMAGE RESULTING FROM ACCIDENT, MISUSE, ABUSE OR NEGLECT. SELLER MAKES NO EXPRESS WARRANTIES OTHER THAN THE WARRANTY EXPRESSLY SET FORTH HEREIN. EXCEPT TO THE EXTENT PROHIBITED BY APPLICABLE LAW, ALL IMPLIED WARRANTIES, INCLUDING ALL WARRANTIES OF MERCHANTABILITY OR FITNESS, ARE LIMITED IN DURATION TO THE WARRANTY PERIOD SET FORTH ABOVE; AND THIS WARRANTY EXPRESSLY EXCLUDES ALL INCIDENTAL AND CONSEQUENTIAL DAMAGES. (Some states do not allow limitations on how long an implied warranty lasts, and some states do not allow the exclusion or limitation of incidental or consequential damages, so the above limitations or exclusions may not apply to you. This warranty gives you specific legal rights, and you may have other rights which vary from jurisdiction to jurisdiction).

WARNING: The individual user should take care to determine prior to use whether this device is suitable, adequate or safe for the use intended. Since individual applications are subject to great variation, the manufacturer makes no representation or warranty as to the suitability or fitness of these devices for any specific application.

PRODUCT REGISTRATION

Visit www.tripplite.com/warranty today to register your new Tripp Lite product. You'll be automatically entered into a drawing for a chance to win a FREE Tripp Lite product!*

* No purchase necessary. Void where prohibited. Some restrictions apply. See website for details.

Tripp Lite has a policy of continuous improvement. Specifications are subject to change without notice.





1111 W. 35th Street, Chicago, IL 60609 USA • www.tripplite.com/support

8 17-06-251 93-3704_RevA

17-06-251-933704-EN.indd 8 6/19/2017 3:24:45 PM