## **UNION Door Closers**

## N8824BC **Medium Duty**



### Application:

- Suitable for fire resistant doors and other internal doors
- Sizes EN 2-4 wind through adjustable

#### Specification:

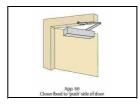
- Aluminium body, steel armset
- Independent door speed and latch controls
- Adjustable backcheck
- Non-handed for maximum flexibility
- Concealed fixings and adjustment controls
- Curve or Linear cover styles in a choice of finishes
- Adjustable, flatform arm
- Easy-to-use template and pictorial fitting instructions
- Also available as hold-open
- Universal can be fitted as App. 1, App. 66 or App. 61
- Available in SIL, SSF, PSF, GLD and PBF finishes. All covers have matching arms

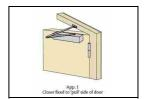


- SIL Silver finish
- SSF Satin Stainless Steel finish
- PSF Polished Stainless Steel finish
- PBF Polished Brass finish
- GLD Gold finish

	Apps 1 & 61	App 66
Max door width	1100mm	1100mm
Max door mass	80kg	60kg
Max opening angle	1350	160°









#### Standards:

- Certificate Number: 1121-CPD-AD0052 (CE mark not valid if door width/mass exceeds values shown)
- 3rd party tested to BS EN 1154 3 8 4/2 1\* 1 3
  - \* Included in fire tests to BS EN 1634-1 with assessment for use on timber fire doors with intumescent protection up to FD120
- Certifire Certificate Number: CF410







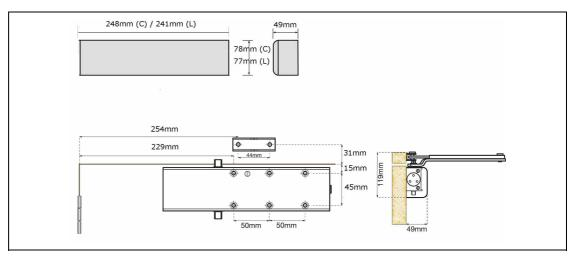


# **UNION Door Closers**

N8824BC Medium Duty



Technical Design:



Variants:

J-N8824BC-C-GLD	Size 2 - 4 wind-through CE marked door closer with backcheck and curved cover
J-N8824BC-C-SIL	Size 2 - 4 wind-through CE marked door closer with backcheck and curved cover
J-N8824BC-C-SSF	Size 2 - 4 wind-through CE marked door closer with backcheck and curved cover
J-N8824BC-L-GLD	Size 2 - 4 wind-through CE marked door closer with backcheck and linear cover
J-N8824BC-L-SIL	Size 2 - 4 wind-through CE marked door closer with backcheck and linear cover
J-N8824BC-L-SSF	Size 2 - 4 wind-through CE marked door closer with backcheck and linear cover