

THE MEGAMAN®

LIGHTING 9 CATALOGUE



www.megamanuk.com

MEGAMAN^{*} is a global brand in high-performance, energyefficient lighting and an innovative leader in the use of LED with design and technology that targets the best eco-lighting solutions. Megaman products are widely distributed throughout the world, including Europe, Asia Pacific, Middle East, North America and Latin America, covering more than 90 countries. By setting environmental management as one of the company's highest priorities, Megaman is focusing on eco-friendly environmental processes from initial design, to manufacturing, research and development, and the disposal or recycling of its products.



65



Megaman (UK) Limited Megaman House 2 Quadrant Park Mundells Welwyn Garden City Herts AL7 1FS

T: +44 (0)1707 386000 F: +44 (0)1707 386001 E: sales@megamanuk.com



Follow us @megamanukltd

© MEGAMAN® (UK) LTD APRIL 2022

All information stated is correct at the time of printing and subject to change without prior notice.

Providing flexible lighting solutions for a wide range of indoor and outdoor applications, introducing MEGAMAN®'s new and improved fixture and lamp portfolio.

For adaptable, high-performance fixture solutions, look no further than our new Performa range. Combining quality materials and value-added features like motion sensors, emergency compatibility, dual beam (DBT) and colour change technology (CCT), performance is at the heart of all Performa solutions.

For cost-effective, staple products, the Essentials range should be every contractor and wholesaler's go-to. Providing reliability over innovation, Essentials solutions are there for the day-to-day, delivering in terms of cost and results for both retrofit and new-build installations.

Collectively these two ranges provide you with more choice and echo Megaman's long-standing LED lamp collections – Professional and Economy – with a product for every eventuality.

Designed with ease of installation in mind, these new fixture ranges emphasise our ongoing commitment to supporting and making life easier for our contractors and stockists. Simple, one-box solutions, they're ideal to keep in the back of the van; but our wholesalers' and ease of stock control was also at the forefront during product development.



WWW.MEGAMANUK.COM | 01707 386000 MEGAMAN®

ssentials

MEGAMAN

1

MEGAMAN®

MEGAMAN® UK-WIDE SALES TEAM

The Megaman Business Development team have been specifically trained to enhance our relationship with our customers and to ensure that we offer the individual support that they require.

Technical product advice and suggestions to ensure that the correct lighting solutions are selected for each clients requirements.

Recommendations on how to reduce energy consumption and save on energy bills.

Help in lowering carbon emissions to meet Government targets and fulfil ISO accreditations.

Advice on changes in regulations. Guidance on new lamp and lighting technologies.



SCOTLAND, N. IRELAND, ISLE OF MAN & REPUBLIC OF IRELAND CONTACT: 07931 817211



WALES & WEST MIDLANDS CONTACT: 07931 817212 EAST MIDLANDS & ANGLIA CONTACT: 07813 695891

LONDON & SOUTH EAST CONTACT: 07976 620377

SOUTH WEST CONTACT: 07811 144540

BRINGING A SMARTER LIFE IN LIGHT

CONTENTS







LED FIXTURES

MEGAMAN[®] offers a full spectrum of LED FIXTURES on applications such as retail, hotels, restaurants, homes and offices; and even the highly harsh and demanding modern intensive animal farming environments.





MEGAMAN[®] PERFORMA | LED FIXTURES RANGE







COMMERCIAL | LED PANEL

BERTO

ULTRA SLIMLINE HIGH PERFORMANCE & MAINTENANCE FREE BERTO SIDELIT TPO LED PANELS DELIVER A FLICKER **FREE AND LOW GLARE EVEN** LIGHT DISTRIBUTION THAT'S SUITABLE FOR MULTIPLE APPLICATIONS.

FEATURES & BENEFITS

- High performance Sidelit TPb LED ≤UGR22 panels
- Comes with non dimming driver
- Surface and suspension mounting kits available separately
- 110° beam angle
- 50.000 hours rated life
- Up to 100 lumen per system watt efficacy
- Perfect for shallow ceiling voids
- Quick & easy installation
- Lightweight LED panel with non discolouring TPb rated diffusers
- Suitable for use in exposed T-grid ceilings
- Ideal for general lighting use
- Long maintenance period and low lumen depreciation
- Can be used as part of a Part L building compliance

Applications

- **Shopping centres**
- **Retail stores**
- Hospitals
- **General lighting**

710502SIDELI Emergency Kit

MEGAMAN







Suspension Kit for Sidelit panels for Panel, 1.0m



Suspension Kit for Panel, 1.8m

710941 DALi Driver 199x55x24.5mm



Loop Through Junction Box with 3 Pin



710933 Surface Mounted Frame 600x600x64mm







MEGAMAN[®]

COMMERCIAL | LED PANEL

BERTO SQUARE SIDELIT TPb LED PANEL

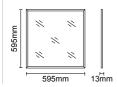
36W | 4000K/6500K | 3600lm | 50,000hrs | Non-Dim Driver





Photometric data: Please refer to our website for up to date photometric information.

DIMENSIONS





Loop through wiring adaptor MEGAMAN[®] PERFORMA BERTO

SIDELIT TPb panel is an integrated LED lighting solution that facilitates easy installation and maintenance. It delivers a high luminous efficacy up to 100lm/W – matching the lighting levels of 3 x 18W T8 and 3 x 24W HE T5 fluorescent modular fittings.



See page 60 for MEGAMAN® ESSENTIALS BERTO BACKLIT LED PANEL economy option.

| Order Code | Watts | Colour Temp (K) /CRI | Lumens (lm) | Dimmable | Beam Angle | Hrs Lamp Life (max) | Dimensions (LxWxH mm) |
|---|-------|----------------------------|----------------|----------|---------------|------------------------------|--------------------------|
| 130340 UGR22 TPb SIDELIT (SQUARE) X1 PANEL | 36W | 4000K / 80 | 3600 | Ν | 110° | 50,000 | 595x595x13 |
| 130342 UGR22 TPb SIDELIT (SQUARE) X1 PANEL | 36W | 6500K / 80 | 3600 | Ν | 110° | 50,000 | 595x595x13 |

Output and lamp life stated are maximum 'up to' figures achieved. Operating temperature -30 $^{\circ}\text{C}$ to +40 $^{\circ}\text{C}$



COMMERCIAL | PENDANT



DALI Version

CALL: 01707 386000 EMAIL: SALES@MEGAMANUK.COM

MEGAMAN

MEGAMAN® LIGHTING CATALOGUE | V04

MEGAMAN® PERFORMA | COMMERCIAL FIXTURE





COMMERCIAL | PENDANT

GABIO INTEGRATED LED PENDANT

20W-30W | 4000K | 2000-3500Im | 50,000hrs | Built-in LED Driver





Photometric data Please refer to our website for up to date photometric information.

MEGAMAN® PERFORMA GABIO offers

a slim aluminium linear profile and understated design which is suitable for any interior installation. Its unrivalled adaptability and seamless light system makes Gabio the perfect choice for most applications.

DIMENSIONS





| Order Code | Watts | Colour Temp (K) /CRI | Lumens (Im) | Dimmable | Beam Angle | Hrs Lamp Life (max) | Weight (g) | Dimensions (LxWxH mm) |
|------------|-------|-------------------------|------------------------------|----------|---------------|------------------------|---------------|-----------------------------|
| 190550 | 20W | 4000K / 80 | 2000 (with driver) | Ν | 90° | 50,000 | 1347 | 1142x57x56 |
| 190552 | 30W | 4000K / 80 | 3500 (with driver) | Ν | 90° | 50,000 | 1362 | 1142x57x56 |
| 190554 | 30W | 4000K / 80 | 3500 (1000 Up/ 2500 Down) | Ν | 90° | 50,000 | 1362 | 1142x57x56 |
| 190556 | 30W | 4000K / 80 | 3500 (Dali) | Ν | 90° | 50,000 | 1362 | 1142x57x56 |

Output and lamp life stated are maximum 'up to' figures achieved. Operating temperature -30°C to +40°C





G

5 Selectable lumen outputs

INDUSTRIAL | HIGH BAY





FEATURES & BENEFITS

- Passive cooling structure
- Excellent heat dissipation with graphene housing
- Easy installation with single point hook mounting design
- Eye hook included
- **IP65** protection
- Anti-surge protected fitting
- In-line flex connector with push fit. Allows PCR2000 flex to be connected without using additional adaptable box. Reducing installation time dramatically
- 50,000hrs L70B50 at Ta40°C
- Compatible with microwave sensor
- Flicker free to avoid stroboscopic effect with rotating machines.
- High vandal resistant with IK08 Reflector & refractor as optional accessories
- Counter balance included with Microwave Motion Sensor to ensure balanced instal



Micro

10729 GEO 2 Microwave Motion Sensor wire 300mm



90706 70° Polycarbonate Reflector



90704 90° Aluminium Reflector



0842 GEO 2 Motion Sensor Remote Control







MEGAMAN[®]

INDUSTRIAL | HIGH BAY

GEO 2 IP65 LED HIGH BAY with Selectable Wattage

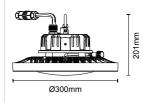
70-150W | 4000K | 10500-21000lm | 50,000hrs | Dimmable





Photometric data: Please refer to our website for up to date photometric information.

DIMENSIONS





5 Selectable Outputs

- 70W 10500lm
- 90W 13500lm
- 100W 15000lm
 125W 18900lm
- 125W 18900lm
 150W 21000lm
- 150W 21000lm

MEGAMAN[®]'s PERFORMA GEO 2 is a highly flexible remote controllable high bay fixture with variable wattage output

bay fixture with variable wattage output and a robust IP65 & IK08 passive cooling structure.

New GEO 2 is an innovative high performance LED high bay fixture, that is designed for an easy single point, low labour cost installation. An ideal powerful energy saving lighting solution for large areas with some of today's most demanding environments.



See page **62** for MEGAMAN® **ESSENTIALS LED HIGH BAY** (**KEO**) economy option.

| Order Code | Watts | Colour Temp (K) /CRI | Lumens (Im) | Dimmable | Beam Angle | Hrs Lamp Life (max) | Weight (g) | Dimensions (H x Dia mm) |
|------------|-----------------------|-------------------------|----------------------------------|----------|---------------|------------------------|---------------|-------------------------------|
| 710931 | 70/90/100 125/150W | 4000K / 80 | 10500/13500/15000 18900/21000 | Y | 110° | 50,000 | 1347 | 201x300 |

Output and lamp life stated are maximum 'up to' figures achieved. Operating temperature -30°C to +40°C



INDUSTRIAL | FLOODLIGHT





MEGAMAN® LIGHTING CATALOGUE | V04



MEGAMAN[®]

INDUSTRIAL | FLOODLIGHT

TOTT 2 IP65 INTEGRATED LED FLOODLIGHT

9.5-85W | 4000K | 1050-10600lm | 50,000hrs |















| Order Code | Watts | Colour Temp (K) /CRI | Lumens (Im) | Dimmable | Beam Angle | Hrs Lamp Life (max) | Weight (g) | Dimensions (L x W x H mm) |
|------------|-------|-------------------------|----------------|----------|---------------|------------------------|---------------|------------------------------|
| 710889 | 9.5W | 4000K / 80 | 1050 | Ν | 100° | 50,000 | 180 | 60x105x132 |
| 710890 | 24W | 4000K / 80 | 2660 | N | 100° | 50,000 | 390 | 79x197x179 |
| 710891 | 45W | 4000K / 80 | 5000 | Ν | 100° | 50,000 | 550 | 79x197x230 |
| 710677 | 85W | 4000K / 80 | 10600 | Ν | 100° | 50,000 | 1450 | 84x297x326 |

DYR

is a non pre-flexed slim, lightweight and integrated LED Floodlight range. Providing high lumen output, powerful and uniform floodlight illumination, that's perfect for numerous applications in the harshest

LED FLOODLIGHT (VOSS) economy option.

Output and lamp life stated are maximum 'up to' figures achieved. Operating temperature -30°C to +40°C





BULKHEAD | INDOOR

RENZO

INNOVATIVE PLUG-AND-PLAY MODULAR SYSTEM **DESIGN IN THREE DIFFERENT SIZES** WITH UNIQUE **MEGAMAN[®] LIGHTING CONTROL OPTIONS**





3YR VARRANT 3 Year Warranty on both Microwave

Motion Sensor and Emergency Kit.

Microwave Motion Sensor Emergency Kit

RENZO MODULAR SYSTEM



CCT Technology Module Standard on all 3 sizes in the Renzo range

Emergency Kit Module

High power factor >0.9 MEGAMAN® RENZO with microwave motion sensor can

Able to mix colour temperature

FEATURES & BENEFITS Plug-and-play modular design enhances the installation flexibility

50,000 hours rated life IP44 rated

through driver

serve as a master device to control others

MEGAMAN[®]

- Homogeneous light output with durable PMMA cover avoiding yellowing deterioration
- Suitable for wall and ceiling mounting
- Will not yellow with use
- Part L compliant
- Selectable lumen output (930/1400lm) for RENZO M and (930-2000lm) for RENZO L size

BESA box mountable



) Microwave Motion Sense

Microwave Motion Sensor Module



MEGAMAN



MEGAMAN® LIGHTING CATALOGUE | V04

MEGAMAN® PERFORMA | BULKHEAD FIXTURE



BULKHEAD | INDOOR

RENZO INTEGRATED MODULAR LED BULKHEAD

11-22W | 3000K/4000K | 930-2000lm | 50,000hrs | Non-Dim Driver



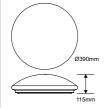


PLUG & PLAY MODULAR DESIGN Flicker Free Toolless & Fast Instal

Photometric data

Please refer to our website for up to date photometric information.

DIMENSIONS





MEGAMAN* RENZO consists of 3 unique MEGAMAN* luminaire design elements; Modular System, Switching CCT and Selectable lumen output. This together with 3 different sizes, provides a unique '1 Box' Plug-and-play modular system solution that enables wholesalers and installers, in-situ installation solutions according to their needs. Such as microwave motion sensor and emergency kit.



See page 68 for MEGAMAN® ESSENTIALS INDOOR LED BULKHEAD (KATIA) economy option.

| Order Code | Watts | Colour Temp (K) /CRI | Lumens (lm) | Dimmable | Beam Angle | Hrs Lamp Life (max) | Weight (g) | Dimensions (Dia x D mm) |
|---------------------------------------|-------------------|--|---|----------|---------------|------------------------|---------------|----------------------------|
| 710264 DUAL CCT* | 11W | 3000K / 80 4000K / 80 | 930 1000 | N | 110° | 50,000 | 420 | 280x100 |
| 710430 DUAL CCT & DUAL OUTPUT | 10W 15W | 3000K / 80 4000K / 80 3000K / 80 4000K / 80 | 930 1000 1300 1400 | Ν | 110° | 50,000 | 530 | 330x110 |
| 710274 DUAL CCT & TRI-LUMEN OUTPUT | 10W 15W 22W | 3000K / 80 4000K / 80 3000K / 80 4000K / 80 3000K / 80 4000K / 80 | 930 1000 1300 1400 1850 2000 | Ν | 110° | 50,000 | 720 | 390x115 |

Ø280mm

100mm

*RENZO S can fit either Emergency Kit or Microwave Sensor module.

Output and lamp life stated are maximum 'up to' figures achieved. Operating temperature -30°C to +40°C



MEGAMAN[®]

BULKHEAD | OUTDOOR

FONDA

PLUG-AND-PLAY MODULAR IP66 & IK10 LED BULKHEAD. DESIGNED TO PERFORM EFFECTIVELY AND EFFICIENTLY IN THE MOST DEMANDING ENVIRONMENTS.

CCESSORIES



0438 Fonda

Eyelid Trim Black



710437 Fonda Eyelid Trim White



710286 Microwave Motion Sensor

MEGAMAN



Emergency Kit

Application

- Residential/Commercial lighting
- Hotels
- Kitchen
- Corridors and stairwells
- Bathrooms (IP66)

FEATURES & BENEFITS

- Plug-and-play modular design enhances the installation flexibility
- IK10 vandal resistant rating
 Comes complete with security screws and key
- Corrosion free tough polycarbonate enclosure, UV resistant
- White and black options
- 50,000 hours rated life
- Soft diffused light with low glare and no unsightly hot spots
- MEGAMAN* Fonda Microwave Motion Sensor Module can be used as a master to standard versions (with loop through wiring) to create a more cost-effective way of installing.
- Suitable for numerous indoor and outdoor area applications
- Suitable for wall and ceiling mounting
- Simple and quick toolless push to fit wiring for cost saving install and maintenance
- BESA box mountable

ALL: 01707 386000



MEGAMAN® LIGHTING CATALOGUE | V04

MEGAMAN® PERFORMA | BULKHEAD FIXTURE



MEGAMAN[®]

BULKHEAD | OUTDOOR

FONDA IP66 INTEGRATED MODULAR LED BULKHEAD 10-14W | 4000K | 900lm | IK10 | 50,000hrs |







SIMPLE TOOLLESS PUSH FIT WIRING



Photometric data: Please refer to our website for up to date photometric information.

DIMENSIONS





85mm

A stylish corrosion free integrated outdoor LED bulkhead with low glare diffuser, **MEGAMAN* FONDA Modular LED Bulkhead**, is a robust modular system designed to provide a flexible lighting solution; that can be easily adapted on site to meet a wide range of outdoor applications. Quick to install with toolless push to fit wiring.



See page 70 for MEGAMAN® ESSENTIALS OUTDOOR LED BULKHEAD (RONDA) economy option.

| Order Code | Watts | Colour Temp (K) /CRI | Lumens (Im) | Dimmable | Beam Angle | Hrs Lamp Life (max) | Weight (g) | Dimensions (LxWxD mm) |
|----------------------------|-------|-------------------------|----------------|----------|---------------|------------------------|---------------|-----------------------------|
| 710298 (WHITE) | 10W | 4000K / 80 | 900 | N | 110° | 50,000 | 820 | 300x85 |
| 710325 (BLACK) | 10W | 4000K / 80 | 900 | N | 110° | 50,000 | 820 | 300x85 |
| 710297 WITH SENSOR (WHITE) | 11W | 4000K / 80 | 900 | Ν | 110° | 50,000 | 865 | 300x85 |
| 710327 WITH SENSOR (BLACK) | 11W | 4000K / 80 | 900 | N | 110° | 50,000 | 865 | 300x85 |
| 710386 EMERGENCY (WHITE) | 14W | 4000K / 80 | 900 | N | 110° | 50,000 | 1050 | 300x85 |
| 710387 EMERGENCY (BLACK) | 14W | 4000K / 80 | 900 | N | 110° | 50,000 | 1050 | 300x85 |











Photometric data: Please refer to our website for up to date photometric information.

FEATURES & BENEFITS

- Integrated LED Batten
- Integrated driver
- Concealed clip system
- 110° beam angle
- 50,000 hours rated life (L70 B50 at Ta25°C)
- Flicker free (flicker Ratio <3% @100Hz)
- BESA box compatible
- Pre-wired from one end with a 500mm flylead
- Ideal alternative to T5 and T8 fluorescent fitting
- Perfect for a number of different applications
- Simple installation and easy maintenance
- · Mounting is quick and tidy
- Wide light distribution
- Reduced maintenance costs
- Highly competitively priced LED batten

PRE-WIRED FROM ONE EN WITH 500MM FLYLEAD

Application

- Residential lighting
- Under cabinet lighting
- Staircases

MEGAMAN

Corridors



UK BESA box compatible





MEGAMAN[®] LIGHTING CATALOGUE | V04

MEGAMAN® PERFORMA | BATTEN FIXTURE



DIMENSIONS

600mm

4

900mm

1200mm

└── I the second secon

 $\bigcap_{\frac{1}{75\text{mm}}}\mathrm{I}_{75\text{mm}}^{\text{L}}$

____ I∯ 75mm

TONO INTEGRATED LED BATTEN

20-62W | 3000K-6500K | 2050-6550lm | 50,000hrs |



ZI∯

_____I⁴⁵

75mm



MEGAMAN® PERFORMA TONO is a cost-effective and reliable indoor LED batten that is a true replacement for T5 and T8 fluorescent tubes. A highly flexible and energy efficient LED fixture compared to traditional battens; that offers a longer lifetime and significantly lower operational costs. Ensuring a payback that meets the needs of the specification market.

| Order Code | | Watts | Colour Temp (K) /CRI | Lumens (Im) | Dimmable | Beam Angle | Hrs Lamp Life (max) | Weight (g) | Dimensions (LxW xH mm) |
|------------|-----|-------|-------------------------|----------------|----------|---------------|------------------------|---------------|---------------------------|
| 180380 | 2ft | 21W | 3000K / 80 | 2050 | N | 110° | 50,000 | 225 | 600x75x24mm |
| 180342E | 2ft | 20W | 4000K / 80 | 2200 | N | 110° | 50,000 | 225 | 600x75x24mm |
| 180390 | 2ft | 21W | 6500K / 80 | 2200 | N | 110° | 50,000 | 225 | 600x75x24mm |
| 180382 | 3ft | 31W | 3000K / 80 | 3050 | N | 110° | 50,000 | 310 | 900x75x24mm |
| 180344 | 3ft | 31W | 4000K / 80 | 3300 | N | 110° | 50,000 | 310 | 900x75x24mm |
| 180392 | 3ft | 31W | 6500K / 80 | 3300 | N | 110° | 50,000 | 310 | 900x75x24mm |
| 180384 | 4ft | 42W | 3000K / 80 | 4050 | N | 110° | 50,000 | 385 | 1200x75x24mm |
| 180346E | 4ft | 38W | 4000K / 80 | 4350 | N | 110° | 50,000 | 385 | 1200x75x24mm |
| 180394E | 4ft | 38W | 6500K / 80 | 4350 | N | 110° | 50,000 | 385 | 1200x75x24mm |
| 180386E | 5ft | 48W | 3000K / 80 | 5200 | N | 110° | 50,000 | 475 | 1500x75x24mm |
| 180348E | 5ft | 48W | 4000K / 80 | 5600 | Ν | 110° | 50,000 | 475 | 1500x75x24mm |
| 180396 | 5ft | 52W | 6500K / 80 | 5600 | N | 110° | 50,000 | 475 | 1500x75x24mm |
| 180388 | 6ft | 62W | 3000K / 80 | 6100 | N | 110° | 50,000 | 575 | 1800x75x24mm |
| 180350 | 6ft | 62W | 4000K / 80 | 6550 | N | 110° | 50,000 | 575 | 1800x75x24mm |
| 180398 | 6ft | 62W | 6500K / 80 | 6550 | N | 110° | 50,000 | 575 | 1800x75x24mm |

1500mm

1800mm

Output and lamp life stated are maximum 'up to' figures achieved. Operating temperature -30°C to +40°C





FARRON

MEGAMAN® PERFORMA FARRON INTEGRATED LED BATTEN WITH SINGLE AND TWIN OUTPUT OPTIONS FOR **GREATER LIGHTING CONTROL** WITH SIGNIFICANT ENERGY AND MAINTENANCE SAVING

BESA BOX

Standard Version



Emergency Version



FEATURES & BENEFITS

Integrated LED batten with single and twin output options

MEGAMAN[®]

- Variable and selectable wattages and lumen output
- BESA box compatible
- Optional built-in Microwave Motion Sensor and 3 hour Emergency Kit option available
- 120° beam angle
- 50,000 hours rated life
- High lumen output of up to 6400lm
- Emergency test at the end of batten for ease of use in situ
- Direct 1 to 1 replacement of T5 & T8 conventional linear fluorescent battens
- · Easy installation with ability to connect both ends by 25mm conduit and 25mm knockout holes
- Permanent live to facilitate the use of a non-maintained emergency luminaire and sensor modules
- Option to conceal cable entry
- · Cable entries and through wiring allows for linear series connection
- Control lighting when not in use
- Wide and even light distribution
- Low flicker ≤8%





MEGAMAN

MEGAMAN® PERFORMA | BATTEN FIXTURE

10-52W | 4000K | 1000-6400lm | 50,000hrs | Single & Twin Output





SELECTABLE WATTAGE



Photometric data: Please refer to our website for up to date photometric information.

DIMENSIONS



QUICK & EASY INSTALLATION & WIRING EASY TO USE EMERGENCY OPTION

MEGAMAN[®] PERFORMA LED batten FARRON, is direct replacement for

conventional indoor battens that offers both single and twin output options in one box. FARRON offers substantial energy and maintenance savings through variable and selectable wattages and lumen output. Built-in microwave motion sensor and 3 hour emergency kit options.



See page 72 for MEGAMAN® ESSENTIALS INDOOR LED BATTEN (GARRON) economy option.

| Order Code | | Watts | Colour Temp (K) /CRI | Lumens (Im) | Dimmable | Beam Angle | Hrs Lamp Life (max) | Weight (g) | Dimensions (LxWxH mm) |
|------------------------------|-----|--------|-------------------------|-------------|----------|---------------|---------------------------|---------------|--------------------------|
| 180360 | 2ft | 10/21W | 4000K / 80 | 1000/2100 | Ν | 120° | 50,000 | 950 | 600x80x65 |
| 180362 | 4ft | 20/40W | 4000K / 80 | 2000/4000 | Ν | 120° | 50,000 | 1720 | 1200x80x65 |
| 180364 | 5ft | 22/52W | 4000K / 80 | 2600/5200 | N | 120° | 50,000 | 2270 | 1500x80x65 |
| 180372 SENSOR | 5ft | 22/52W | 4000K / 80 | 2600/5200 | Ν | 120° | 50,000 | 2270 | 1500x80x65 |
| 180368 EMERGENCY | 5ft | 22/52W | 4000K / 80 | 2600/5200 | N | 120° | 50,000 | 2270 | 1500x80x65 |
| 180376 EMERGENCY & SENSOR | 5ft | 22/52W | 4000K / 80 | 2600/5200 | Ν | 120° | 50,000 | 2270 | 1500x80x65 |
| 180366 | 6ft | 26/52W | 4000K / 80 | 3400/6400 | Ν | 120° | 50,000 | 2660 | 1800x80x65 |
| 180374 SENSOR | 6ft | 26/52W | 4000K / 80 | 3400/6400 | Ν | 120° | 50,000 | 2660 | 1800x80x65 |
| 180370 EMERGENCY | 6ft | 26/52W | 4000K / 80 | 3400/6400 | Ν | 120° | 50,000 | 2660 | 1800x80x65 |
| 180378 EMERGENCY & SENSOR | 6ft | 26/52W | 4000K / 80 | 3400/6400 | N | 120° | 50,000 | 2660 | 1800x80x65 |

Output and lamp life stated are maximum 'up to' figures achieved. Operating temperature -30 $^{\circ}$ C to +40 $^{\circ}$ C





BATTEN | INDOOR & OUTDOOR

DINO 2

MEGAMAN® PERFORMA DINO 2 IS A TOUGH IP66 WATERPROOF & IK08 VANDAL PROOF BATTEN IDEAL FOR BOTH OUTDOOR AND INDOOR APPLICATIONS.

Permanent Live Option

80mm 600 / 1200 / 1500 / 1800mm

L1: Permanent Live L2: Switched Live

4-wire connection, allows unswitched live supply to the luminaire or appliances (i.e. CCTV, security alarm system, smoke detector, etc.) when the switch is off

ACCESSORIES

Applications

- Car Parks
- Warehouse
- Workshops
- Underground area
- Outdoor area

FEATURES & BENEFITS

- Integrated LED batten
- Available in a range of sizes and wattages
- · Permanent live option
- Optional cable gland covers
 available
- PIR Sensor Module available
- 120° beam angle
- 50000 hours rated life (L70 B50 at Ta 25°C)
- High lumen output of up to 6500lm
- Up to 123lm/W
- Offering 4-pole option
- Ideal alternative to T5 and T8 linear outdoor fluorescent luminaires
- Perfect for a number of different applications and spaces
- Simple installation and easy maintenance
- Permanent live to facilitate the use of a non-maintained emergency luminaire and sensor modules
- Option to conceal cable entry
- Cable entries and through wiring allows for linear series connection
- Control lighting when not in use
- Wide and even light distribution
- Reduced maintenance costs



1) 🗄

190800 DINO 2

PIR Sensor

MEGAMAN



711102 DINO 2 Emergency Kit



190750 DINO 2 End Covers



190740 DINO 2 Suspension Clips



190742 DINO 2 Brackets for theft protection





BATTEN | INDOOR & OUTDOOR

DINO 2 IP66 ANTI-CORROSIVE INTEGRATED LED **BATTEN with PIR Sensor & Emergency Kit options**

19-53W | 4000K | 1800-6500lm | 50,000hrs |





MEGAMAN®

ANTI-CORROSIVE IP66 LINEAR BATTEN **SUPERIOR REPLACEMENT** FOR T5 & T8 BATTENS **RANGE OF SIZES & WATTAGES**

MEGAMAN® PERFORMA DINO 2 is designed to offer an ideal alternative to T5 and T8 waterproof battens for outdoor and indoor applications. It comes with sliding stainless steel clips for easy and flexible installation. The permanent

live option of MEGAMAN® DINO 2

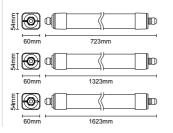
allows unswitched live supply to the

luminaire or appliances (i.e. sensors, emergency lighting, CCTV, security alarm system, smoke detector and so on.) when the switch is off.



Photometric data: Please refer to our website for up to date photometric information

DIMENSIONS



Max. number of connections wire

65 units for 191000

- 59 units for 191002
- 34 units for 191004
- 39 units for 191006
- 23 units for 191008

- Based on using 1.5mm²
- Number of looping up to 6A Max.

PIR sensor and emergency lighting options are available.



See page 74 for MEGAMAN® ESSENTIALS OUTDOOR LED BATTEN (ROCCA) economy option.

| Order Code | | Watts | Colour Temp (K) /CRI | Lumens (Im) | Dimmable | Beam Angle | Hrs Lamp Life (max) | Weight (g) | Dimensions (LxWxH mm) |
|------------|-------|-------|-------------------------|----------------|----------|---------------|------------------------|---------------|--------------------------|
| 191000 | 2.3ft | 19W | 4000K / 80 | 1800 | Ν | 120° | 50,000 | 679 | 723x60x54 |
| 191002 | 4.3ft | 21W | 4000K / 80 | 2350 | Ν | 120° | 50,000 | 1194 | 1323x60x54 |
| 191004 | 4.3ft | 36W | 4000K / 80 | 4300 | Ν | 120° | 50,000 | 1571 | 1323x60x54 |
| 191006 | 5.3ft | 32W | 4000K / 80 | 3600 | Ν | 120° | 50,000 | 1307 | 1623x60x54 |
| 191008 | 5.3ft | 53W | 4000K / 80 | 6500 | N | 120° | 50,000 | 1627 | 1623x60x54 |

Output and lamp life stated are maximum 'up to' figures achieved. Operating temperature -30°C to +40°C





BATTEN | CHEMICAL RESISTANT

DINO 2 FARM

MEGAMAN[®] PERFORMA DINO 2 FARM IS SPECIFICALLY DESIGNED TO WITHSTAND THE HARSH ENVIRONMENTS FOUND IN MODERN INTENSIVE FARMING.

nanent Live Option

L1: Permanent Live L2: Switched Live

4-wire connection, allows unswitched live supply to the luminaire or appliances (i.e. CCTV, security alarm system, smoke detector, etc.) when the switch is off.

ACCESSORIES

DINO 2 PIR sensor enables a master and slave light system



190800 DINO 2 PIR Sensor



190750 DINO 2 End Covers



190740 DINO 2 Suspension Clips



190742 DINO 2 Brackets for theft protection

FEATURES & BENEFITS

- Integrated LED batten
- Permanent live option
- Chemical resistant housing
- PIR Sensor Module available
- IP66 and IK04 high impact resistance rated
- 50000 hours rated life (L80 B10 at Ta 25°C)
- High lumen output of up to 6500lm
- Energy saving efficacies of up to 123lm/W
- Offering 4-pole option
- Ideal low energy alternative to T5 and T8 linear fluorescent luminaires
- Ammonia resistant, making it perfect for the demanding and often harsh farm environments
- Simple fast-fix stainless
 steel mounting clips for easy
 installation
- Permanent live to facilitate the use of a non-maintained emergency luminaire and sensor modules
- Option to conceal cable entry
- · Control lighting when not in use
- · Wide and even light distribution
- Reduced maintenance costs

Applications

- Agricultural environments
- Livestock husbandry; poultry, cattle and pigs

MEGAMAN

- Workshops
- Greenhouses
 - Outdoor areas



ALL: 01707 386000 MAIL: SALES@MEGAMANUK.COM







MEGAMAN®

BATTEN | CHEMICAL RESISTANT

DINO 2 FARM IP66 ANTI-CORROSIVE **INTEGRATED LED BATTEN with PIR Sensor option**

35-53W | 4000K | 4300-6500lm | 50,000hrs |





ANTI-CORROSIVE IP66 LINEAR BATTEN CHEMICAL & AMMONIA RESISTANT HOUSING PERMANENT LIVE OPTION



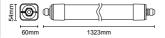
Photometric data website for up to date photometric

information.

Max, number of connections

- 34 units for 190796
- 23 units for 190798
- * Based on using 1.5mm² wire * Number of looping up to 6A Max.

DIMENSIONS







installation

DLG certified with ammonia resistant and is applicable for high pressure cleaning with a minimum distance of 15cm.

tool-less wiring and fast fixing stainless

steel mounting clips enable easy

| Order Code | | Watts | Colour Temp (K) /CRI | Lumens (lm) | Dimmable | Beam Angle | Hrs Lamp Life (max) | Weight (g) | Dimensions (LxWxH mm) |
|------------|-------|-------|-------------------------|----------------|----------|---------------|------------------------|---------------|--------------------------|
| 190796 | 4.3ft | 35W | 4000K / 80 | 4300 | N | 120° | 50,000 | 1060 | 1323x60x54 |
| 190798 | 5.3ft | 53W | 4000K / 80 | 6500 | Ν | 120° | 50,000 | 1194 | 1623x60x54 |

Output and lamp life stated are maximum 'up to' figures achieved. Operating temperature -30°C to +40°C





DOWNLIGHT | FULLY FIRE-RATED



FEATURES & BENEFITS

- TEGO 2 Selectable Dual CCT (2800K or 4000K) is easily activated by a simple twist of the lens once the fixture is installed.
- Press lens front cover to change beam angle with MEGAMAN[®] Dual Beam Technology
- Toolless wiring block and pushin terminal ensure easy install
- Flexible Loop in/Loop out feature enables for quick connection
- Range of magnetised bezel cover accessories available in 3 design finishes (Black, Chrome & Brushed Nickel)
- IP65 rated
- Flicker free ≤ 3%
- 7.5W with a 650lm output
- Triac Dimming
- 50,000 hour rated life
- Change colour temperature & beam angle with simple fingertip control of lens front cover, with TEGO 2 still in the ceiling
- Versatile range of interchangeable bezel covers available. Easily changed with fixture still in the ceiling, by clicking onto magnestised bezel ring
- TEGO 2 removes the need to 'make good' a ceiling, as all changes can be made from the front of the fitting - saving both time and money!
- Aluminium thermal insulation guard included in box



NO TOOLS. NO MESS. REMOVES CEILING 'MAKE GOOD' WORRIES FOR CONTRACTORS



MEGAMAN

MEGAMAN® LIGHTING CATALOGUE | V04



DOWNLIGHT | FULLY FIRE-RATED

TEGO 2 INTEGRATED FULLY FIRE-RATED LED **DOWNLIGHT with Dual Beam Technology (DBT) and** Selectable Dual CCT

7.5W | IP65 | 2800K or 4000K | 650lm | 50,000hrs | Dimmable |







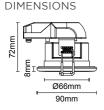
Photometric data website for up to date photometric information.

SELECTABLE DUAL CCT 2800 or 4000K **2 BEAM ANGLES IN ONE FIXTURE** FULLY FIRE-RATED 30/60/90 MINUTE **SIMPLE TOOLLESS WIRING**

New MEGAMAN® TEGO 2 complies to BS476 Part 21 and is designed to withstand fire for up to 30, 60 and 90 minutes. With Megaman's innovative Dual Beam Technology (DBT), TEGO 2 has two beam angles - 60° and 36° - available by simply pressing the lens front cover. Dual CCT 2800K & 4000K can also be activated by a simple twist of the integrated LED lamp lens cover.

Dimmable and IP65 rated with a lumen output of 650lm at 7.5W, the TEGO 2 integrated downlight is ideal for environments with higher moisture, such as bathrooms and kitchens.







Loop through wiring adaptor



See page 76 for MEGAMAN® ESSENTIALS FIRE-RATED LED DOWNLIGHT (TEGO SLIM) economy option.

| Orde Code | | Watts | Dual CCT Colour Temp (K) / CRI | Lumens (Im) | IP Rating (IP) | Colour/ Finish | Dimmable | Hrs Lamp Life (max) | Dimensions (HxD mm) | Hole Cut-Out (mm) | Beam Angle (DBT) |
|--------------|---|-------|--------------------------------------|----------------|----------------------|-------------------|----------|------------------------|------------------------|-------------------------|------------------------|
| 71118 | 3 | 7.5W | 2800 or 4000 / 80 Switchable | 650 | IP65 | Matt White | Y | 50,000 | 72x90 | 68 | 36° or 60° |

Output and lamp life stated are maximum 'up to' figures achieved. Operating temperature -30°C to +40°C





DOWNLIGHT | FIRE-RATED



CALL: 01707 386000 EMAIL: SALES@MEGAMANUK.COM



MEGAMAN[®]

MEGAMAN® LIGHTING CATALOGUE | V04



MEGAMAN®

DOWNLIGHT | FIRE-RATED

TEGO INTEGRATED FULLY FIRE-RATED LED DOWNLIGHT with Selectable Dual CCT

5W | IP65 | 3000K or 4000K | 420lm | 50,000hrs | Dimmable |







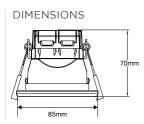
SELECTABLE DUAL CCT 3000 or 4000K FULLY FIRE-RATED 30/60/90 MINUTE SIMPLE TOOLLESS WIRING

PERFORMA TEGO by MEGAMAN®

is a fully integrated fire-rated highly energy efficient LED downlight, featuring our impressive Colour Changing Technology (CCT), which allows for switching to either 3000K warm white or 4000K cool white colour temperature. Triac Dimmerable as standard and IP65 rated on all fixed versions. This flexible Loop in/ Loop out easy to install downlight is supplied fixed as standard; with the 5W version having the ability to be tilt adjustable. There is a range of interchangeable different finish fixed and tilt bezel accessories available.



Photometric data: Please refer to our website for up to date photometric information.





Loop through wiring adaptor



See page 76 for MEGAMAN® ESSENTIALS FIRE-RATED LED DOWNLIGHT (TEGO SLIM) economy option.

| Order Code | Watts | Dual CCT Colour Temp (K) / CRI | Lumens (lm) | IP Rating (IP) | Colour/ Finish | Dimmable | Hrs Lamp Life (max) | Dimensions (HxD mm) | Hole Cut-Out (mm) | Beam Angle (DBT) |
|---------------|---------------------------|--------------------------------------|----------------------------|----------------------|-------------------|----------|------------------------|------------------------|-------------------------|------------------------|
| 519030 | 5₩ *With tilt bezel | 3000 or 4000 / 80 Switchable | 400 (3000K) 420 (4000K) | IP65 IP20* | Matt White | Y | 30,000 | 70x85 | 73 | 36° |

Output and lamp life stated are maximum 'up to' figures achieved. Operating temperature -30°C to +40°C





DOWNLIGHT | RECESSED

MILENA

MEGAMAN[®] PERFORMA MILENA IS A COST EFFECTIVE AND IDEAL QUICK & EASY RETROFIT REPLACEMENT FOR TRADITIONAL PL COMMERCIAL DOWNLIGHT INSTALLATIONS





MILENA DOWNLIGHTS



MEGAMAN



FEATURES & BENEFITS

- Recessed integrated LED downlight
- Downlight unit consists of duallumen output & dual-CCT LED light engine
- Switchable CCT of warm 3000K or cool 4000K light
- Built-in driver
- IP54
- 50.000 hours rated life (L80 B10 at Ta 25°C)
- Flicker free ≤3%
- The modular components design allows toolless assembly in-situ
- Flexibile design enables a faster delivery period for customised requirements, which is an ideal solution for short lead time projects
- Total control and flexibility from Milena modular downlight system is ideal for retrofit in existing conventional installations and their ceiling cut-outs
- Toolless install allows for quick install and maintenance
- Wide and uniform light distribution



MILENA's modular design allows quick and easy install and maintenance

MEGAMAN

MEGAMAN® PERFORMA | DOWNLIGHT FIXTURE



MEGAMAN® LIGHTING CATALOGUE | V04



MEGAMAN®

DOWNLIGHT | RECESSED

MILENA INTEGRATED LED DOWNLIGHT with **Selectable Dual CCT and Dual Lumen Output**

6.5-25W | IP54 | 3000K or 4000K | 600-27000lm | 50.000hrs |







SELECTABLE DUAL CCT 3000 or 4000K SIMPLE TOOLLESS MODULAR ASSEMBLY **DUAL LUMEN OUTPUT UP TO 2700LM**

MEGAMAN[®] MILENA is a compact modular downlight unit consisting of dual-lumen output & dual-CCT LED light engine and is perfect for use directly under thermal insulated ceiling recesses.

The luminaire offers maximum visual comfort by high cut-off angle for better glare control and low flicker to avoid eye fatigue.



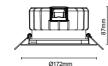
See page 78 for MEGAMAN® ESSENTIALS LED DOWNLIGHT (MILENALITE) economy option.

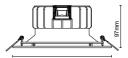
DIMENSIONS

information.



Ø120mm





| Order Code | Watts | Colour Temp (K) /CRI | Lumens (im) | IP Rating (IP) | Colour/ Finish | Hrs Lamp Life (max) | Dimensions (H x Dia mm) | Hole Cut- Out (mm) | Beam Angle |
|---------------|----------|-----------------------------------|--|----------------------|-------------------|------------------------|-------------------------------|-----------------------------|---------------|
| 710709 | 6.5/9W | 3000K or 4000K / 80 Switchable | 600/830 (3000K) 650/900 (4000K) | IP54 | Matt White | 50,000 | 87x130 | 100 | 100° |
| 710689 | 18/23W | 3000K or 4000K / 80 Switchable | 1670/2230 (3000K) 1800/2400 (4000K) | IP54 | Matt White | 50,000 | 87x172 | 150 | 100° |
| 710691 | 19.5/25W | 3000K or 4000K / 80 Switchable | 1860/2500 (3000K) 2000/2700 (4000K) | IP54 | Matt White | 50,000 | 97x225 | 200 | 100° |

Output and lamp life stated are maximum 'up to' figures achieved. Operating temperature -30°C to +40°C





BY ORDER

BY ORDER

ONLY

ONLY

SPECIAL ORDERS | NEW FIXTURES

EKON IP66 OUTDOOR STADIUM INTEGRATED LED FLOODLIGHT

WITTER SP & SUPPORT OF LAST

MEGAMAN® PERFORMA EKON is a high lumen stadium floodlight that delivers exceptional lighting performance up to 17500lm with 140lm/W efficiency. EKON offers symmetric &and asymmetric options for uniform light, which deliver a highly focused light beams with low glare and enhanced photometric control.

5YR

INTEGRATED LED

MEGAMAN[®] PERFORMA TITO is a dedicated LED floodlight that is highly energy effecient; with up to 60% energy saving delivered throughout the 4 different size floodlight range. TITO has a slim and robust corrosion resistant aluminium housing, together with IP66 & IKO8 rating. Making this truly versatile and cost effect replacement for discharge lamp floodlights.

MEGAMAN® PERFORMA | SPECIAL ORDERS







For further details please call MEGAMAN[®] sales on 01707 386000 or your local MEGAMAN[®] BDM

For further details please call MEGAMAN* sales on 01707 386000 or your local MEGAMAN* BDM





BY ORDER

ONLY

SPECIAL ORDERS | NEW FIXTURES



XAVIER INTEGRATED LED TRACK PANEL

MEGAMAN® PERFORMA XAVIER is a complete LED Track system especially designed to deliver a perfect and uniform distribution of light; that is ideal for shop and retail applications.

For further details please call MEGAMAN* sales on 01707 386000 or your local MEGAMAN* BDM



TRACK LIGHTING







High performance and innovative integrated LED track downlights from the MEGAMAN[®] PERFORMA fixture range.





PERFORMA TRACK LIGHTING | LED TRACK LIGHT





and stylish TRACK LIGHT FIXTURES provide ideal replacements for conventional halogen and metal halide applications; whilst offering superior and often a more versatile lighting solutions, as demonstrated in the highly flexible and innovative Dual Beam Technology (DBT) found in our MARCO Midi integrated LED track light. This advanced LED beam shaping technology enables the Megaman MARCO track lights to have two beam angles $(25^{\circ}/45^{\circ})$ to choose from, making it ideal for a host of demanding retail and commercial applications.

MEGAMAN[®]'s highly energy efficient

Find out what you can achieve by specifying Megaman's latest high quality LED lighting technology in or with our integrated and non-integrated track light fixtures and using them to their maximum effect!









MEGAMAN

MEGAMAN® PERFORMA | TRACK LIGHTING



MARCO MINI INTEGRATED LED TRACK LIGHT with Built-in Driver

12W | IP20 | 2800K / 4000K | 950-1000lm | 25,000hrs |







MEGAMAN® PERFORMA MARCO MINI

is an understated classic design and built-in driver Integrated LED Track light incorporates Hybrid Reflector Technology which offers commercial users superb colour rendering and beam control, which is essential for all retail environments.



DIMENSIONS



| Order Code | Watts | Colour Temp (K) | Lumens (lm) | Dimmable | Beam Angle | Hrs Lamp Life (max) | Colour/ Finish | Weight (g) | Dimensions (LxD mm) | Rotation |
|---------------|-------|--------------------|----------------|----------|---------------|------------------------|-------------------|---------------|------------------------|----------|
| 164004 | 12W | 2800K / 80 | 950 | Ν | 36° | 25,000 | White | 170 | 160x50 | 330° |
| 164006 | 12W | 4000K / 80 | 1000 | Ν | 36° | 25,000 | White | 170 | 160x50 | 330° |





MARCO MID

MEGAMAN[®] PERFORMA MARCO MIDI IS AN INNOVATIVE & VERY FLEXIBLE INTEGRATED LED TRACK LIGHT, THAT INCORPORATES **MEGAMAN[®]'S GROUNDBREAKING DUAL BEAM TECHNOLOGY (DBT).**





HOW IT WORKS - The mechanism that makes Dual Beam illumination possible is cleverly engineered into the DBT enabled luminaire. To shape the beam angle of such luminaire, simply apply a push action on the front lens. This unique mechanism enables users to switch beam angles instantly from a narrow beam to a wide beam and

FEATURES & BENEFITS

1

- MEGAMAN®'s groundbreaking Dual Beam Technology (DBT) giving dynamic full control of two beam angles (25°/45°) from a single fixture
- Compact LED track light with a built-in driver
- Replacement for 35W Metal Halide/ CDM-Rm
- Excellent colour rendering index of 97 with MEGAMAN® Ultra Rich Colour option
- Very efficient with up to 91.6lm/W
- 50,000 hour rated life at L70, B50 at Ta25°C
- · Adjustable arm for multi-directional lighting: 330° horizontal rotation and 90° vertical tilting angle
- High colour consistency SDCM≤3
- Optional accessories of spread/ rectangular lens, barn doors and coloured filters are also available for improved glare control
- 2 beam options for a wide range of display applications
- A variety of lighting control accessories are available







112mm 164mm 198mm

Ø65mm

3YR

WARRANTY

TRACK LIGHTING | INTEGRATED LED

MARCO MIDI INTEGRATED DUAL BEAM LED TRACK LIGHT with Built-in Driver

24W | IP20 | 3000K / 4000K | 2100-2200Im | 50,000hrs |



COMPACT LED TRACK LIGHT Ideal Replacement for 75W Halogen Energy Efficient up to 91.6Lm/W

With an understated classic design and built-in driver, the **MEGAMAN® PERFORMA MARCO MIDI** Integrated LED Track light is equipped with MEGAMAN® groundbreaking LED lighting technology - the **Dual Beam Technology (DBT)**, it is dedicated to enhance the flexibility of beam angles in one single luminaire and help to facilitate inventory management.

DBT is an innovative approach for switching the size of the light spot with a finger press on lens. With this technology one can shape the light spot of the lamp / luminaire from a narrow beam angle to a wider beam angle.

| Orde Code | | Watts | Colour Temp (K) | Lumens (Im) | Dimmable | Beam Angle | Hrs Lamp Life (max) | Colour/ Finish | Weight (g) | Dimensions (LxD mm) | Rotation |
|--------------|-----|-------|--------------------|----------------|----------|---------------|------------------------|-------------------|---------------|------------------------|----------|
| 1440 | 004 | 24W | 3000K / 80 | 2100 | Ν | 25°/ 45° | 50,000 | White | 1225 | 198x65 | 330° |
| 1440 | 006 | 24W | 4000K / 80 | 2200 | Ν | 25°/ 45° | 50,000 | White | 1225 | 198×65 | 330° |





MARCO -

MEGAMAN[®] PERFORMA MARCO A HIGH QUALITY AND POWERFUL INTEGRATEDLED TRACK DOWNLIGHT, DESIGNED TO ENHANCE TODAY'S DEMANDING RETAIL & DISPLAY ENVIRONMENTS.

FEATURES & BENEFITS

- Compact LED track light with an understated classic design and concealed driver
- Replacement for 75W halogen/20W CDM-Rm
- Excellent colour rendering index of 97 with MEGAMAN® Ultra Rich Colour option
- Very efflcient with up to 96lm/W
- Adjustable arm for multi-directional lighting: 330° horizontal rotation and 90° vertical tilting angle
- Easy to understand mechanism, no electrician needed
- High colour consistency SDCM≤3
- White aluminium finish

GNITE THE SPENDING POWER

Retail shopping is exciting and fast-paced and a quality lighting scheme can make a big difference in this setting. It can create a welcoming environment increasing the amount of time customers spend in the shop and increasing the chances of a purchase by bringing colours in products to life. MEGAMAN®'s innovative LED Track Downlights, both integrated and non-integrated, are built with design in mind, they are environmentally friendly, stylish and have zero heat emissions.







MARCO INTEGRATED LED TRACK with Built-in Driver

ar W

37-52W | IP20 | 4000K | 2100-5000lm | 50,000hrs |





IP20

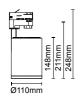
000

CLASS

Photometric data: Please refer to our website for up to date photometric information.



DIMENSIONS



MEGAMAN® PERFORMA MARCO

an understated classic design and built-in driver Integrated LED Track light incorporates Hybrid Reflector Technology which offers commercial users superb colour rendering and beam control, which is essential for all retail environments.

COMPACT LED TRACK LIGHT

IDEAL REPLACEMENT FOR 75W HALOGEN ENERGY EFFICIENT UP TO 91.6LM/W

Applications

- Retail
- Shop lighting
- Hotels
- Receptions
- Restaurants
- Museums
- Galleries

| Order Code | Watts | Colour Temp (K) | Lumens (Im) | Dimmable | Beam Angle | Hrs Lamp Life (max) | Colour/ Finish | Weight (g) | Dimensions (LxD mm) | Rotation |
|---------------|-------|--------------------|----------------|----------|---------------|------------------------|-------------------|---------------|------------------------|----------|
| 164010 | 37W | 4000K / 80 | 2100 | N | 25° | 50,000 | White | 1225 | 248x110 | 330° |
| 164014 | 37W | 4000K / 80 | 2200 | Ν | 45° | 50,000 | White | 1225 | 248x110 | 330° |
| 164022 | 52W | 4000K / 80 | 5000 | Ν | 45° | 50,000 | White | 1225 | 248x110 | 330° |



CCESSORIES

Extensive range o accessories allows for versatility and limitless design options, can add or remove track spots easily as required.



CALL: 01707 386000 EMAIL: SALES@MEGAMANUK.COM



MEGAMAN[®]

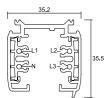


3-CIRCUIT SYSTEM TRACK





DIMENSIONS



| Order Code | Colour | Length (m) |
|---------------|--------|---------------|
| 161001 | White | 1m |
| 161003 | Black | 1m |
| 161004 | White | 2m |
| 161006 | Black | 2m |

TOUGH ALUMINIUM PROFILE EXTENSIVE RANGE OF ACCESSORIES SURFACE MOUNTED OR SUSPENDED

MEGAMAN® PERFORMA 3-CIRCUIT

TRACK SYSTEM is a high quality three circuit display lighting solution with ageless appeal and simple proven functionality and reliability.

FEATURES & BENEFITS

- 3 circuit surface mounted track, 230V 16A
- Tough aluminium profile in 1m and 2m lengths
- Universal track configuration
- Available in black and white
- Accessories including flexible joints, couplers and connectors sold separately
- 3 circuits allow for multiple scene setting options to create varied effects
- Suitable for wide variety of Megaman track spots
 3800W loading potential across
 3 circuits

Applications:

- Retail lighting
- Museums and galleries
- Showrooms
- Exhibitions





MEGAMAN® PERFORMA TEMPUS® new range of high quality maintained and non-maintained self-test emergency lighting solutions.





MEGAMAN®





SLIM BULKHEAD EMERGENCY 3 HOUR **MAINTAINED / NON-MAINTAINED**

4W | IP65 | 6500K | 140lm | 3 hrs | Self-Test |





N^{3h}

MEGAMAN®



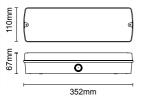


FEATURES & BENEFITS

- 3 hour power time duration
- Included advanced high specification Ni-MH battery
- IP65 dust and weatherproof Corrosion resistant, durable
- polycarbonate housing
- Maintained/Non-maintained operation mode
- Green and red colour status LED indicator
- All direction exit sign stickers included
- · Fast & easy surface mounted installation
- Multi-purpose application
- Self-test button located at the bottom of the fixture

DIMENSIONS

MEGAMAN







All direction exit sign stickers included

SING YOU DE CUNICEI

> See page 84 for MEGAMAN® ESSENTIALS TEMPUS® EMERGENCY SLIM BULKHEAD economy option.

| Order Code | Watts | Colour Temp (K) | Lumens (lm) | Battery | Battery Duration | Working Temp. | Rated Supply | Weight (g) | Dimensions (LxWxH mm) |
|---------------|-------|--------------------|----------------|-----------------------|---------------------|------------------|-------------------------|---------------|--------------------------|
| 711052 | 4W | 6500K | 140 | 3.6V 1000mAh Ni-MH | 3 hours | 0°C - +40°C | 220-240VAC / 50-60Hz | 610 | 352x110x67 |





EXIT METAL LIGHT BOX EMERGENCY 3 HOUR MAINTAINED / NON-MAINTAINED

5W | IP20 | 6500K | 35lm | 3hrs | Self-Test |

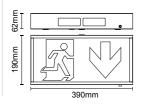


MEGAMAN

Perform



DIMENSIONS



ACCESSORIES

710478 Arrow Left Legend 710479 Arrow Right Legend 710491 Arrow Up Legend ANTI-CORROSION STEEL HOUSING 3 Hour Emergency Power Time

MULTI-PURPOSE APPLICATION

FEATURES & BENEFITS

- 3 hour power time duration
- Included advanced high specification Ni-Cd battery
- Durable steel housing with anticorrosion powder coating
- Maintained / Non-maintained operation mode
- Integral green and red colour status LED indicator
- Supplied with arrow down legend - other options available
- Light in weight, so easy wall
 mounting install
- Easy to add all exit direction legend options available
- Multi-purpose application
- Self-test button located at the bottom of the fixture



See page 85 for MEGAMAN® ESSENTIALS TEMPUS® EMERGENCY EXIT METAL LIGHT BOX economy option.

| Order Code | Watts | Colour Temp (K) | Lumens (lm) | Battery | Battery Duration | Working Temp. | Rated Supply | Weight (g) | Dimensions (LxWxH mm) |
|---------------|-------|--------------------|----------------|-----------------------|---------------------|------------------|-------------------------|---------------|--------------------------|
| 711051 | 5W | 6500K | 35 | 3.6V 1800mAh Ni-Cd | 3 hours | 0°C - +40°C | 220-240VAC / 50-60Hz | 1330 | 390x190x62 |

47

3h

2YR

WARRANTY





EXIT PLASTIC SIGN EMERGENCY 3 HOUR WALL MOUNTED NON-MAINTAINED

3.5W | IP20 | 6500K | 35lm | 3 hrs | Self-Test |





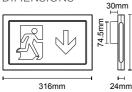
20 3h



96mm

DIMENSIONS

MEGAMAN



ACCESSORIES

710489 Arrow Left/Right PVC Legend 710492 Arrow Up PVC Legend

FEATURES & BENEFITS

ULTRA SLIM PLASTIC EMERGENCY EXIT SIGN FAST & EASY WALL MOUNTED INSTALLATION

Wall mounted emergency exit sign

3 HOUR EMERGENCY POWER TIME

- 3 hour power time duration
- 24 hour charge time
- Included advanced high specification Ni-MH battery
- 850°C glow-wiring test
- Non-maintained operation mode
- Green and red colour status LED indicator
- Polycarbonate construction
- · Light in weight for easy install
- Easy mounting 1-side pictogram options available
- Comply with EN60598-1, EN 60598-2-22, UN 38 3 & IEC 62133
- Self-test button located at the bottom of the fixture



See page 87 for MEGAMAN® ESSENTIALS TEMPUS® EMERGENCY EXIT PLASTIC SIGN economy option.

| Order Code | Watts | Colour Temp (K) | Lumens (lm) | Battery | Battery Duration | Working Temp. | Rated Supply | Weight (g) | Dimensions (LxWxH mm) |
|---------------|-------|--------------------|----------------|-----------------------|---------------------|------------------|-------------------------|---------------|--------------------------|
| 711050 | 3.5W | 6500K | 35 | 3.6V 1000mAh Ni-MH | 3 hours | 0°C - +40°C | 220-240VAC / 50-60Hz | 1330 | 316x54x196 |



MEGAMAN[®]



238mm

MEGAMAN®



TEMPUS® EMERGENCY LIGHTING | SELF-TEST

ULTRA SLIM RECESSED EXIT SIGN EMERGENCY 3 HOUR MAINTAINED

2.6W | 6500K | 35lm | 3 hrs | Self-Test |



| Order Code | Watts | Colour Temp (K) | Lumens (lm) | Battery | Battery Duration | Working Temp. | Rated Supply | Weight (g) | Dimensions (LxWxH mm) |
|---------------|-------|--------------------|----------------|-----------------------|---------------------|------------------|-------------------------|---------------|--------------------------|
| 711049 | 2.6W | 6500K | 35 | 3.6V 1000mAh Ni-MH | 3 hours | 0°C - +40°C | 220-240VAC / 50-60Hz | 610 | 365x100x238 |





HIGH BAY DOWNLIGHT EMERGENCY SURFACE MOUNTED 3 HOUR NON-MAINTAINED

2W | IP54 | 6000K | 200lm | 3 hrs | Self-Test |





N^{3h}

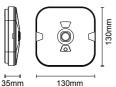


IP54 SELF-TEST HIGH BAY DOWNLIGHT FAST & EASY SURFACE MOUNTED INSTAL **3 HOUR EMERGENCY** POWER TIME

FEATURES & BENEFITS

- · 3 hours emergency duration
- Able to work in high bay areas?
 - Non-maintained operation mode
 - **IP54** Protection
 - Compact in size
 - Advanced LiFePO4 battery
 - Green and red colour status LED indicator
 - Touch self-testing button located at the bottom of fixture
 - · High Bay optics of 30m max height
 - Comply with EN 60598-2-22. UN 38 3 and IES 62133
 - · Overcharge and over-discharge protection, over-temperature protection, short circuit protection

| | _ |
|--|---|



DIMENSIONS

Order Watts Colour Battery Working Rated Dimensions Lumens Battery Beam Temp (K) Code (lm) Duration Temp. Supply Angle (LxWxH mm) 711365 2W 6000K 200 3.2V 1500mAh 0°C - +40°C 220-240VAC / 130x130x35 3 hours 18° LiFePO4 50-60Hz



MEGAMAN[®]



LOW BAY DOWNLIGHT EMERGENCY SURFACE MOUNTED 3 HOUR NON-MAINTAINED

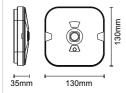
2W | IP54 | 6000K | 200lm | 3 hrs | Self-Test |







DIMENSIONS







2YR

WARRANTY

IP54 SELF-TEST LOW BAY DOWNLIGHT FAST & EASY SURFACE MOUNTED INSTAL 3 HOUR EMERGENCY POWER TIME

FEATURES & BENEFITS

- 3 hours emergency duration
- Able to work in high bay areas?
- Non-maintained operation mode
- IP54 Protection
- Compact in size
- Advanced LiFePO4 battery
- Green and red colour status LED indicator
- Touch self-testing button located at the bottom of fixture
- Low Bay optics of 20m max height
- Comply with EN 60598-2-22, UN 38 3 and IES 62133
- Overcharge and over-discharge protection, over- temperature protection, short circuit protection

| Order Code | Watts | Colour Temp (K) | Lumens (lm) | Battery | Battery Duration | Working Temp. | Rated Supply | Beam Angle | Dimensions (LxWxH mm) |
|---------------|-------|--------------------|----------------|-------------------------|---------------------|------------------|-------------------------|---------------|-----------------------------|
| 711366 | 2W | 6000K | 200 | 3.2V 1500mAh LiFePO4 | 3 hours | 0°C - +40°C | 220-240VAC / 50-60Hz | 45° | 130x130x35 |







OPEN AREA DOWNLIGHT EMERGENCY SURFACE MOUNTED 3 HOUR NON-MAINTAINED

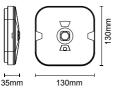
1W | IP54 | 6000K | 130Im | 3 hrs | Self-Test |







DIMENSIONS



IP54 SELF-TEST COMPACT DOWNLIGHT FAST & EASY SURFACE MOUNTED INSTAL **3 HOUR EMERGENCY** POWER TIME

FEATURES & BENEFITS

- 3 hour power time duration
- 16 hour charge time
- Included advanced high specification LiFePO4 battery
- IP54 polycarbonate housing Over-charge and over-
- discharge protection Over-temperature and short circuit protection
- Touch self-testing button located at the bottom of fixture
- 850°C glow-wiring test
- 50,000 hours rated life
- Green and red colour status LED indicator
- SELV Constant current output Comply with EN 60598-2-22,
 - UN 38 3 & IEC 62133



See page 90 for MEGAMAN® ESSENTIALS TEMPUS® EMERGENCY OPEN AREA DOWNLIGHT economy option.

| Order Code | Watts | Colour Temp (K) | Lumens (lm) | Battery | Battery Duration | Working Temp. | Rated Supply | Beam Angle | Dimensions (LxWxH mm) |
|---------------|-------|--------------------|----------------|-------------------------|---------------------|------------------|-------------------------|---------------|-----------------------------|
| 711046 | 1W | 6000K | 130 | 3.2V 1500mAh LiFePO4 | 3 hours | 0°C - +40°C | 220-240VAC / 50-60Hz | 140° | 130x130x35 |



2YR

WARRANTY

MEGAMAN[®]

MEGAMAN



CORRIDOR DOWNLIGHT EMERGENCY SURFACE MOUNTED 3 HOUR NON-MAINTAINED

1W | IP54 | 6000K | 200lm | 3 hrs | Self-Test |

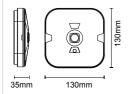


MEGAMAN



| dell | | and the second |
|------|-------|----------------|
| | | |
| | | |
| | (CMD) | 10 |
| | / | |
| | | |
| | | |

DIMENSIONS





See page 91 for MEGAMAN® ESSENTIALS TEMPUS® EMERGENCY CORRIDOR economy option.

| Order Code | Watts | Colour Temp (K) | Lumens (lm) | Battery | Battery Duration | Working Temp. | Rated Supply | Beam Angle | Dimensions (LxWxH mm) |
|---------------|-------|--------------------|----------------|-------------------------|---------------------|------------------|------------------------|---------------|-----------------------------|
| 711047 | 1W | 6000K | 130 | 3.2V 1500mAh LiFePO4 | 3 hours | 0°C - +40°C | 220-240VAC/ 50-60Hz | 140° | 130x130x35 |

• € 3h

IP54 SELF-TEST COMPACT DOWNLIGHT FAST & EASY SURFACE MOUNTED INSTAL **3 HOUR EMERGENCY** POWER TIME

> **FEATURES & BENEFITS** 3 hour power time duration • 16 hour charge time Included advanced high specification LiFePO4 battery IP54 polycarbonate housing Over-charge and overdischarge protection · Over-temperature and short circuit protection Touch self-testing button located at the bottom of fixture 850°C glow-wiring test

 50,000 hours rated life · Green and red colour status LED indicator

 SELV Constant current output Comply with EN 60598-2-22, UN 38 3 & IEC 62133

MEGAMAN[®]



2YR

WARRANTY





MEGAMAN[®]



OPEN AREA DOWNLIGHT EMERGENCY **RECESSED 3 HOUR NON-MAINTAINED**

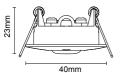
1W | IP20 | 6000K | 120Im | 3 hrs | Self-Test |







DIMENSIONS



ø36mm Hole Cut-out

- Touch self-testing button located at the bottom of fixture
- 850°C glow-wiring test 50.000 hours rated life
- Green and red colour status LED indicator
- SELV Constant current output
- Comply with EN 60598-2-22, UN 38 3 & IEC 62133



See page 88 for MEGAMAN® ESSENTIALS TEMPUS® EMERGENCY OPEN AREA DOWNLIGHT economy option.

| Order Code | Watts | Colour Temp (K) | Lumens (lm) | Battery | Battery Duration | Working Temp. | Rated Supply | Beam Angle | Dimensions (WxDia mm) |
|---------------|-------|--------------------|----------------|-------------------------|---------------------|------------------|------------------------|---------------|--------------------------|
| 711044 | 1W | 6000K | 120 | 3.2V 1500mAh LiFePO4 | 3 hours | 0°C - +40°C | 220-240VAC/ 50-60Hz | 140° | 23x40 |



CORRIDOR DOWNLIGHT EMERGENCY RECESSED 3 HOUR NON-MAINTAINED

1W | IP20 | 6000K | 120lm | 3 hrs | Self-Test |




MEGAMAN

Myofined



- Bah

MEGAMAN[®]



ø36mm Hole Cut-out

40mm



See page 89 for MEGAMAN[®] ESSENTIALS TEMPUS[®] EMERGENCY CORRIDOR economy option.

| Order Code | Watts | Colour Temp (K) | Lumens (lm) | Battery | Battery Duration | Working Temp. | Rated Supply | Beam Angle | Dimensions (WxDia mm) |
|---------------|-------|--------------------|----------------|-------------------------|---------------------|------------------|------------------------|---------------|--------------------------|
| 711045 | 1W | 6000K | 120 | 3.2V 1500mAh LiFePO4 | 3 hours | 0°C - +40°C | 220-240VAC/ 50-60Hz | 140° | 23x40 |





MEGAMAN[®]



EMERGENCY KIT FOR LED PANELS 3 HOUR EMC COMPLIANT

2.5W | 3 hrs | Self-Test |





SELV CON SELV CON 3 HOUR • 3 hour p • 16 hour • 16 hour • 16 hour • 16 hour • 10 ver-ch protecti

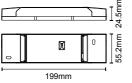


FEATURES & BENEFITS

- 3 hour power time duration
- 16 hour charge time
- Included advanced high specification LiFePO4 battery
- Over-charge and over-discharge protection
- Over-temperature and short circuit protection
- Touch self-testing button and integral status indicator (Flexible for LED module with a forward voltage of 10-90VDC)
- 850°C glow-wiring test
- SELV Constant current output
- Comply with EN 60598-2-22, UN 38 3 & IEC 62133
- Comes with connector for quick and easy plug and play installations

| Order Code | Watts | Battery | Battery Duration | Working Temp. | Rated Supply | Weight | Dimensions (LxWxH mm) |
|---------------|-------|----------------------|---------------------|------------------|------------------|--------|--------------------------|
| 711048 | 2.5W | 6.4V 1500mAh LiFePO4 | 3 hours | 0°C - +40°C | 220VAC / 50-60Hz | 233 | 199x55.2x24.5 |

DIMENSIONS



MEGAMAN





MEGAMAN®



MEGAMAN®

LED FIX

MEGAMAN® ESSENTIALS EMPUS[®] new range of everyday great value for money indoor and outdoor LED fixtures.



MEGAMAN® MEGAMAN® LIGHTING CATALOGUE | V04



MEGAMAN®

MEGAMAN® ESSENTIALS | LED FIXTURES RANGE







essentials megaman

COMMERCIAL | LED PANEL

BERTO **GREAT VALUE FOR** MONEY ESSENTIALS BERTO BACKLIT TPa LED **FEATURES & BENEFITS** PANELS DELIVER A FLICKER High performance Backlit TPa FREE AND LOW GLARE EVEN LED ≤UGR22 panels Comes with non dimming driver LIGHT DISTRIBUTION AND ARE Surface and suspension mounting **IDEAL FOR LIMITED CEILING** kits available separately 110° beam angle ACCESS APPLICATIONS. 50,000 hours rated life Up to 100 lumen per system watt efficacy Perfect for shallow ceiling voids Quick & easy installation Lightweight LED panel with non discolouring TPa rated diffusers Flexible installation methods surface mounted or suspended Suitable for use in exposed T-arid ceilings 5 Year warranty on panel & driver Long maintenance period and low lumen depreciation Can be used as part of a Part L building compliance op through wiring laptor ACCESSORIES u uuu 710933 Surface 710502BACKLIT 710941 710940 130212 130214 DALi Driver 199x55x24.5mm Loop Through Junction Box Suspension Kit Suspension Kit for Panel, 1.0m Mounted Ceiling Emergency Kit for Backlit with 3 Pin panels with



MEGAMAN® ESSENTIALS | COMMERCIAL FIXTURES



* VALUE FOR MONEY * RELIABLE * EVERYDAY * LED FIXTURES



COMMERCIAL | LED PANEL

BERTO BACKLIT TPa LED PANEL

36W-43W | 4000K/6500K | 3600-4600lm | 50,000hrs |





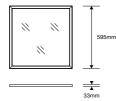


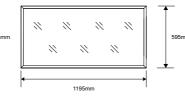


!

Photometric data: Please refer to our website for up to date photometric information.

DIMENSIONS





MEGAMAN[®] ESSENTIALS BERTO BACKLIT TPa LED Panel is a

integrated lighting solution that facilitates easy installation and maintenance. It delivers a high luminous efficacy up to 110lm/W - matching the lighting levels of 3 x 18W T8 and 3 x 24W HE T5 fluorescent modular fittings.



See page 6 for MEGAMAN® **PERFORMA BERTO SIDELIT LED PANEL** high quality and performance option.


| Order Code | Watts | Colour Temp (K) /CRI | Lumens (lm) | Dimmable | Beam Angle | Hrs Lamp Life (max) | Dimensions (LxWxH mm) |
|--|-------|----------------------------|----------------|----------|---------------|------------------------------|--------------------------|
| 710675 UGR22 TPa BACKLIT (SQUARE) X2 PANEL | 36W | 4000K / 80 | 3600 | N | 110° | 50,000 | 595x595x33 |
| 710676 UGR22 TPa BACKLIT (SQUARE) X2 PANEL | 36W | 6500K / 80 | 3600 | Ν | 110° | 50,000 | 595x595x33 |
| 711081 UGR22 TPa BACKLIT (RECTANGULAR) X1 PANEL | 43W | 4000K / 80 | 4600 | Ν | 110° | 50,000 | 595x1195x33 |
| 711082 UGR22 TPa BACKLIT (RECTANGULAR) X1 PANEL | 43W | 6500K / 80 | 4600 | Ν | 110° | 50,000 | 595x1195x33 |

Output and lamp life stated are maximum 'up to' figures achieved. Operating temperature -30°C to +40°C



MEGAMAN[®]

INDUSTRIAL | HIGH BAY





711264

711321

100W Surface Mounting Bracket

711322 150W Surface

711323 200W Surface Mounting Bracket

711320

- **Shopping centres**
- **Retail stores**
- Hospitals
- **General lighting**

MEGAMAN

SALES@MEGAMANUK.COM

ssentials MEGAMAN® DAY + LED FIXTURES

MEGAMAN® LIGHTING CATALOGUE | VO4



* VALUE FOR MONEY * RELIABLE * EVERYDAY * LED FIXTURES



INDUSTRIAL | HIGH BAY

KEO INTEGRATED LED HIGH BAY

100W-200W | IP65 | 4000K | 13500-27000Im | 50,000hrs |





Photometric data: Please refer to our website for up to date photometric information.

DIMENSIONS









consideration

See page **10** for MEGAMAN® **PERFORMA GEO 2 HIGH BAY** high quality and performance option.

MEGAMAN[®] ESSENTIALS INTEGRATED LED HIGH BAY is a new and cost effective high bay solution with

a durable die-cast aluminium housing

plug and play microwave motion sensor option with standby dimming which is configurable by optional remote controller for energy saving and safety

and anti-corrosion coating. Modular

| Order Code | Watts | Colour Temp (K) /CRI | Lumens (lm) | Dimmable | Beam Angle | Power Factor (λ) | Hrs Lamp Life (max) | Weight (g) | Dimensions (HxDia mm) |
|---------------|-------|----------------------------|----------------|----------|---------------|------------------------|---------------------------|---------------|--------------------------|
| 711260 | 100W | 4000K / 80 | 13500 | N | 110° | 0.9 | 50,000 | 1950 | 175x262 |
| 711261 | 150W | 4000K / 80 | 20300 | N | 110° | 0.9 | 50,000 | 2310 | 175x301 |
| 711263 | 200W | 4000K / 80 | 27000 | Ν | 110° | 0.9 | 50,000 | 3440 | 175x350 |

Output and lamp life stated are maximum 'up to' figures achieved. Operating temperature -30°C to +50°C



MEGAMAN®

ssentials MEGAMAN®

INDUSTRIAL | FLOODLIGHT







+ VALUE FOR MONEY + PELIABLE + EVERYDAY



INDUSTRIAL | FLOODLIGHT

VOSS INTEGRATED LED FLOODLIGHT 10W-200W | IP65 | 4000K | 900-18000lm | 50,000hrs |







| Order Code | Watts | Colour Temp (K) /CRI | Lumens (lm) | Dimmable | Beam Angle | Hrs Lamp Life (max) | Weight (g) | Dimensions (L x W x H mm) |
|------------|-------|-------------------------|----------------|----------|---------------|------------------------|---------------|------------------------------|
| 711285 | 10W | 4000K / 80 | 900 | Ν | 110° | 30,000 | 270 | 103x23x104 |
| 711286 | 20W | 4000K / 80 | 1800 | Ν | 110° | 30,000 | 340 | 121x24x119 |
| 711288 | 50W | 4000K / 80 | 4500 | Ν | 110° | 30,000 | 740 | 206x36x195 |
| 711289 | 100W | 4000K / 80 | 9000 | Ν | 110° | 30,000 | 1200 | 274x32x238 |
| 711291 | 200W | 4000K / 80 | 18000 | Ν | 110° | 30,000 | 3100 | 381x40x324 |

Output and lamp life stated are maximum 'up to' figures achieved. Operating temperature -30°C to +40°C





MEGAMAN®

INDUSTRIAL | FLOODLIGHT

VOSS with PIR Sensor

MEGAMAN[®] ESSENTIALS VOSS IS AN ALL ROUND GREAT VALUE FOR MONEY ROBUST RANGE OF **MODERN SLIM LED FLOODLIGHTS** WITH PIR SENSOR FOR ADDED SECURITY AND ENERGY SAVING.

FEATURES & BENEFITS

- Slim and extra light weight
- Pre-flexed with 500mm fly lead
- Textured diffuser
- Available in 3 different sizes
- Die cast housing
- IP54 and IK08 rated
- Adjustable fixing bracket <u>+</u>180°
- Wide area floodlight without glare
- Simple installation
- Suitable for outdoor use
- Flexible tilting and positioning Corrosion free & UV resistant
- housing. Tempered glass.







Applications

- Commercial
- Domestic outdoor
- security lighting
- Signage
- Billboards
- Pillar facades
- Gate areas
- Retail



ssentials MEGAMAN

MEGAMAN® LIGHTING CATALOGUE | V04

MEGAMAN



+ VALUE FOR MONEY * RELIABLE * EVERYDAY

INDUSTRIAL | FLOODLIGHT

VOSS INTEGRATED LED FLOODLIGHT with PIR Sensor 11W-51W | IP54 | 4000K | 900-45000lm | 50,000hrs |





COST EFFECTIVE IP65 LED FLOODLIGHT PIR SENSOR FOR ADDED SECURITY **EFFICIENT** HEAT DISSIPATION

Photometric data

Please refer to our website for up to date photometric information

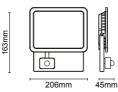
MEGAMAN® ESSENTIALS VOSS is a new range of cost effective integrated LED floodlights with a slim and efficient heat dissipation profile that offers a wide range of high lumen lighting solution. Equipped with a u-shaped bracket, the luminaire can be rotated 180° adjustment for lighting.

DIMENSIONS



154mm





230mm



See page 12 for MEGAMAN® PERFORMA TOTT 2 LED FLOODLIGHT high performance range.

| Order Code | Watts | Colour Temp (K) /CRI | Lumens (lm) | Dimmable | Beam Angle | Hrs Lamp Life (max) | Weight (g) | Dimensions (L x W x H mm) |
|------------|-------|-------------------------|----------------|----------|---------------|------------------------|---------------|------------------------------|
| 711292 | 11W | 4000K / 80 | 900 | Ν | 110° | 30,000 | 400 | 104x45x154 |
| 711293 | 21W | 4000K / 80 | 1800 | Ν | 110° | 30,000 | 470 | 121x45x163 |
| 711295 | 51W | 4000K / 80 | 4500 | Ν | 110° | 30,000 | 830 | 206x45x230 |

Output and lamp life stated are maximum 'up to' figures achieved. Operating temperature -30°C to +40°C

MEGAMAN



MEGAMAN®

BULKHEAD | INDOOR

KATIA

MEGAMAN[®] ESSENTIALS KATIA IS A REALLY STYLISH SLIM AND **HIGHLY EFFICIENT LED** BULKHEAD THAT PROVIDES IS THE IDEAL REPLACEMENT FOR **TRADITIONAL CEILING** LIGHTING SOLUTIONS.

FEATURES & BENEFITS

- Round and slim profile
- 4 sizes and wattages to choose from
- Direct alternatives to traditional wall and ceiling lamp
- . Easy installation
- IP40 protection

Easy Installation

ssentials

Operation temperature -20°C to 40°C







MEGAMAN





MEGAMAN® LIGHTING CATALOGUE | V04

68



+ VALUE FOR MONEY + RELIABLE + EVERYDAY + LED FIXTURES

MEGAMAN[®]

BULKHEAD | INDOOR

KATIA INTEGRATED LED INDOOR BULKHEAD

12W-36W | IP40 | 4000K | 1200-3600lm | 25,000hrs |









Photometric data Please refer to our website for up to date photometric information.

NEW MEGAMAN® ESSENTIALS KATIA

is a new range of cost effective range of stylish and ultra slim integrated LED indoor bulkheads. ESSENTIALS KATIA is designed to provide an even light from either wall or ceiling to illuminate the whole room with comfort.

DIMENSIONS









43mm



See page 14 for MEGAMAN® PERFORMA RENZO LED BULKHEAD high performance range.

MORE CHOICE

48mm

| Order Code | Watts | Colour Temp (K) /CRI | Lumens (Im) | Dimmable | Beam Angle | Hrs Lamp Life (max) | Weight (g) | Dimensions (Dia x H mm) |
|------------|-------|-------------------------|----------------|----------|---------------|------------------------|---------------|----------------------------|
| 711329 | 12W | 4000K / 80 | 1200 | Ν | 120° | 25,000 | 250 | 220x40 |
| 711330 | 18W | 4000K / 80 | 1800 | Ν | 120° | 25,000 | 370 | 290x42 |
| 711331 | 24W | 4000K / 80 | 2400 | Ν | 120° | 25,000 | 530 | 350x43 |
| 711332 | 36W | 4000K / 80 | 3600 | Ν | 120° | 25,000 | 760 | 450x48 |

Output and lamp life stated are maximum 'up to' figures achieved. Operating temperature -20°C to +50°C

MEGAMAN® ESSENTIALS | BULKHEAD FIXTURES



MEGAMAN®

BULKHEAD | OUTDOOR



MEGAMAN® LIGHTING CATALOGUE | V04

MEGAMAN

MEGAMAN® ESSENTIALS | INDUSTRIAL FIXTURES



VALUE FOR MONEY
 RELIABLE + EVERYDAY
 LED FIXTURES

BULKHEAD | OUTDOOR

RONDA INTEGRATED LED OUTDOOR BULKHEAD

12W-24W | IP65 | 4000K | 1100-2200lm | 30,000hrs |









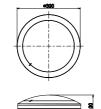
Photometric data: Please refer to our website for up to date photometric information.

NEW MEGAMAN® ESSENTIALS RONDA

is a new round shaped LED bulkhead perfect for outdoor lighting. It is constructed of a corrosion free plastic housing and UV resistant opal diffuser; together with IP65 and IK08 rating, makes RONDA the ideal everyday and reliable economical lighting solution for tough outdoor conditions.

DIMENSIONS







See page 16 for MEGAMAN® PERFORMA FONDA LED BULKHEAD high performance range.

| Order Code | Watts | Colour Temp (K) /CRI | Lumens (Im) | Dimmable | Beam Angle | Hrs Lamp Life (max) | Weight (g) | Dimensions (Dia x H mm) |
|------------|-------|-------------------------|----------------|----------|---------------|------------------------|---------------|----------------------------|
| 711411 | 12W | 4000K / 80 | 1100 | Ν | 120° | 30,000 | 600 | 250x100 |
| 711412 | 18W | 4000K / 80 | 1650 | Ν | 120° | 30,000 | 800 | 300×100 |
| 711413 | 24W | 4000K / 80 | 2200 | Ν | 120° | 30,000 | 850 | 300×100 |

Output and lamp life stated are maximum 'up to' figures achieved. Operating temperature -30°C to +40°C



+ VALUE FOR MONEY + RELIABLE + EVERYDAY + LED FIXTURES

MEGAMAN®

BATTEN | INDOOR







VALUE FOR MONEY
 RELIABLE + EVERYDAY
 LED FIXTURES



BATTEN | INDOOR

11

đ

licker H

<3%

GARRON INTEGRATED LED INDOOR BATTEN 10W-65W | IP20 | 4000K | 1200-7800lm | 30,000hrs |



COST EFFECTIVE & FLEXIBLE RANGE QUICK & TOOLLESS INSTALLATION BESA BOX COMPATIBLE

NEW MEGAMAN® ESSENTIALS

GARRON is an economy range of energy saving integrated LED battens. Easy toolless installation and a flexible range of sizes and wattages, makes GARRON a great value for money, everyday good quality lighting replacement for conventional indoor battens.

1

IP20

444

20

Photometric data: Please refer to our website for up to date photometric information.

DIMENSIONS

620 / 1200 / 1500 / 1800mm 65mm



Loop through wiring adaptor



See page 20 for MEGAMAN® PERFORMA FARRON LED BATTEN high performance range.

| Order Code | | Watts | Colour Temp (K) /CRI | Lumens (Im) | Dimmable | Beam Angle | Hrs Lamp Life (max) | Weight (g) | Dimensions (LxWxH mm) |
|------------|-----|-------|-------------------------|-------------|----------|---------------|---------------------------|---------------|--------------------------|
| 711338 | 2ft | 10W | 4000K / 80 | 1200 | Ν | 110° | 30,000 | 750 | 620x64x65 |
| 711334 | 2ft | 17W | 4000K / 80 | 2040 | N | 110° | 30,000 | 750 | 620x64x65 |
| 711339 | 4ft | 20W | 4000K / 80 | 2400 | Ν | 110° | 30,000 | 1350 | 1200x64x65 |
| 711335 | 4ft | 40W | 4000K / 80 | 4800 | Ν | 110° | 30,000 | 1350 | 1200x64x65 |
| 711340 | 5ft | 30W | 4000K / 80 | 3600 | Ν | 110° | 30,000 | 1650 | 1500x64x65 |
| 711336 | 5ft | 60W | 4000K / 80 | 7200 | Ν | 110° | 30,000 | 1650 | 1500x64x65 |
| 711341 | 6ft | 40W | 4000K / 80 | 4800 | Ν | 110° | 30,000 | 1950 | 1800x64x65 |
| 711337 | 6ft | 65W | 4000K / 80 | 7800 | N | 110° | 30,000 | ?1950 | 1800x64x65 |

Output and lamp life stated are maximum 'up to' figures achieved. Operating temperature -30°C to +40°C

MEGAMAN

essentials

+ VALUE FOR MONEY + RELIABLE + EVERYDAY

MEGAMAN®

BATTEN | WEATHERPROOF IP65



MEGAMAN® ESSENTIALS ROCCA IS A NEW ROBUST IP65 WEATHERPROOF LED BATTEN THAT COMES IN SINGLE AND TWIN OUTPUT VERSIONS. ROCCA IS THE IDEAL, ENERGY SAVING AND **GREAT VALUE FOR MONEY REPLACEMENT FOR TRADITIONAL** FLUORESCENT BATTENS.

- Applications
- Car parks
- Warehouses
- Stairwells
- Corridors



SALES@MEGAMANUK.COM

essentials megaman

MEGAMAN



VALUE FOR MONEY * RELIABLE * EVERYDAY

MEGAMAN[®]

3YR

WARRANTY

BATTEN | WEATHERPROOF IP65

ROCCA WEATHERPROOF IP65 INTEGRATED LED **BATTEN SINGLE & TWIN OUTPUT**

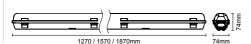
20W-35W | IP65 | 4000K | 2500-4200lm | 40,000hrs | Flicker Free





Photometric data Please refer to ou vebsite for up to date photometric information.

DIMENSIONS



NEW MEGAMAN® ESSENTIALS

ROCCA is the ideal LED replacement for traditional fluorescent waterproof battens. Providing a reliable and good quality standard of light; with substantial energy and maintenance savings. Available in both single and twin output versions, new ROCCA is an essential everyday economy lighting solution.



See page 22 for MEGAMAN® PERFORMA DINO 2 LED BATTEN high performance range.

| Order Code | Watts | Colour Temp (K) /CRI | Lumens (Im) | Dimmable | Beam Angle | Hrs Lamp Life (max) | Weight (g) | Dimensions (LxWxH mm) |
|----------------------|-------|-------------------------|-------------|----------|---------------|---------------------------|---------------|--------------------------|
| 711345 SINGLE OUTPUT | 20W | 4000K / 80 | 2500 | Ν | 110° | 40,000 | 1200 | 1270x74x74 |
| 711346 SINGLE OUTPUT | 28W | 4000K / 80 | 3600 | N | 110° | 40,000 | 1800 | 1570x74x74 |
| 711347 SINGLE OUTPUT | 34W | 4000K / 80 | 4200 | N | 110° | 40,000 | 3000 | 1870x74x74 |
| 711342 TWIN OUTPUT | 40W | 4000K / 80 | 4800 | N | 110° | 40,000 | 1300 | 1270x116x74 |
| 711343 TWIN OUTPUT | 56W | 4000K / 80 | 6000 | Ν | 110° | 40,000 | 2050 | 1570x116x74 |
| 711344 TWIN OUTPUT | 70W | 4000K / 80 | 8400 | N | 110° | 40,000 | 3100 | 1870x116x74 |

Output and lamp life stated are maximum 'up to' figures achieved. Operating temperature -30°C to +45°C

essentials

VALUE FOR MONEY
 RELIABLE + EVERYDAY
 LED FIXTURES

MEGAMAN®

DOWNLIGHT | FIRE-RATED



Slim and compact design, ideal for shallow ceiling depth installations

FEATURES & BENEFITS

- Available as 2800K/430 lumen and 4000K/450 lumen versions
- Toolless wiring block and push-in terminal ensure easy install
- Flexible Loop in/Loop out feature enables forquick connection
- Triac Dimmable as standard
- Available in either White or Brushed Nickel finishes
- IP65 rated. Ideal for high moisture areas e.g. bathrooms
- 3 Year warranty
- Fully fire-rated for 30/60/90 minute ceilings
- Slim and compact design ideal for shallow ceiling recesses
- · Competitively priced
- High quality, high performance
 LED downligh
- Great value 10 Pack

ESSENTIALS TEGO SLIM IS MEGAMAN®'S FLEXIBLE FIRE-RATED, ECONOMY LED DOWNLIGHT THAT FEATURES FLEXIBLE LOOP IN/LOOP OUT TERMINALS AND TOOLLESS WIRING FOR QUICK INSTALLATION.



WHITE

Flexible cord between luminaire and terminal block that facilitates easy installation







CLASS

VALUE FOR MONEY
 RELIABLE + EVERYDAY
 I ED EIXTURES

MEGAMAN®

DOWNLIGHT | FIRE-RATED

TEGO SLIM INTEGRATED FIRE-RATED LED DOWNLIGHT

5.5W | IP65 | 2800-4000K | 430-450lm | 25,000hrs |





IP65



COMPACT & SLIM IP65 LED DOWNLIGHT FIRE-RATED 30/60/90 MINUTE TRIAC DIMMING AS STANDRAD

MEGAMAN®'s new ESSENTIALS TEGO

SLIM is a compact and slim design LED downlight that's ideal for shallow ceiling recesses. Flexible Loop in/loop out feature and toolless wiring enables quick connection and installation.

TEGO Slim is IP65 rated, making it ideal for use in high moisture areas such as bathrooms & kitchens. Available with either White or Brush Nickel bezel finishes.



Photometric data: Please refer to our website for up to date photometric information.

DIMENSIONS






Loop through wiring adaptor



See page 28 for MEGAMAN® PERFORMA TEGO 2 FULLY FIRE-RATED LED DOWNLIGHT high performance range.

| Order Code | Watts | Colour Temp (K) /CRI | Lumens (Im) | Dimmable | Beam Angle | Hrs Lamp Life (max) | Hole Cut-Out (mm) | Dimensions (Dia x H mm) |
|-------------------------------|-------|-------------------------|----------------|----------|---------------|---------------------------|-------------------------|----------------------------|
| 711126 10 PACK MATT WHITE | 5.5W | 2800K / 80 | 430 | Y | 90° | 25,000 | 70 | 83x51 |
| 711128 10 PACK BRUSHED NICKEL | 5.5W | 2800K / 80 | 430 | Y | 90° | 25,000 | 70 | 83x51 |
| 711140 10 PACK MATT WHITE | 5.5W | 4000K / 80 | 450 | Y | 90° | 25,000 | 70 | 83x51 |
| 711142 10 PACK BRUSHED NICKEL | 5.5W | 4000K / 80 | 450 | Y | 90° | 25,000 | 70 | 83x51 |

Output and lamp life stated are maximum 'up to' figures achieved. Operating temperature -30°C to +45°C




VALUE FOR MONEY
RELIABLE + EVERYDAY
LED FIXTURES

MEGAMAN[®]

DOWNLIGHT | INDOOR





FEATURES & BENEFITS

- Recessed integrated LED downlight
- Available in 3000K, 4000K and 6500K colour temperatures
- Built-in driver
- IP20 and IK03
- 25,000 hours rated life (L70 B50 at Ta 25°C)
- Low in height and suitable for limited ceiling depths
- No external driver required which facilitates easy installation and maintenance
- Milenalite is ideal for retrofit in existing conventional installations and their ceiling cut-outs
- Wide and uniform light distribution

ESSENTIALS MILENALITE IS MEGAMAN[®]'S FLEXIBLE NEW COMPACT AND SLIM ECONOMY RECESSED DOWNLIGHT. IDEAL RETROFIT REPLACEMENT FOR CONVENTIONAL DOWNLIGHTS & THEIR EXISTING CUT-OUTS.

Applications:

- General purpose applications
- Retail
- Hotels
- Offices
- Restaurants

essentials MEGAMAN®

MEGAMAN

MEGAMAN® ESSENTIALS | DOWNLIGHT FIXTURES



VALUE FOR MONEY
 RELIABLE + EVERYDAY
 LED FIXTURES

MEGAMAN®

DOWNLIGHT | INDOOR

MILENALITE INTEGRATED LED DOWNLIGHT

15W-24W | IP20 | 3000-6500K | 1300-1950lm | 30,000hrs |





NO EXTERNAL DRIVER NEEDED

IDEAL RETROFIT FOR CONVENTIONAL DOWNLIGHTS

SLIM DESIGN FOR LIMITED CEILING DEPTHS

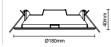


Photometric data: Please refer to our website for up to date photometric information.

MEGAMAN® ESSENTIALS MILENALITE

is a cost effective replacement for traditional PL commercial downlights with high luminous efficacy and energy saving benefits. MEGAMAN® MILENALITE is a compact and slim integrated LED downlight perfect for use in limited ceiling depths and in existing ceiling cut-outs of conventional recessed downlight installations.

DIMENSIONS







See page **31** for MEGAMAN® **PERFORMA MILENA DOWNLIGHT** high performance range.

| Order Code | Watts | Colour Temp (K) /CRI | Lumens (Im) | IP Rating (IP) | Colour/ Finish | Dimmable | Hrs Lamp Life (max) | Dimensions (HxDia mm) | Hole Cut-Out (mm) | Beam Angle |
|---------------|-------|-------------------------|----------------|----------------------|-------------------|----------|------------------------|--------------------------|-------------------------|---------------|
| 710871 | 15W | 3000K / 80 | 1300 | IP20 | White | N | 25,000 | 30x175 | 150 | 120° |
| 710872 | 15W | 4000K / 80 | 1300 | IP20 | White | Ν | 25,000 | 30x175 | 150 | 120° |
| 710873 | 15W | 6500K / 80 | 1300 | IP20 | White | N | 25,000 | 30x175 | 150 | 120° |
| 710874 | 24W | 3000K / 80 | 1950 | IP20 | White | Ν | 25,000 | 30x225 | 200 | 120° |
| 710875 | 24W | 4000K / 80 | 1950 | IP20 | White | N | 25,000 | 30x225 | 200 | 120° |
| 710876 | 24W | 6500K / 80 | 1950 | IP20 | White | Ν | 25,000 | 30x225 | 200 | 120° |

Output and lamp life stated are maximum 'up to' figures achieved. Operating temperature -30°C to +40°C


MEGAMAN® ESSENTIALS | DOWNLIGHT FIXTURES

MEGAMAN



MEGAMAN®

COMMERCIAL | LED PANEL



NEW ESSENTIALS KANA IS A RELIABLE AND COST EFFECTIVE COMPACT ECONOMY RECESSED **DOWNLIGHT. IDEAL RETROFIT REPLACEMENT FOR CONVENTIONAL DOWNLIGHTS AND THEIR EXISTING CUT-OUTS. SAVING TIME & MONEY.**

Applications:

- Retail
- Hotels
- Offices
- Restaurants
- Bathroom







essentials

VALUE FOR MONEY
 RELIABLE + EVERYDAY
 LED FIXTURES

MEGAMAN®

COMMERCIAL | LED PANEL

KANA INTEGRATED LED DOWNLIGHT

7W-25W | IP40 | 3000-4000K | 560-2000lm | 30,000hrs | Flicker Free



Output and lamp life stated are maximum 'up to' figures achieved. Operating temperature -30°C to +40°C

2000

IP40

White

Ν

4000K/80

711421

25W

30.000

35x225

165

120°



MEGAMAN®

TEMPUS® ERGENC TING

IND & CHOICE

MEGAMAN[®] ESSENTIALS TEMPUS® new range of everyday great value for money maintained and non-maintained emergency lighting solutions.



+ VALUE FOR MONEY + RELIABLE + EVERYDAY

TEMPUS[®] EMERGENCY LIGHTING















CORRIDOR RECESSED DOWNLIGHT



MEGAMAN®







+ VALUE FOR MONEY + RELIABLE + EVERYDAY + LED FIXTURES

TEMPUS® EMERGENCY LIGHTING



MEGAMAN®

SLIM BULKHEAD EMERGENCY 3 HOUR MAINTAINED / NON-MAINTAINED

4W | IP65 | 6500K | 140lm | 3 hrs |





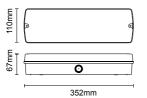
IP65 EMERGENCY BULKHEAD FAST & EASY SURFACE MOUNTED INSTAL 3 HOUR EMERGENCY POWER TIME



FEATURES & BENEFITS

- 3 hour power time duration
- Included advanced high specification Ni-MH battery
- IP65 dust and weatherproof
- Corrosion resistant, durable polycarbonate housing
- Maintained/Non-maintained operation mode
- Green colour status LED indicator
- All direction exit sign stickers included
- Fast & easy surface mounted installation
- Multi-purpose application

DIMENSIONS







All direction exit sign stickers included



See page **46** for MEGAMAN® **PERFORMA TEMPUS® SELF-TEST EMERGENCY SLIM BULKHEAD** performance option.

| Order Code | Watts | Colour Temp (K) | Lumens (lm) | Battery | Battery Duration | Working Temp. | Rated Supply | Weight (g) | Dimensions (LxWxH mm) |
|---------------|-------|--------------------|----------------|-----------------------|---------------------|------------------|-------------------------|---------------|--------------------------|
| 710474 | 4W | 6500K | 140 | 3.6V 1000mAh Ni-MH | 3 hours | 0°C - +40°C | 220-240VAC / 50-60Hz | 610 | 352x110x67 |



TEMPUS® EMERGENCY LIGHTING





MEGAMAN®

EXIT METAL LIGHT BOX EMERGENCY 3 HOUR MAINTAINED / NON-MAINTAINED

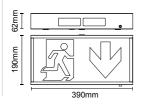
5W | IP20 | 6500K | 35lm | 3hrs |







DIMENSIONS



ACCESSORIES

710478 Arrow Left Legend 710479 Arrow Right Legend 710491 Arrow Up Legend



See page 47 for MEGAMAN® PERFORMA TEMPUS® SELF-TEST METAL EXIT LIGHT BOX high performance option.

| Order Code | Watts | Colour Temp (K) | Lumens (lm) | Battery | Battery Duration | Working Temp. | Rated Supply | Weight (g) | Dimensions (LxWxH mm) |
|---------------|-------|--------------------|----------------|-----------------------|---------------------|------------------|------------------------|---------------|--------------------------|
| 710476 | 5W | 6500K | 35 | 3.6V 1800mAh Ni-Cd | 3 hours | 0°C - +40°C | 220-240VAC/ 50-60Hz | 1330 | 390x190x62 |

MULTI-PURPOSE APPLICATION **ANTI-CORROSION STEEL HOUSING 3 HOUR EMERGENCY** POWER TIME

FEATURES & BENEFITS

- 3 hour power time duration
- Included advanced high specification Ni-Cd battery
- Durable steel housing with anticorrosion powder coating
- Maintained / Non-maintained operation mode
- Integral green colour status LED indicator
- Supplied with arrow down legend - other options available
- Light weight for easy wall installation
- · Easy to swap/replace directional legend
- Multi-purpose application





+ VALUE FOR MONEY + RELIABLE + EVERYDAY + LED FIXTURES

TEMPUS® EMERGENCY LIGHTING





SUSPENDED EMERGENCY EXIT SIGN CEILING OR CORD MOUNTED 3 HOUR NON-MAINTAINED

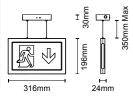
3.5W | IP20 | 6500K | 35lm | 3 hrs |







DIMENSIONS



ACCESSORIES

710489 Arrow Left/Right Legend 710492 Arrow Up Legend ULTRA SLIM EMERGENCY EXIT SIGN Flexible Ceiling or Cord Mounted 3 Hour Emergency Power Time

FEATURES & BENEFITS

- Ceiling and cord suspended emergency exit sign
- 3 hour power time duration
- 24 hour charge time
- Included advanced high specification Ni-MH battery
- 850°C glow-wiring test
- Non-maintained operation mode
- Green colour status LED indicator
- Polycarbonate construction
- Light in weight for easy install
- Flexible ceiling & cord suspended mounted in one fitting
- Max. 350mm length suspension cord
- Easy mounting 2-side pictograms options available



See page 49 for MEGAMAN[®] SELF-TEST PERFORMA TEMPUS[®] RECESSED SLIM EMERGENCY EXIT SIGN option.

| Order Code | Watts | Colour Temp (K) | Lumens (Im) | Battery | Battery Duration | Working Temp. | Rated Supply | Weight (g) | Dimensions (LxWxH mm) |
|---------------|-------|--------------------|----------------|-----------------------|---------------------|------------------|-------------------------|---------------|-----------------------------|
| 710487 | 3.5W | 6500K | 35 | 3.6V 1000mAh Ni-Mh | 3 hours | 0°C - +40°C | 220-240VAC / 50-60Hz | 1330 | 316x24x235 -576 |





TEMPUS® EMERGENCY LIGHTING



3.5W | IP20 | 6500K | 35lm | 3 hrs |





MEGAMAN®



96mm

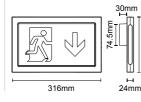
ULTRA SLIM EMERGENCY EXIT SIGN NEAT POLYCARBONATE PICTURE FRAME STYLE

3 HOUR EMERGENCY POWER TIME

FEATURES & BENEFITS

- Wall mounted emergency exit sian
- 3 hour power time duration
- 24 hour charge time
- Included advanced high specification Ni-MH battery
- 850°C glow-wiring test
- Non-maintained operation mode
- Green colour status LED indicator
- Polycarbonate construction
- · Light in weight for easy install
- Easy mounting 1-side pictogram options available

DIMENSIONS



ACCESSORIES

710489 Arrow Left/Right Legend 710492 Arrow Up Legend



See page 48 for MEGAMAN® PERFORMA TEMPUS® EMERGENCY EMERGENCY EXIT high performance option.

| Order Code | Watts | Colour Temp (K) | Lumens (lm) | Battery | Battery Duration | Working Temp. | Rated Supply | Weight (g) | Dimensions (LxWxH mm) |
|---------------|-------|--------------------|----------------|-----------------------|---------------------|------------------|-------------------------|---------------|-----------------------------|
| 710488 | 3.5W | 6500K | 35 | 3.6V 1000mAh Ni-Mh | 3 hours | 0°C - +40°C | 220-240VAC / 50-60Hz | 1330 | 316x24x196 |





+ VALUE FOR MONEY * RELIABLE * EVERYDAY

TEMPUS® EMERGENCY LIGHTING



MEGAMAN®

OPEN AREA DOWNLIGHT EMERGENCY **RECESSED 3 HOUR NON-MAINTAINED**

1W | IP20 | 6000K | 120lm | 3 hrs |





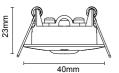


IP20 SELF-TEST ULTRA-LOW PROFILE DOWNLIGHT FAST & EASY RECESSED INSTALLATION **3 HOUR EMERGENCY** POWER TIME

FEATURES & BENEFITS

- 3 hour power time duration
- 16 hour charge time
- Included advanced high specification LiFePO4 battery
- IP20 polycarbonate housing Over-charge and overdischarge protection
- Over-temperature and short circuit protection
- Touch testing button
- 850°C glow-wiring test
- 50.000 hours rated lifeGreen colour status LED indicator
- SELV Constant current output Comply with EN 60598-2-22, UN 38 3 & IEC 62133

DIMENSIONS



ø36mm Hole Cut-out



See page 54 for MEGAMAN® PERFORMA TEMPUS® SELF-TEST RECESSED OPEN AREA DOWNLIGHT option.

| Order Code | Watts | Colour Temp (K) | Lumens (lm) | Battery | Battery Duration | Working Temp. | Rated Supply | Beam Angle | Dimensions (WxDia mm) |
|---------------|-------|--------------------|----------------|-------------------------|---------------------|------------------|------------------------|---------------|--------------------------|
| 710480 | 1W | 6000K | 120 | 3.2V 1500mAh LiFePO4 | 3 hours | 0°C - +40°C | 220-240VAC/ 50-60Hz | 140° | 23x40 |





+ VALUE FOR MONEY + RELIABLE + EVERYDAY + LED FIXTURES

TEMPUS® EMERGENCY LIGHTING



MEGAMAN®

CORRIDOR DOWNLIGHT EMERGENCY RECESSED 3 HOUR NON-MAINTAINED

1W | IP20 | 6000K | 120lm | 3 hrs |







IP20 SELF-TEST ULTRA-LOW PROFILE DOWNLIGHT FAST & EASY RECESSED INSTALLATION 3 HOUR EMERGENCY POWER TIME

FEATURES & BENEFITS

- 3 hour power time duration
- 16 hour charge time
- Included advanced high specification LiFePO4 battery
- IP20 polycarbonate housingOver-charge and over-discharge
- protection
- Over-temperature and short circuit protection
- Touch testing button
- 850°C glow-wiring test
- 50,000 hours rated life
- Green colour status LED indicator
- SELV Constant current output
 Comply with EN 60598-2-22, UN 38 3 & IEC 62133

DIMENSIONS



ø36mm Hole Cut-out



See page 55 for MEGAMAN® PERFORMA TEMPUS® SELT-TEST EMERGENCY CORRRIDOR DOWNLIGHT option.

| Order Code | Watts | Colour Temp (K) | Lumens (Im) | Battery | Battery Duration | Working Temp. | Rated Supply | Beam Angle | Dimensions (WxDia mm) |
|---------------|-------|--------------------|----------------|-------------------------|---------------------|------------------|------------------------|---------------|--------------------------|
| 710481 | 1W | 6000K | 120 | 3.2V 1500mAh LiFePO4 | 3 hours | 0°C - +40°C | 220-240VAC/ 50-60Hz | 140° | 23x40 |



TEMPUS® EMERGENCY LIGHTING

MEGAMAN®



OPEN AREA DOWNLIGHT EMERGENCY SURFACE MOUNTED 3 HOUR NON-MAINTAINED

1W | IP54 | 6000K | 130lm | 3 hrs |





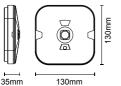


IP54 SELF-TEST COMPACT DOWNLIGHT FAST & EASY SURFACE MOUNTED INSTAL 3 HOUR EMERGENCY POWER TIME

FEATURES & BENEFITS

- 3 hour power time duration
- 16 hour charge time
- Included advanced high specification LiFePO4 battery
- IP54 polycarbonate housingOver-charge and over-
- discharge protectionOver-temperature and short
- Over-temperature and short circuit protection
- Touch testing button
- 850°C glow-wiring test50,000 hours rated life
- Green colour status LED indicator
- Multi-purpose application
- · Comply with EN 60598-2-22,

DIMENSIONS





See page 52 for MEGAMAN® PERFORMA TEMPUS® SELF-TEST EMERGENCY OPEN AREA DOWNLIGHT option.

| Order Code | Watts | Colour Temp (K) | Lumens (Im) | Battery | Battery Duration | Working Temp. | Rated Supply | Beam Angle | Dimensions (LxWxH mm) |
|---------------|-------|--------------------|----------------|-------------------------|---------------------|------------------|-------------------------|---------------|-----------------------------|
| 710482 | 1W | 6000K | 135 | 3.2V 1500mAh LiFePO4 | 3 hours | 0°C - +40°C | 220-240VAC / 50-60Hz | 140° | 130x130x35 |



* VALUE FOR MONEY * RELIABLE * EVERYDAY * LED FIXTURES

TEMPUS® EMERGENCY LIGHTING



MEGAMAN®

CORRIDOR DOWNLIGHT EMERGENCY SURFACE MOUNTED 3 HOUR NON-MAINTAINED

1W | IP54 | 6000K | 200lm | 3 hrs |







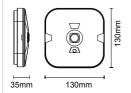
IP54 SELF-TEST COMPACT DOWNLIGHT FAST & EASY SURFACE MOUNTED INSTAL

3 HOUR EMERGENCY POWER TIME

FEATURES & BENEFITS

- 3 hour power time duration
- 16 hour charge time
- Included advanced high specification LiFePO4 battery
- IP54 polycarbonate housing
 Over-charge and overdischarge protection
- Over-temperature and short circuit protection
- Touch testing button
- 850°C glow-wiring test
- 50,000 hours rated life
- Green colour status LED indicator
- Multi-purpose application
- Comply with EN 60598-2-22,

DIMENSIONS





See page 53 for MEGAMAN® PERFORMA TEMPUS® SELF-TEST EMERGENCY CORRIDOR DOWNLIGHT option.

| Order Code | Watts | Colour Temp (K) | Lumens (lm) | Battery | Battery Duration | Working Temp. | Rated Supply | Beam Angle | Dimensions (LxWxH mm) |
|---------------|-------|--------------------|----------------|-------------------------|---------------------|------------------|------------------------|---------------|-----------------------------|
| 710483 | 1W | 6000K | 135 | 3.2V 1500mAh LiFePO4 | 3 hours | 0°C - +40°C | 220-240VAC/ 50-60Hz | 140° | 130x130x35 |



essentials

VALUE FOR MONEY
 RELIABLE + EVERYDAY
 LED FIXTURES

TEMPUS® EMERGENCY LIGHTING

TWIN SPOT IP65 EMERGENCY 3 HOUR NON-MAINTAINED

2.3W | IP65 | 6500K | 400lm | 3 hrs |





MEGAMAN[®]



DURABLE IP65 EMERGENCY TWIN SPOT

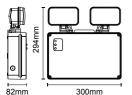
CORROSION RESISTANT POLYCARBONATE DIFFUSER

3 HOUR EMERGENCY POWER TIME

FEATURES & BENEFITS

- 3 hour power time duration
- 24 hour charge time
- Included advanced high specification Ni-cd battery
- IP65 ratedPolycarbonate diffuser, corrosion resistant
- Rotate and tilt lighting direction
- 850°C glow-wiring test
- Non-maintained operation mode
- Green colour status LED indicator
- Light in weight for easy install

DIMENSIONS



Order Watts Colour Weight Working Rated Dimensions Lumens Battery Battery Temp (K) Code (lm) Duration Temp. Supply (g) (LxWxH mm) 710485 2.3W 0°C - +40°C 220-240VAC / 300x82x294 6500K 400 12V 1500mAH 3 hours 1330 50-60Hz Ni-cd






TEMPUS® EMERGENCY LIGHTING



MEGAMAN[®]

MEGAMAN[®] PERFORMA TEMPUS[®]. A comprehensive range of high quality and performance, maintained and emergency lighting solutions.





MEGAMAN®

Q

MEGAMAN EDLAMP

MEGAMAN[®] comprehensive range of Economy and Professional LED lamps that provide both great value for money and high performance. Up to 3 years warranty and 50,000 hours.

MEGAMAN®

ECONOMY & PROFESSIONAL SERIES



MEGAMAN® DUAL BEAM TECHNOLOGY

BRINGING YOU THE CHOICE OF TWO BEAM ANGLES IN ONE LUMINAIRE

MEGAMAN^{*} pioneered an innovative approach for switching the size of the light spot with a simple push action on luminaires featured with Dual Beam Technology (patent pending). With this technology one can shape the light spot of the luminaire from a narrow beam to a wider beam angle.

The term "Dual Beam" refers to the dual function of a luminaire. It can be set to project a narrow beam or a wider beam. Luminaires with "Dual Beam" function provide users unparalleled flexibility and convenience when adjusting the contrast between ambient and accent lighting on-site, eliminating the hustle and bustle of changing luminaire with a different

beam angle. In some cases, fixtures with specific beam angle are not readily available and subsequent arrangement will cause inevitable delay in completing projects. Choosing luminaires equipped with MEGAMAN®'s Dual Beam Technology will put you at ease when doing projects.

How It Works

The mechanism that makes Dual Beam illumination possible is cleverly engineered into the DBT-enabled luminaire. To shape the beam angle of such luminaire, simply apply a push action on the front lens. This unique mechanism enables users to switch beam angles instantly from a narrow beam to a wider beam and vice versa.

BRENKS.



5.2W, 5.3W Dual Beam Technology GU10

144000 - 5.2W, 2800K, Dimmable, 24°/35° 144002 - 5.2W, 4000K, Dimmable, 24°/35°



140522 - 5.2W, 2800K, Dimmable, 40°/60° 140524 - 5.2W, 4000K, Dimmable, 40°/60° 140526 - 5.2W, 6500K, Dimmable, 40°/60°



140516 - 5.3W, 2800K, Dimmable, 24°/35° 140518 - 5.3W, 4000K, Dimmable, 24°/35° 140520 - 5.3W, 6500K, Dimmable, 24°/35°



11W AR111 Inology Dual Beam

Dual Beam Technology GU10

142624 - 11W, 2800K, U-DIM[™], 24°/45° **142626** - 11W, 4000K, U-DIM[™], 24°/45°





11W, 13W AR111 Dual Beam Technology G53

142616 - 11W, 2800K, Dimmable, 24°/45° **142618** - 11W, 4000K, Dimmable, 24°/45°



GO TO PAG

142620 - 13W, 2800K, Dimmable, 24°/45° 142622 - 13W, 4000K, Dimmable, 24°/45° 60 TO PAGE 113

MEGAMAN

MEGAMAN® DUAL BEAM TECHNOLOGY

TAKE A LOOK AT MARCO MIDI Optional Integrated Dual Beam LED Track Light (24W) GO TO PAGES **39**





MEGAMAN[®] Dual Beam Technology (DBT) offers a flexible choice of beam angles and is available in MARCO MIDI integrated LED tracklight. This innovative dual beam design is ideal for changing one visual effect and facilitating the inventory management.







MEGAMAN[®] DBT Technology offers the flexibility of changing the product's beam angle on site with a simple fingertip push action.



- Compact Optical Design
- Dynamic full control of two beam angles in one luminaire
- Also available in PAR16 and AR111 reflectors

GU10 LED | ECONOMY SERIES with 2 Year Warranty

4.2W GU10 **PAR16 LED**





2YR WARRANTY

WATTAGE > 4.2W

LUMENS > 410

HOURS LAMP LIFE > 15,000

DIMMABLE > NO

COLOUR TEMP. > 2800K/4000K/6500K


LAMP BASE > GU10

MEGAMAN® ECONOMY SERIES PAR16

GU10, perfect for retrofit applications such as showrooms, reception areas, meeting rooms, offices, restaurants, lounges and kitchens.

Applications: General domestic and commercial

140510 / 140512 / 140514



LAMP BASE



Order Watts Dimmable Weight Colour Temp Lumens Lamp Beam Hrs Lamp Dimensions Code (K) /CRI (lm) Base Angle Life (max) (LxDia mm) (g) 4.2W 140510 2800K / 80 410 Ν GU10 36° 15,000 28 55x50 4.2W 140512 4000K / 80 410 Ν GU10 36° 15.000 28 55x50 140514 4.2W 6500K / 80 410 GU10 36° 15.000 28 55x50 Ν



2YR

WARRANTY

GU10 LED | ECONOMY SERIES with 2 Year Warranty

5W GU10 DIMMING PAR16 LED





WATTAGE > 5W

LUMENS > 410

HOURS LAMP LIFE > 25,000

DIMMABLE > YES

COLOUR TEMP. > 2800K/4000K

LAMP BASE > GUIO

MEGAMAN® ECONOMY SERIES PAR16

GU10, perfect for retrofit applications such as showrooms, reception areas, meeting rooms, offices, restaurants, lounges and kitchens.

Applications: General domestic and commercial

140500 / 140502

| | An | m | Lux |
|------|----------|---------|-----------|
| 9X). | 211 | 0.5 | 2720 |
| XI. | 717710 | 1 | 680 |
| **/1 | 1 1000 | 1.5 | 302 |
| 74 | ALL | 2 | 170 |
| | - HAG 30 | Beam an | gle = 36* |

| m | Lux | Øcm |
|-----|------|-----|
| 0.5 | 2720 | 32 |
| 1 | 680 | 65 |
| 1.5 | 302 | 97 |
| 2 | 170 | 130 |

LAMP BASE



| Order Code | Watts | Colour Temp (K) /CRI | Lumens (Im) | Dimmable | Lamp Base | Beam Angle | Hrs Lamp Life (max) | Weight (g) | Dimensions (LxDia mm) |
|---------------|-------|-------------------------|----------------|----------|--------------|---------------|------------------------|---------------|--------------------------|
| 140500 | 5W | 2800K / 80 | 410 | Y | GU10 | 36° | 25,000 | 33 | 55x50 |
| 140502 | 5W | 4000K / 80 | 410 | Y | GU10 | 36° | 25,000 | 33 | 55x50 |



GU10 LED | ECONOMY SERIES with 2 Year Warranty

4.2W/5W GU10 | 5 PACK PAR16 LED







WATTAGE > 4.2W/5W LUMENS > 360 HOURS LAMP LIFE > 15,000 DIMMABLE > NO COLOUR TEMP. > 2800K/4000K LAMP BASE > GU10

MEGAMAN® ECONOMY SERIES 5 PACK

of great value for money PAR16 GU10, perfect for retrofit applications such as showrooms, reception areas, meeting rooms, offices, restaurants, lounges and kitchens.

Applications: General domestic and commercial

LAMP BASE



| Order Code | Watts | Colour Temp (K) /CRI | Lumens (Im) | Dimmable | Lamp Base | Beam Angle | Hrs Lamp Life (max) | Weight (g) | Dimensions (LxDia mm) |
|---------------|-------|-------------------------|----------------|----------|--------------|---------------|------------------------|---------------|--------------------------|
| 710390 | 5W | 2800K / 80 | 360 | Ν | GU10 | 36° | 15,000 | 28 | 53x50 |
| 710391E | 4.2W | 4000K / 80 | 360 | Ν | GU10 | 36° | 15,000 | 28 | 53x50 |



MEGAMAN

130



GU10 LED | ECONOMY SERIES with 2 Year Warranty

5W GU10 DIMMING 74mm LED







WATTAGE > 5W

LUMENS > 330

HOURS LAMP LIFE > 25,000

DIMMABLE > YES

COLOUR TEMP. > 2800K/4000K

LAMP BASE > GU10

MEGAMAN® ECONOMY SERIES 74mm

long neck GU10 suitable for older fire rated fittings, replacing the Megaman 11W CFL GU10 Dimming.

Applications: General domestic and commercial

141510 / 141580



| m | Lux | Ø cm |
|-----|-----|------|
| 0.5 | 640 | 100 |
| ۰ | 160 | 200 |
| 1.5 | 71 | 300 |
| 2 | 40 | 400 |

LAMP BASE



| Order Code | Watts | Colour Temp (K) /CRI | Lumens (lm) | Dimmable | Lamp Base | Beam Angle | Hrs Lamp Life (max) | Weight (g) | Dimensions (LxDia mm) |
|---------------|-------|-------------------------|----------------|----------|--------------|---------------|------------------------|---------------|--------------------------|
| 141510 | 5W | 2800K / 80 | 330 | Υ | GU10 | 90° | 25,000 | 56 | 74x50 |
| 141580 | 5W | 4000K / 80 | 330 | Υ | GU10 | 90° | 25,000 | 58 | 74x50 |

MEGAMAN®

GU10 LED | ECONOMY SERIES with 2 Year Warranty





GU10 LED | ECONOMY SERIES with 2 Year Warranty

5.5W GU10 COMPACT DIMMING GLASS FINISH PAR16 LED







WATTAGE > 5.5W LUMENS > 390 HOURS LAMP LIFE > 15,000 DIMMABLE > YES COLOUR TEMP. > 2800K/4000K/6500K LAMP BASE > GUI0

MEGAMAN® ECONOMY SERIES PAR16

GU10 with glass finish, is an impressive high power 4.5W quality LED lamp. Ideal for low usage commercial outlets and domestic applications.

Applications: General domestic and commercial

142220 / 142222 / 142224

| - | Aut | m |
|-------|----------|------------|
| 6X. | 11120 | 0.5 |
| S.C. | 7177 PAX | 1 |
| */7 | 1 100 07 | 1.5 |
| 754 | ALLY | 2 |
| - 207 | ¥ 650 | Beam angle |

| m | Lux | Øcm |
|-----|------|-----|
| 0.5 | 2600 | 32 |
| 1 | 650 | 65 |
| 1.5 | 289 | 97 |
| 2 | 163 | 130 |

LAMP BASE



| Order Code | Watts | Colour Temp (K) /CRI | Lumens (Im) | Dimmable | Lamp Base | Beam Angle | Hrs Lamp Life (max) | Weight (g) | Dimensions (LxDia mm) |
|---------------|-------|-------------------------|----------------|----------|--------------|---------------|------------------------|---------------|--------------------------|
| 142220 | 5.5W | 2800K / 80 | 390 | Y | GU10 | 36° | 15,000 | 50 | 55x50 |
| 142222 | 5.5W | 4000K / 80 | 390 | Y | GU10 | 36° | 15,000 | 50 | 55x50 |
| 142224 | 5.5W | 6500K / 80 | 390 | Y | GU10 | 36° | 15,000 | 50 | 55x50 |

GU10 LED | PROFESSIONAL SERIES with 3 Year Warranty

5.5W GU10 DIMMING PAR16 LED







WATTAGE > 5.5W

LUMENS > 500

HOURS LAMP LIFE > 25,000

DIMMABLE > YES

COLOUR TEMP. > 2800K/4000K/6500K

LAMP BASE > GUIO

MEGAMAN[®] ECONOMY SERIES PAR16

GU10 is an impressive high power 5.5W and dimmable high quality LED lamp. Ideal for retrofit applications such as showrooms, reception areas, meeting rooms, offices, restaurants, lounges and kitchens.

Applications: General domestic and commercial

MEGAMAN[®] LED LAMPS | GU10 LEC

-

140504/140506 / 140508

| 2A | at | m | Lux | Øom |
|-----|--------|---------|-----------|-----|
| 744 | 111289 | 0.5 | 2720 | 32 |
| 24 | TIM | 2 1 | 680 | 65 |
| 74 | 100 | 1.5 | 302 | 97 |
| 11 | 112 | 2 | 170 | 130 |
| | V 600 | Beam an | gie = 36* | |

LAMP BASE



Order Watts Colour Temp Dimmable Weight Dimensions Lumens Lamp Beam Hrs Lamp Code (K) /CRI (lm) Base Angle Life (max) (LxDia mm) (g) 5.5W 500 GU10 36° 140504 2800K / 80 Y 25,000 33 55x50 140506 5.5W 4000K / 80 500 GU10 36° 25,000 55x50 Υ 33 140508 5.5W 6500K / 80 500 Υ GU10 36° 25,000 33 55x50

GU10 LED | PROFESSIONAL SERIES with 3 Year Warranty


5.2W GU10 DIMMING DUAL BEAM 40°/60° PAR16 LED







140522 / 140524 / 140526



Order

Code

140522

140524

140526

| m | Lux | Øcm |
|----------|-------------|------------|
| 0.5 | 3600 | 36 |
| 1 | 900 | 73 |
| 1.5 | 400 | 109 |
| 2 | 225 | 145 |
| | | |
| Beam ang | ie = 40° | |
| Beam ang | ie = 40° | |
| Beam ang | le = 40* | Øcm |
| | | Ø cm 58 |
| m | Lux | |
| m 0.5 | Lux 1680 | 58 |



Go to page 39 to see how this innovative new lamp technology combines together with our MARCO fixture to create an integrated LED Track Light that offers superb beam quality and control that is ideal for numerous applications. WATTAGE > 5.2W

- LUMENS > 430
- HOURS LAMP LIFE > 25,000
- DIMMABLE > YES

COLOUR TEMP. > 2800K/4000K/6500K

LAMP BASE > GUIO

MEGAMAN[®] PROFESSIONAL SERIES

5.2W Dimmable PAR16 incorporates the groundbreaking LED beam shaping technology - **Dual Beam Technology** (**DBT**), which enables for the flexible and precise changing of the beam angle on site from 40 to 60 degrees. Ideal for creating either ambient or accent lighting.

Applications:

General domestic, retail, hospitality, exhibition and museums

LAMP BASE



Colour Temp Dimmable Weight Watts Lumens Lamp Beam Hrs Lamp Dimensions Angle (K) /CRI (lm) Base Life (max) (LxDia mm) (g) 5.2W 430 Y GU10 40°/60° 25,000 56x50 2800K / 80 42 5.2W 4000K / 80 430 GU10 40°/60° 25,000 56x50 Υ 42 5.2W 6500K / 80 430 GU10 40°/60° 25,000 42 56x50 Υ

GU10 LED | PROFESSIONAL SERIES with 3 Year Warranty


5.2W GU10 DIMMING DUAL BEAM 24°/ 35° PAR16 LED







144000 / 144002 /



| | m | Lux | Øcm |
|----|---------------|---------------------|------------|
| | 0.5 | 12000 | 21 |
| | 1 | 3000 | 43 |
| - | 1.5 | 1333 | 64 |
| | 2 | 750 | 85 |
| ١. | | | |
| | Beam an | gle = 24° | |
| | Beam an | gie = 24* | |
| 1 | Beam an | gie = 24* | |
| | Beam an | gie = 24* | Øcm |
| | | | Ø cm 32 |
| | m | Lux | |
| | m 0.5 | Lux 6600 | 32 |
| | m 0.5 1 | Lux 6600 1650 | 32 63 |



Go to page **39** to see how this innovative new lamp technology combines together with our **MARO fixture** to create an integrated **LED Tack Light** that offers superb beam quality and control that is ideal for numerous applications. WATTAGE > 5.2W

LUMENS > 430

HOURS LAMP LIFE > 25,000

DIMMABLE > YES

COLOUR TEMP. > 2800K/4000K

LAMP BASE > GU10

MEGAMAN® PROFESSIONAL SERIES

5.2W Dimmable PAR16 incorporates the groundbreaking LED beam shaping technology - **Dual Beam Technology** (**DBT**), which enables for the flexible and precise changing of the beam angle on site from 24 to 35 degrees. Ideal for creating either ambient or accent lighting.

Applications:

General domestic, retail, hospitality, exhibition and museums

LAMP BASE



Order Watts Colour Temp Lumens Dimmable Lamp Beam Hrs Lamp Weight Dimensions Base Angle Code (K) /CRI Life (max) (LxDia mm) (lm) (g) 144000 5.2W 2800K / 80 430 Υ GU10 24°/35° 25.000 42 56x50 144002 5.2W 4000K / 80 430 GU10 24°/35° 25,000 56x50 Y 42



100

GU10 LED | **PROFESSIONAL SERIES** with 3 Year Warranty

5.3W GU10 DIMMING DUAL BEAM 24°/ 35° **PAR16 LED**







140516 / 140518 / 140520





| m | Lux | Øcm |
|---------|------------|-----|
| 0.5 | 12000 | 21 |
| 1 | 3000 | 43 |
| 1.5 | 1333 | 64 |
| 2 | 750 | 85 |
| Beam ar | ngle = 24° | |
| | | |
| | A | |
| m | Luoc | Øcm |





Go to page 39 to see how this innovative new lamp technology combines together with our MARCO fixture to create an integrated LED Track Light that offers superb beam quality and control that is ideal for numerous applications.

WATTAGE > 5.3W

- LUMENS > 550
- HOURS LAMP LIFE > 25,000
- DIMMABLE > YES

COLOUR TEMP. > 2800K/4000K/6500K

LAMP BASE > GU10

MEGAMAN® PROFESSIONAL SERIES

5.2W Dimmable PAR16 incorporates the groundbreaking LED beam shaping technology - Dual Beam Technology (DBT), which enables for the flexible and precise changing of the beam angle on site from 24 to 35 degrees. Ideal for creating either ambient or accent lighting.

Applications:

General domestic, retail, hospitality, exhibition and museums



| Order Code | Watts | Colour Temp (K) /CRI | Lumens (lm) | Dimmable | Lamp Base | Beam Angle | Hrs Lamp Life (max) | Weight (g) | Dimensions (LxDia mm) |
|---------------|-------|-------------------------|----------------|----------|--------------|---------------|------------------------|---------------|--------------------------|
| 140516 | 5.3W | 2800K / 80 | 550 | Y | GU10 | 24°/ 35° | 25,000 | 42 | 56x50 |
| 140518 | 5.3W | 4000K / 80 | 550 | Υ | GU10 | 24°/ 35° | 25,000 | 42 | 56x50 |
| 140520 | 5.3W | 6500K / 80 | 550 | Y | GU10 | 24°/ 35° | 25,000 | 42 | 56x50 |



MR11 LED | PROFESSIONAL SERIES with 3 Year Warranty

3W GU4 MR11 LED







Øcr

32 65

97 130 WATTAGE > 3W

LUMENS > 230

HOURS LAMP LIFE > 25,000

DIMMABLE > NO

COLOUR TEMP. > 2800K/4000K

LAMP BASE > GU4

MEGAMAN® PROFESSIONAL SERIES

LED GU4 MR11 reflector is the eco-conscious and economical alternative to traditional halogen MR11's with the same compact profile.

Applications: General domestic and commercial

LAMP BASE



| Order Code | Watts | Colour Temp (K) /CRI | Lumens (Im) | Voltage | Dimmable | Lamp Base | Beam Angle | Hrs Lamp Life (max) | Weight (g) | Dimensions (LxDia mm) |
|---------------|-------|-------------------------|----------------|---------|----------|--------------|---------------|------------------------|---------------|--------------------------|
| 142630 | 3W | 2800K / 80 | 230 | AC12V | Ν | GU4 | 36° | 25,000 | 19 | 38x35 |
| 142632 | 3W | 4000K / 80 | 230 | AC12V | Ν | GU4 | 36° | 25,000 | 19 | 38x35 |



0.5

1.5

MEGAMAN®

MR11 LED | PROFESSIONAL SERIES with 3 Year Warranty



AR111 LED | PROFESSIONAL SERIES with 3 Year Warranty

11W AR111 DIMMING DUAL BEAM 24°/ 45° **G53 12V LED**







142616 / 142618

| A Designed | | | |
|------------|---------|-----------|-----|
| Aiza | m | Lux | Øcm |
| 1000 | 0.5 | 20000 | 21 |
| opic | 1 | 5000 | 43 |
| 1 1576 | 1.5 | 2222 | 64 |
| VIII | 2 | 1250 | 85 |
| 5000 82 | Beam an | gie = 24* | |
| | | | |
| A | m | Lux | Øcm |
| 111200 | 0.5 | 8000 | 41 |
| 111 4000 | 1 | 2000 | 83 |
| 1500 | 1.5 | 889 | 124 |
| | 2 | 500 | 166 |
| 2000 | Beam an | gie = 45° | |
| | | | |

RECOMMENDED TRANSFORMER:

Varilight YT50LZ (One transformer per lamp)



Go to page 39 to see how this innovative new lamp technology combines together with our MARCO fixture to create an integrated LED Track Light that offers superb beam guality and control that is ideal for numerous applications.

WATTAGE > 11W

LUMENS > 750

HOURS LAMP LIFE > 40,000

DIMMABLE > YES

COLOUR TEMP. > 2800K/4000k

LAMP BASE > 653

MEGAMAN® PROFESSIONAL SERIES

11W AR111 incorporates the groundbreaking Dual Beam Technology (DBT), which enables for the flexible and precise changing of the beam angle on site from 24 to 45 degrees and is available in both 2800K and 4000K colour temperatures. Ideal for creating either ambient or accent lighting for a variety of applications.

Applications: General domestic and commercial



| Order Code | Watts | Colour Temp (K) /CRI | Lumens (Im) | Voltage | Dimmable | Lamp Base | Beam Angle | Hrs Lamp Life (max) | Weight (g) | Dimensions (LxDia mm) |
|---------------|-------|-------------------------|----------------|---------|----------|--------------|---------------|------------------------|---------------|--------------------------|
| 142616 | 11W | 2800K / 80 | 750 | AC12V | Y | G53 | 24°/45° | 40,000 | 225 | 58x111 |
| 142618 | 11W | 4000K/80 | 750 | AC12V | Υ | G53 | 24°/45° | 40,000 | 225 | 58×111 |

AR111 LED | PROFESSIONAL SERIES with 3 Year Warranty


13W AR111 DIMMING DUAL BEAM 24°/ 45° **G53 12V LED**







142620 / 142622



20000 21 6000 43 2222 64 1250 85 e = 24*

ø

41

83

124

166

8000

2000

889

Øa



RECOMMENDED TRANSFORMER:

Varilight YT50LZ (One transformer per lamp)

Go to page 39 to see how this innovative new lamp technology combines together with our MARCO fixture to create an integrated LED Track Light that offers superb beam quality and control that is ideal for numerous applications. WATTAGE > 13W

LUMENS > 900

HOURS LAMP LIFE > 40,000

DIMMABLE > YES

COLOUR TEMP. > 2800K/4000K

LAMP BASE > 653

MEGAMAN® PROFESSIONAL SERIES

13W ARIII incorporates the groundbreaking Dual Beam Technology (DBT), which enables for the flexible and precise changing of the beam angle on site from 24 to 45 degrees and is available in both 2800K and 4000K colour temperatures. Ideal for creating either ambient or accent lighting for a variety of applications.

Applications: General domestic and commercial



| Order Code | Watts | Colour Temp (K) /CRI | Lumens (Im) | Voltage | Dimmable | Lamp Base | Beam Angle | Hrs Lamp Life (max) | Weight (g) | Dimensions (LxDia mm) |
|---------------|-------|-------------------------|----------------|---------|----------|--------------|---------------|------------------------|---------------|--------------------------|
| 142620 | 13W | 2800K / 80 | 900 | AC12V | Y | G53 | 24°/45° | 40,000 | 230 | 58x111 |
| 142622 | 13W | 4000K/80 | 900 | AC12V | Υ | G53 | 24°/45° | 40,000 | 230 | 58x111 |

AR111 LED | PROFESSIONAL SERIES with 3 Year Warranty


11W AR111 DIMMING DUAL BEAM 24°/ 45° GU10 LED







142624 / 142626



| m | Lux | Øcm |
|---------------|--------------|------------|
| 0.5 | 20000 | 21 |
| 1 | 5000 | 43 |
| 1.5 | 2222 | 64 |
| 2 | 1250 | 85 |
| Beam an | gie = 24* | |
| | | |
| | - | |
| | | |
| m | Lux | Øcm |
| | Lux 8000 | Ø cm 41 |
| m | | |
| m 0.5 | 8000 | 41 |
| m 0.5 1 | 8000 2000 | 41 83 |



Go to page 39 to see how this innovative new lamp technology combines together with our MARCO fixture to create an integrated LED Track Light that offers superb beam quality and control that is ideal for numerous applications. WATTAGE > 11W

LUMENS > 900

HOURS LAMP LIFE > 40,000

DIMMABLE > YES

COLOUR TEMP. > 2700K/4000K

LAMP BASE > GUIO

MEGAMAN® PROFESSIONAL SERIES

11W AR111 incorporates the groundbreaking Dual Beam Technology (DBT), which enables for the flexible and precise changing of the beam angle on site from 24 to 45 degrees and is available in both 2800K and 4000K colour temperatures. Ideal for creating either ambient or accent lighting for a variety of applications.

Applications: General domestic and commercial

LAMP BASE



Order Watts Colour Temp Lumens Weight Dimensions Dimmable Lamp Ream Hrs Lamp Code (K) /CRI (lm) Base Angle Life (max) (LxDia mm) (g) 11W 900 40,000 142624 2700K / 80 Υ GU10 24°/45° 236 82x111 142626 11W 4000K / 80 900 Y GU10 24°/45° 40.000 236 82x111

MEGAMAN

MEGAMAN®

AR111 LED | PROFESSIONAL SERIES with 3 Year Warranty



DNINDS

MEGAMAN®

DOWIN

meringues



13

OPAL CLASSIC LED | ECONOMY SERIES with 2 Year Warranty

4.8W OPAL CLASSIC





WATTAGE > 4.8W LUMENS > 470 HOURS LAMP LIFE > 15,000 DIMMABLE > NO COLOUR TEMP. > 2800K LAMP BASE > E27/B22

MEGAMAN® ECONOMY OPAL CLASSIC

a high lumen classic shaped LED lamp with intelligent heat sink design. The lamp has even light distribution with 330° illumination and excellent colour rendering of up to Ra80. Eco-conscious replacement for halogens and incandescent lamps.

Applications: General domestic and commercial



| Order Code | Watts | Colour Temp (K) /CRI | Lumens (lm) | Dimmable | Lamp Base | Lumen/ Watts | Hrs Lamp Life (max) | Weight (g) | Dimensions (LxDia mm) |
|---------------|-------|-------------------------|----------------|----------|--------------|-----------------|------------------------|---------------|--------------------------|
| 143360E | 4.8W | 2700K / 80 | 470 | Ν | E27 | 97 | 15,000 | 27 | 74x50 |
| 143362E | 4.8W | 2700K / 80 | 470 | Ν | B22 | 97 | 15,000 | 29 | 74x50 |





13

OPAL CLASSIC LED | ECONOMY SERIES with 2 Year Warranty

8.6W/9.5W OPAL CLASSIC





WATTAGE > 8.6W/9.5W LUMENS > 810 HOURS LAMP LIFE > 15,000 DIMMABLE > NO COLOUR TEMP. > 2700K/4000K/6500K LAMP BASE > E27/B22

MEGAMAN® 9.5W ECONOMY OPAL

CLASSIC is a high lumen classic shaped LED lamp with intelligent heat sink design. The lamp has even light distribution with 330° illumination and high colour rendering of Ra80and or above.

Applications: General domestic and commercial



| Order Code | Watts | Colour Temp (K) /CRI | Lumens (lm) | Dimmable | Lamp Base | Lumen/ Watts | Hrs Lamp Life (max) | Weight (g) | Dimensions (LxDia mm) |
|---------------|-------|-------------------------|----------------|----------|--------------|-----------------|------------------------|---------------|--------------------------|
| 143316E | 8.6W | 2700K / 80 | 810 | Ν | E27 | 94 | 15,000 | 30 | 109×60 |
| 143318E | 8.6W | 2700K / 80 | 810 | Ν | B22 | 94 | 15,000 | 32 | 107x60 |
| 143372E | 8.6W | 4000K / 80 | 810 | Ν | E27 | 94 | 15,000 | 30 | 109×60 |
| 143370 | 9.5W | 4000K / 80 | 810 | Ν | B22 | 85 | 15,000 | 32 | 107X60 |
| 143374 | 9.5W | 6500K / 80 | 810 | Ν | E27 | 85 | 15,000 | 30 | 109×60 |
| 143376E | 8.6W | 6500K / 80 | 810 | Ν | B22 | 94 | 15,000 | 32 | 107X60 |



13

OPAL CLASSIC LED | ECONOMY SERIES with 2 Year Warranty

9.6W/10W OPAL CLASSIC LED





WATTAGE > 9.6W/10W **LUMENS > 1055** HOURS LAMP LIFE > 15,000 DIMMABLE > NO COLOUR TEMP. > 2800K LAMP BASE > E27/B22

MEGAMAN® ECONOMY 10W OPAL

CLASSIC is a high lumen classic shaped LED lamp with intelligent heat sink design. The lamp has even light distribution with 330° illumination and excellent colour rendering of Ra80 or above. Eco-conscious replacement for less energy efficient halogens and incandescent lamps.

Applications: General domestic and commercial



| Order Code | Watts | Colour Temp (K) /CRI | Lumens (lm) | Dimmable | Lamp Base | Lumen/ Watts | Hrs Lamp Life (max) | Weight (g) | Dimensions (LxDia mm) |
|---------------|-------|-------------------------|----------------|----------|--------------|-----------------|------------------------|---------------|--------------------------|
| 142532 | 10W | 2800K / 80 | 1055 | Ν | E27 | 105 | 15,000 | 38 | 109×60 |
| 142534E | 9.6W | 2700K / 80 | 1055 | Ν | B22 | 109 | 15,000 | 39 | 107×60 |



13

OPAL CLASSIC LED | ECONOMY SERIES with 2 Year Warranty

9.6W OPAL | CLASSIC 10 PACK





WATTAGE > 9.6W LUMENS > 1055 HOURS LAMP LIFE > 15,000 DIMMABLE > NO COLOUR TEMP. > 2700K/4000K LAMP BASE > E27/B22

MEGAMAN[®] SERIES bring you really great value with this **10 pack of 9.6W Opal Classic** lamps, with their intelligent heat sink design for sleek classic shape. The lamp has even light distribution with 330° illumination and an impressive 1055 lumen output.

Applications: General domestic and commercial





| Order Code | Watts | Colour Temp (K) /CRI | Lumens (lm) | Dimmable | Lamp Base | Lumen/ Watts | Hrs Lamp Life (max) | Weight (g) | Dimensions (LxDia mm) |
|---------------|-------|-------------------------|----------------|----------|--------------|-----------------|------------------------|---------------|--------------------------|
| 710466E | 9.6W | 2700K / 80 | 1055 | Ν | E27 | 109 | 15,000 | 27 | 109×60 |
| 710464E | 9.6W | 2700K / 80 | 1055 | Ν | B22 | 109 | 15,000 | 27 | 107×60 |
| 710467E | 9.6W | 4000K / 80 | 1055 | Ν | E27 | 109 | 15,000 | 27 | 109X60 |
| 710465E | 9.6W | 4000K / 80 | 1055 | Ν | B22 | 109 | 15,000 | 27 | 107X60 |





13

OPAL CLASSIC LED | ECONOMY SERIES with 2 Year Warranty

14W OPAL CLASSIC LED





WATTAGE > 14W LUMENS > 1521 HOURS LAMP LIFE > 15,000 DIMMABLE > NO COLOUR TEMP. > 2800K LAMP BASE > E27/B22

MEGAMAN® ECONOMY 10W OPAL

CLASSIC is a high lumen classic shaped LED lamp with intelligent heat sink design. The lamp has even light distribution with 330° illumination and excellent colour rendering of up to Ra80. Eco-conscious replacement for less energy efficient halogens and incandescent lamps.

Applications: General domestic and commercial



| Order Code | Watts | Colour Temp (K) /CRI | Lumens (lm) | Dimmable | Lamp Base | Lumen/ Watts | Hrs Lamp Life (max) | Weight (g) | Dimensions (LxDia mm) |
|---------------|-------|-------------------------|----------------|----------|--------------|-----------------|------------------------|---------------|--------------------------|
| 148392 | 14W | 2800K / 80 | 1521 | Ν | E27 | 108 | 15,000 | 69 | 114×60 |
| 148390 | 14W | 2800K / 80 | 1521 | Ν | B22 | 108 | 15,000 | 67 | 114×60 |

OPAL CLASSIC LED | ECONOMY SERIES with 2 Year Warranty

6W OPAL DIMMING CLASSIC





WATTAGE > 6W LUMENS > 470 HOURS LAMP LIFE > 25,000 DIMMABLE > YES COLOUR TEMP. > 2800K LAMP BASE > E27/B22

MEGAMAN® ECONOMY 6W OPAL

CLASSIC a high lumen classic shaped LED lamp with intelligent heat sink design. The lamp has even light distribution with 330° illumination and excellent colour rendering of Ra90 or above. Eco-conscious replacement for halogens and incandescent lamps.

Applications: General domestic and commercial



| Order Code | Watts | Colour Temp (K) /CRI | Lumens (lm) | Dimmable | Lamp Base | Lumen/ Watts | Hrs Lamp Life (max) | Weight (g) | Dimensions (LxDia mm) |
|---------------|-------|-------------------------|----------------|----------|--------------|-----------------|------------------------|---------------|--------------------------|
| 142570 | 6W | 2800K / 90 | 470 | Y | B22 | 78 | 25,000 | 39 | 107x60 |
| 142568 | 6W | 2800K / 90 | 470 | Υ | E27 | 78 | 25,000 | 39 | 109×60 |





13

OPAL CLASSIC LED | ECONOMY SERIES with 2 Year Warranty

8.5W/9.5W OPAL DIMMING CLASSIC LED





WATTAGE > 8.5W/9.5W LUMENS > 810 HOURS LAMP LIFE > 75,000 DIMMABLE > YES COLOUR TEMP. > 2700K/4000K LAMP BASE > E27/B22

MEGAMAN® ECONOMY 9.5W OPAL

CLASSIC a high lumen classic shaped LED lamp with intelligent heat sink design. The lamp has even light distribution with 330° illumination and excellent colour rendering of up to Ra90. Eco-conscious replacement for halogens and incandescent lamps.

Applications: General domestic and commercial



| Order Code | Watts | Colour Temp (K) /CRI | Lumens (lm) | Dimmable | Lamp Base | Lumen/ Watts | Hrs Lamp Life (max) | Weight (g) | Dimensions (LxDia mm) |
|---------------|-------|-------------------------|----------------|----------|--------------|-----------------|------------------------|---------------|--------------------------|
| 711181 | 8.5W | 2700K / 80 | 810 | Y | B22 | 95 | 25,000 | 49 | 107x60 |
| 142576 | 9.5W | 4000K / 90 | 810 | Υ | E27 | 85 | 25,000 | 49 | 107×60 |
| 711182 | 8.5W | 2700K / 80 | 810 | Υ | B22 | 95 | 25,000 | 49 | 109×60 |
| 142578 | 9.5W | 4000K / 90 | 810 | Υ | E27 | 85 | 25,000 | 49 | 109×60 |

2YR

WARRANTY

OPAL CLASSIC LED | ECONOMY SERIES with 2 Year Warranty

13.3W OPAL DIMMING CLASSIC LED





WATTAGE > 13.3W LUMENS > 1055 HOURS LAMP LIFE > 25,000 DIMMABLE > YES COLOUR TEMP. > 2800K LAMP BASE > E27/B22

ECONOMY SERIES 6W OPAL DIMMING

CLASSIC a high lumen classic shaped LED lamp with intelligent heat sink design. The lamp has even light distribution with 330° illumination and excellent colour rendering of Ra90 or above. Eco-conscious replacement for halogens and incandescent lamps.

Applications: General domestic and commercial



| Order Code | Watts | Colour Temp (K) /CRI | Lumens (Im) | Dimmable | Lamp Base | Lumen/ Watts | Hrs Lamp Life (max) | Weight (g) | Dimensions (LxDia mm) |
|---------------|-------|-------------------------|----------------|----------|--------------|-----------------|------------------------|---------------|--------------------------|
| 142582 | 13.3W | 2800K / 90 | 1055 | Y | B22 | 79 | 25,000 | 93 | 112×60 |
| 142580 | 13.3W | 2800K / 90 | 1055 | Υ | E27 | 79 | 25,000 | 93 | 114×60 |





MEGAMAN®

A

OPAL CLASSIC LED | ECONOMY SERIES with 2 Year Warranty

E

MEGAMAN®

MEGA

OPAL CLASSIC LED | PROFESSIONAL SERIES with 3 Year Warranty

10W OPAL DIMMING CLASSIC







WATTAGE > 10W

LUMENS > 810

HOURS LAMP LIFE > 25,000

DIMMABLE > YES

COLOUR TEMP. > 2800K

LAMP BASE > E27

ECONOMY SERIES 6W OPAL DIMMING

CLASSIC a high lumen classic shaped LED lamp with intelligent heat sink design. The lamp has even light distribution with 330° illumination and excellent colour rendering of Ra80 or above. Eco-conscious replacement for halogens and incandescent lamps.

Applications: General domestic and commercial



| Order Code | Watts | Colour Temp (K) /CRI | Lumens (Im) | Dimmable | Lamp Base | Lumen/ Watts | Hrs Lamp Life (max) | Weight (g) | Dimensions (LxDia mm) |
|---------------|-------|-------------------------|----------------|----------|--------------|-----------------|------------------------|---------------|--------------------------|
| 148174 | 10W | 2800K / 80 | 810 | Y | E27 | 81 | 25,000 | 125 | 117x60 |



13

CANDLE LED | ECONOMY SERIES with 2 Year Warranty

2.9W/3.5W OPAL CANDLE LED





WATTAGE > 2.9W/3.5W LUMENS > 250 HOURS LAMP LIFE > 15,000 DIMMABLE > NO COLOUR TEMP. > 2700K/2800K LAMP BASE > E27/B22/E14/B15

MEGAMAN® ECONOMY 3.5W OPAL

CANDLE is suitable for a wide variety of applications such as chandeliers, wall lights and other decorative fittings. The new lamp has an even light distribution with 330° illumination.

Applications: General domestic and commercial



| Order Code | Watts | Colour Temp (K) /CRI | Lumens (Im) | Dimmable | Lamp Base | Lumen/ Watts | Hrs Lamp Life (max) | Weight (g) | Dimensions (LxDia mm) |
|---------------|-------|-------------------------|----------------|----------|--------------|-----------------|------------------------|---------------|--------------------------|
| 143300E | 2.9W | 2700K / 80 | 250 | Ν | E14 | 86 | 15,000 | 18 | 107x35 |
| 143302 | 3.5W | 2800K / 80 | 250 | Ν | E27 | 71 | 15,000 | 21 | 107x35 |
| 143304E | 2.9W | 2700K / 80 | 250 | Ν | B15 | 86 | 15,000 | 19 | 105×35 |
| 143306 | 3.5W | 2800K / 80 | 250 | N | B22 | 71 | 15,000 | 23 | 105×35 |





CANDLE LED | ECONOMY SERIES with 2 Year Warranty

5.5W OPAL CANDLE







WATTAGE > 5.5W LUMENS > 470 HOURS LAMP LIFE > 15,000 DIMMABLE > NO COLOUR TEMP. > 2800K/4000K LAMP BASE > E27/B22/E14/B15

MEGAMAN® ECONOMY 5.5W OPAL

CANDLE is suitable for a wide variety of applications such as chandeliers, wall lights and other decorative fittings. The new lamp has an even light distribution with 330° illumination.



| Order Code | Watts | Colour Temp (K) /CRI | Lumens (lm) | Dimmable | Lamp Base | Lumen/ Watts | Hrs Lamp Life (max) | Weight (g) | Dimensions (LxDia mm) |
|---------------|-------|-------------------------|----------------|----------|--------------|-----------------|------------------------|---------------|--------------------------|
| 143308 | 5.5W | 2800K / 80 | 470 | N | E14 | 85 | 15,000 | 22 | 107x35 |
| 143310 | 5.5W | 2800K / 80 | 470 | Ν | E27 | 85 | 15,000 | 26 | 107x35 |
| 143312 | 5.5W | 2800K / 80 | 470 | Ν | B15 | 85 | 15,000 | 23 | 105x35 |
| 143314 | 5.5W | 2800K / 80 | 470 | Ν | B22 | 85 | 15,000 | 27 | 105x35 |
| 143350 | 5.5W | 4000K / 80 | 470 | Ν | E14 | 85 | 15,000 | 22 | 107x35 |
| 143352 | 5.5W | 4000K / 80 | 470 | Ν | E27 | 85 | 15,000 | 26 | 107x35 |
| 143354 | 5.5W | 4000K / 80 | 470 | N | B15 | 85 | 15,000 | 23 | 105x35 |
| 143356 | 5.5W | 4000K / 80 | 470 | Ν | B22 | 85 | 15,000 | 27 | 105x35 |



13

1/60

CANDLE LED | ECONOMY SERIES with 2 Year Warranty

2.9W/3.8W OPAL DIMMING CANDLE LED





WATTAGE > 2.9W/3.8W LUMENS > 250 HOURS LAMP LIFE > 25,000 DIMMABLE > YES COLOUR TEMP. > 2700K/2800K LAMP BASE > E27/B22/E14/B15

MEGAMAN® ECONOMY 3.8W OPAL

DIMMING CANDLE is suitable for a wide variety of applications such as chandeliers, wall lights and other decorative fittings. The new lamp has an even light distribution with 330° illumination excellent colour rendering of up to Ra90.

Applications: General domestic and commercial



| Order Code | Watts | Colour Temp (K) /CRI | Lumens (lm) | Dimmable | Lamp Base | Lumen/ Watts | Hrs Lamp Life (max) | Weight (g) | Dimensions (LxDia mm) |
|---------------|-------|-------------------------|----------------|----------|--------------|-----------------|------------------------|---------------|--------------------------|
| 142544 | 3.8W | 2800K / 90 | 250 | Y | B22 | 65 | 25,000 | 30 | 105×35 |
| 142546 | 3.8W | 2800K / 90 | 250 | Υ | B15 | 65 | 25,000 | 33 | 105x35 |
| 711163 | 2.9W | 2700K / 80 | 250 | Y | E14 | 86 | 25,000 | 27 | 107x35 |
| 142550 | 3.8W | 2800K / 90 | 250 | Y | E27 | 65 | 25,000 | 34 | 107×35 |



13

1/60

CANDLE LED | ECONOMY SERIES with 2 Year Warranty

5.5W OPAL DIMMING CANDLE





WATTAGE > 5.5W LUMENS > 470 HOURS LAMP LIFE > 15,000 DIMMABLE > YES COLOUR TEMP. > 2700K/2800K/4000K LAMP BASE > E27/B22/E14/B15

MEGAMAN® ECONOMY 5.5W OPAL

CANDLE is suitable for a wide variety of applications such as chandeliers, wall lights and other decorative fittings. The new lamp has an even light distribution with 330° illumination.



| Order Code | Watts | Colour Temp (K) /CRI | Lumens (Im) | Dimmable | Lamp Base | Lumen/ Watts | Hrs Lamp Life (max) | Weight (g) | Dimensions (LxDia mm) |
|---------------|-------|-------------------------|----------------|----------|--------------|-----------------|------------------------|---------------|--------------------------|
| 711107 | 5.5W | 2700K / 80 | 470 | Y | B22 | 85 | 25,000 | 35 | 105x37 |
| 142554 | 5.5W | 2800K / 90 | 470 | Υ | E27 | 85 | 25,000 | 33 | 107x37 |
| 711403 | 5.5W | 2700K / 80 | 470 | Y | E14 | 85 | 25,000 | 37 | 107x37 |
| 142564 | 5.5W | 2800K / 90 | 470 | Υ | B15 | 85 | 25,000 | 28 | 105x37 |
| 142558 | 5.5W | 4000K / 90 | 470 | Υ | B22 | 85 | 25,000 | 33 | 105x37 |
| 142560 | 5.5W | 4000K / 90 | 470 | Υ | E27 | 85 | 25,000 | 37 | 107x37 |
| 711108 | 5.5W | 4000K / 80 | 470 | Y | E14 | 85 | 25,000 | 28 | 107x37 |
| 142566 | 5.5W | 4000K / 90 | 470 | Υ | B15 | 85 | 25,000 | 35 | 105x37 |





GOLF BALL LED



GOLF BALL LED | ECONOMY SERIES with 2 Year Warranty

2.9W/3.5W OPAL GOLF BALL







WATTAGE > 2.9W/3.5W LUMENS > 250 HOURS LAMP LIFE > 15,000 DIMMABLE > NO COLOUR TEMP. > 2700K/2800K LAMP BASE > E27/B22/E14/B15

MEGAMAN® ECONOMY 2.9W & 3.5W

OPAL GOLF BALL has an intelligent heat sink design for sleek classic shape and compact housing, perfect for a number of domestic and general commercial applications. The lamp has even light distribution with 330° illumination.

Applications: General domestic and commercial



| Order Code | Watts | Colour Temp (K) /CRI | Lumens (lm) | Dimmable | Lamp Base | Lumen/ Watts | Hrs Lamp Life (max) | Weight (g) | Dimensions (LxDia mm) |
|---------------|-------|-------------------------|----------------|----------|--------------|-----------------|------------------------|---------------|--------------------------|
| 143390 | 3.5W | 2800K / 80 | 250 | Ν | E14 | 71 | 15,000 | 17 | 87x45 |
| 143392E | 2.9W | 2700K / 80 | 250 | Ν | E27 | 86 | 15,000 | 17 | 84x45 |
| 143394E | 2.9W | 2700K / 80 | 250 | Ν | B22 | 86 | 15,000 | 19 | 82x45 |



GOLF BALL LED | ECONOMY SERIES with 2 Year Warranty

3.8W OPAL DIMMING GOLF BALL LED





| HEGAMAN* | HEGAMAN" |
|----------|----------|
| | |

WATTAGE > 3.8W LUMENS > 250 HOURS LAMP LIFE > 25,000 DIMMABLE > YES COLOUR TEMP. > 2800K LAMP BASE > E27/B22/E14

MEGAMAN® ECONOMY 3.8W

OPAL GOLF BALL has an intelligent heat sink design for sleek classic shape and compact housing, perfect for a number of domestic and general commercial applications. The lamp has even light distribution with 330° illumination.

Applications: General domestic and commercial



| Order Code | Watts | Colour Temp (K) /CRI | Lumens (lm) | Dimmable | Lamp Base | Lumen/ Watts | Hrs Lamp Life (max) | Weight (g) | Dimensions (LxDia mm) |
|---------------|-------|-------------------------|----------------|----------|--------------|-----------------|------------------------|---------------|--------------------------|
| 142588 | 3.8W | 2800K / 90 | 250 | Y | B22 | 65 | 25,000 | 30 | 82x45 |
| 142584 | 3.8W | 2800K / 90 | 250 | Y | E14 | 65 | 25,000 | 29 | 87x45 |
| 142586 | 3.8W | 2800K / 90 | 250 | Y | E27 | 65 | 25,000 | 32 | 84x45 |



GOLF BALL LED | ECONOMY SERIES with 2 Year Warranty

5.5W OPAL DIMMING GOLF BALL







WATTAGE > 5.5W LUMENS > 470 HOURS LAMP LIFE > 25,000 DIMMABLE > YES COLOUR TEMP. > 2700K/4000K LAMP BASE > E27/B22/E14

MEGAMAN® ECONOMY 5.5W

OPAL GOLF BALL lamp provides a near perfect natural light and maximum richness of colour rendering of Ra80 or above; that is perfect for a number of domestic and general commercial applications. The lamp has even light distribution with 330° illumination.



| Order Code | Watts | Colour Temp (K) /CRI | Lumens (lm) | Dimmable | Lamp Base | Lumen/ Watts | Hrs Lamp Life (max) | Weight (g) | Dimensions (LxDia mm) |
|---------------|-------|-------------------------|----------------|----------|--------------|-----------------|------------------------|---------------|--------------------------|
| 711109 | 5.5W | 2700K / 80 | 470 | Y | B22 | 85 | 25,000 | 31 | 82x45 |
| 711113 | 5.5W | 2700K / 80 | 470 | Υ | E27 | 85 | 25,000 | 38 | 84x45 |
| 711111 | 5.5W | 2700K / 80 | 470 | Υ | E14 | 85 | 25,000 | 36 | 87x45 |
| 711110 | 5.5W | 4000K / 80 | 470 | Υ | B22 | 85 | 25,000 | 31 | 82x45 |
| 711114 | 5.5W | 4000K / 80 | 470 | Υ | E27 | 85 | 25,000 | 38 | 84x45 |
| 711112 | 5.5W | 4000K / 80 | 470 | Υ | E14 | 85 | 25,000 | 36 | 87x45 |

MEGAMAN®

GLOBE LED | ECONOMY SERIES with 2 Year Warranty





GLOBE LED | ECONOMY SERIES with 2 Year Warranty

11W OPAL GLOBE 120mm LED





WATTAGE > 11W LUMENS > 1527 HOURS LAMP LIFE > 15,000 DIMMABLE > NO COLOUR TEMP. > 2800K/4000K

LAMP BASE > E27

ECONOMY SERIES 10W OPAL GLOBE

has an intelligent heat sink design for sleek globe shape. The lamp has even light distribution with 330° illumination.

Applications: General domestic and commercial



| Order Code | Watts | Colour Temp (K) /CRI | Lumens (lm) | Dimmable | Lamp Base | Lumen/ Watts | Hrs Lamp Life (max) | Weight (g) | Dimensions (LxDia mm) |
|---------------|-------|-------------------------|----------------|----------|--------------|-----------------|------------------------|---------------|--------------------------|
| 142634 | 11W | 2800K / 80 | 1521 | Ν | E27 | 138 | 15,000 | 102 | 172x124 |
| 142636 | 11W | 4000K / 80 | 1521 | Ν | E27 | 138 | 15,000 | 102 | 172×124 |





MEGAMAN®

FILAMENT LED

ASSIC GLS CODATIVE CANDLE ASSIC GOLF BALL

4 MEGAMAN®



4.8W FILAMENT CLASSIC







WATTAGE > 4.8W

LUMENS > 470

HOURS LAMP LIFE > 15,000

DIMMABLE > NO

COLOUR TEMP. > 2700K

LAMP BASE > E27

ECONOMY SERIES 4.8W FILAMENT

CLASSIC is designed for decorative light fittings, to create a charming and stunning visual effect.

Applications: General domestic and commercial



| Order Code | Watts | Colour Temp (K) /CRI | Lumens (lm) | Dimmable | Lamp Base | Lumen/ Watts | Hrs Lamp Life (max) | Weight (g) | Dimensions (LxDia mm) |
|---------------|-------|-------------------------|----------------|----------|--------------|-----------------|------------------------|---------------|--------------------------|
| 146210 | 4.8W | 2700K / 80 | 470 | N | E27 | 97 | 15,000 | 31 | 104x60 |





6.8W FILAMENT CLASSIC







WATTAGE > 6.8W LUMENS > 810 HOURS LAMP LIFE > 15,000 DIMMABLE > NO COLOUR TEMP. > 2700K LAMP BASE > E27/B22

ECONOMY SERIES FILAMENT CLASSIC

LED lamps are designed for decorative light fittings, to create a charming and stunning visual effect.

Applications: General domestic and commercial



| Order Code | Watts | Colour Temp (K) /CRI | Lumens (lm) | Dimmable | Lamp Base | Lumen/ Watts | Hrs Lamp Life (max) | Weight (g) | Dimensions (LxDia mm) |
|---------------|-------|-------------------------|----------------|----------|--------------|-----------------|------------------------|---------------|--------------------------|
| 146212E | 6.8W | 2700K / 80 | 810 | Ν | E27 | 119 | 15,000 | 34 | 104×60 |
| 707171E | 6.8W | 2700K / 80 | 810 | Ν | B22 | 119 | 15,000 | 35 | 102x60 |





7.2W FILAMENT DIMMING CLASSIC







WATTAGE > 7.2W LUMENS > 810 HOURS LAMP LIFE > 15,000 DIMMABLE > YES COLOUR TEMP. > 2700K LAMP BASE > E27

ECONOMY SERIES FILAMENT CLASSIC

LED lamps are designed for decorative light fittings, to create a charming and stunning visual effect with maximum richness of colour of rendering of Ra90 or above; that is perfect for a number of domestic and general commercial applications.

Applications: General domestic and commercial



| Order Code | Watts | Colour Temp (K) /CRI | Lumens (Im) | Dimmable | Lamp Base | Lumen/ Watts | Hrs Lamp Life (max) | Weight (g) | Dimensions (LxDia mm) |
|---------------|-------|-------------------------|----------------|----------|--------------|-----------------|------------------------|---------------|--------------------------|
| 146218 | 7.2W | 2700K / 90 | 810 | Y | E27 | 112 | 15,000 | 34 | 104×60 |



8.5W FILAMENT CLASSIC







WATTAGE > 8.5W LUMENS > 1055 HOURS LAMP LIFE > 15,000 DIMMABLE > NO COLOUR TEMP. > 2700K LAMP BASE > E27/B22

ECONOMY SERIES FILAMENT CLASSIC

LED lamps are designed for decorative light fittings, to create a charming and stunning visual effect with colour with rendering of Ra80 or above. Perfect for a number of domestic and general commercial applications.

Applications: General domestic and commercial



| Order Code | Watts | Colour Temp (K) /CRI | Lumens (lm) | Dimmable | Lamp Base | Lumen/ Watts | Hrs Lamp Life (max) | Weight (g) | Dimensions (LxDia mm) |
|---------------|-------|-------------------------|----------------|----------|--------------|-----------------|------------------------|---------------|--------------------------|
| 146214 | 8.5W | 2700K / 80 | 1055 | Ν | E27 | 124 | 15,000 | 34 | 104×60 |
| 710337 | 8.5W | 2700K / 80 | 1055 | Ν | B22 | 124 | 15,000 | 35 | 102x60 |





13

FILAMENT CLASSIC LED | ECONOMY SERIES with 2 Year Warranty

9.5W FILAMENT CLASSIC





WATTAGE > 9.5W LUMENS > 1055 HOURS LAMP LIFE > 15,000 DIMMABLE > YES COLOUR TEMP. > 2700K LAMP BASE > E27/B22

ECONOMY SERIES FILAMENT CLASSIC

LED lamps are designed for decorative light fittings, to create a charming and stunning visual effect with colour renering of Ra90 or above; making this a perfect LED lamp for a number of domestic and general commercial applications.

Applications: General domestic and commercial



| Order Code | Watts | Colour Temp (K) /CRI | Lumens (lm) | Dimmable | Lamp Base | Lumen/ Watts | Hrs Lamp Life (max) | Weight (g) | Dimensions (LxDia mm) |
|---------------|-------|-------------------------|----------------|----------|--------------|-----------------|------------------------|---------------|--------------------------|
| 710338 | 9.5W | 2700K / 90 | 1055 | Y | B22 | 111 | 15,000 | 35 | 102x60 |
| 146220 | 9.5W | 2700K / 90 | 1055 | Υ | E27 | 111 | 15,000 | 34 | 104x60 |







11W FILAMENT CLASSIC LED







WATTAGE > 11W LUMENS > 1521 HOURS LAMP LIFE > 15,000 **DIMMABLE > NO** COLOUR TEMP. > 2700K LAMP BASE > E27/B22

ECONOMY SERIES FILAMENT CLASSIC

LED lamps are designed for decorative light fittings, to create a charming and stunning visual effect.

Applications: General domestic and commercial



| Order Code | Watts | Colour Temp (K) /CRI | Lumens (Im) | Dimmable | Lamp Base | Lumen/ Watts | Hrs Lamp Life (max) | Weight (g) | Dimensions (LxDia mm) |
|---------------|-------|-------------------------|----------------|----------|--------------|-----------------|------------------------|---------------|--------------------------|
| 146216 | 11W | 2700K / 80 | 1521 | Ν | E27 | 138 | 15,000 | 45 | 128x70 |
| 710339 | 11W | 2700K / 80 | 1521 | Ν | B22 | 138 | 15,000 | 46 | 126x70 |





3W FILAMENT CANDLE LED







WATTAGE > 3W

LUMENS > 250

HOURS LAMP LIFE > 15,000

DIMMABLE > NO

COLOUR TEMP. > 2700K

LAMP BASE > E27/B22/E14

MEGAMAN® ECONOMY 3W

FILAMENT CANDLE is part of the great performance and value for money Megaman LED filament range. Specifically designed for decorative light fittings, to create a charming and stunning visual effect when an exposed lamp is required.

Applications: General domestic and commercial



| Order Code | Watts | Colour Temp (K) /CRI | Lumens (lm) | Dimmable | Lamp Base | Lumen/ Watts | Hrs Lamp Life (max) | Weight (g) | Dimensions (LxDia mm) |
|---------------|-------|-------------------------|----------------|----------|--------------|-----------------|------------------------|---------------|--------------------------|
| 143264 | 3W | 2700K / 80 | 250 | Ν | E27 | 83 | 15,000 | 18 | 95x35 |
| 143919 | 3W | 2700K / 80 | 250 | Ν | B22 | 83 | 15,000 | 18 | 93x35 |
| 146222 | 3W | 2700K / 80 | 250 | Ν | E14 | 83 | 15,000 | 18 | 97x35 |





4W FILAMENT CANDLE LED







HOURS LAMP LIFE > 15,000

DIMMABLE > NO

COLOUR TEMP. > 2700K

LAMP BASE > E27/B22/E14/B15

MEGAMAN® ECONOMY 4W

FILAMENT CANDLE is part of the great performance and value for money Megaman LED filament range. Specifically designed for decorative light fittings, to create a charming and stunning visual effect when an exposed lamp is required.

Applications: General domestic and commercial



| Order Code | Watts | Colour Temp (K) /CRI | Lumens (lm) | Dimmable | Lamp Base | Lumen/ Watts | Hrs Lamp Life (max) | Weight (g) | Dimensions (LxDia mm) |
|---------------|-------|-------------------------|----------------|----------|--------------|-----------------|------------------------|---------------|--------------------------|
| 709927 | 4W | 2700K / 80 | 470 | Ν | E27 | 117 | 15,000 | 18 | 95x35 |
| 710505 | 4W | 2700K / 80 | 470 | Ν | B15 | 117 | 15,000 | 16 | 93x35 |
| 710506 | 4W | 2700K / 80 | 470 | Ν | B22 | 117 | 15,000 | 18 | 93x35 |
| 146224 | 4W | 2700K / 80 | 470 | Ν | E14 | 117 | 15,000 | 15 | 97x35 |



FILAMENT CANDLE LED | ECONOMY SERIES with 2 Year Warranty

4.2W/5.3W FILAMENT DIMMING CANDLE







WATTAGE > 4.2W/5.3W LUMENS > 470 HOURS LAMP LIFE > 15,000 DIMMABLE > YES COLOUR TEMP. > 2700K LAMP BASE > E27/B22/E14/B15

MEGAMAN® ECONOMY 4.2W/5.3W

FILAMENT CANDLE is part of the great performance and value for money Megaman LED filament range. Specifically designed for decorative light fittings, to create a charming and stunning visual effect when an exposed lamp is required.

Applications: General domestic and commercial



| Order Code | Watts | Colour Temp (K) /CRI | Lumens (lm) | Dimmable | Lamp Base | Lumen/ Watts | Hrs Lamp Life (max) | Weight (g) | Dimensions (LxDia mm) |
|---------------|-------|-------------------------|----------------|----------|--------------|-----------------|------------------------|---------------|--------------------------|
| 146226E | 4.2W | 2700K / 80 | 470 | Y | E14 | 111 | 15,000 | 15 | 97x35 |
| 710507E | 4.2W | 2700K / 80 | 470 | Y | E27 | 111 | 15,000 | 18 | 95x35 |
| 710508 | 5.3W | 2700K / 90 | 470 | Y | B15 | 88 | 15,000 | 16 | 95x35 |
| 710509E | 4.2W | 2700K / 80 | 470 | Y | B22 | 111 | 15,000 | 18 | 93x35 |



FILAMENT GOLF BALL | ECONOMY SERIES with 2 Year Warranty

3W FILAMENT CLASSIC GOLF BALL LED







WATTAGE > 3W LUMENS > 250 HOURS LAMP LIFE > 15,000 DIMMABLE > NO COLOUR TEMP. > 2700K LAMP BASE > E14

MEGAMAN[®] ECONOMY 3W

FILAMENT GOLF BALL is part of the great performance and value for money Megaman LED filament range. Specifically designed for decorative light fittings, to create a charming and stunning visual effect when an exposed lamp is required.

Applications: General domestic and commercial



| Order Code | Watts | Colour Temp (K) /CRI | Lumens (Im) | Dimmable | Lamp Base | Lumen/ Watts | Hrs Lamp Life (max) | Weight (g) | Dimensions (LxDia mm) |
|---------------|-------|-------------------------|----------------|----------|--------------|-----------------|------------------------|---------------|--------------------------|
| 146228 | 3W | 2700K / 80 | 250 | Ν | E14 | 83 | 15,000 | 15 | 79x45 |



FILAMENT GOLF BALL | ECONOMY SERIES with 2 Year Warranty

4W FILAMENT CLASSIC GOLF BALL







WATTAGE > 4W

LUMENS > 470

HOURS LAMP LIFE > 15,000

DIMMABLE > NO

COLOUR TEMP. > 2700K

LAMP BASE > E14

MEGAMAN® ECONOMY 4W

FILAMENT GOLF BALL is part of the great performance and value for money Megaman LED filament range. Specifically designed for decorative light fittings, to create a charming and stunning visual effect when an exposed lamp is required.

Applications: General domestic and commercial



| Order Code | Watts | Colour Temp (K) /CRI | Lumens (Im) | Dimmable | Lamp Base | Lumen/ Watts | Hrs Lamp Life (max) | Weight (g) | Dimensions (LxDia mm) |
|---------------|-------|-------------------------|----------------|----------|--------------|-----------------|------------------------|---------------|--------------------------|
| 146230 | 4W | 2700K / 80 | 470 | Ν | E14 | 117 | 15,000 | 17 | 79x45 |



1/60

03

FILAMENT GOLF BALL | ECONOMY SERIES with 2 Year Warranty

4.2W FILAMENT CLASSIC DIMMING GOLF BALL LED





WATTAGE > 4.2W

LUMENS > 470

HOURS LAMP LIFE > 15,000

DIMMABLE > YES

COLOUR TEMP. > 2700K

LAMP BASE > E14

MEGAMAN® ECONOMY 4.2W

FILAMENT GOLF BALL is part of the great performance and value for money Megaman LED filament range with colour rendering of Ra80 or above. Specifically designed for decorative light fittings, to create a charming and stunning visual effect when an exposed lamp is required.

Applications: General domestic and commercial



| Order Code | Watts | Colour Temp (K) /CRI | Lumens (Im) | Dimmable | Lamp Base | Lumen/ Watts | Hrs Lamp Life (max) | Weight (g) | Dimensions (LxDia mm) |
|---------------|-------|-------------------------|----------------|----------|--------------|-----------------|------------------------|---------------|--------------------------|
| 711385 | 4.2W | 2700K / 80 | 470 | Υ | E14 | 111 | 15,000 | 17 | 79x45 |





FILAMENT ST64 LED | ECONOMY SERIES with 2 Year Warranty

1.9W GOLD FILAMENT ST64 LED







WATTAGE > 1.9W

LUMENS > 200

HOURS LAMP LIFE > 15,000

DIMMABLE > NO

COLOUR TEMP. > 2000K

LAMP BASE > E27

THE 1.9W ECONOMY GOLD

FILAMENT ST64 lamp is part of the great performance and value for money Megaman LED filament range. Specifically designed for decorative light fittings, to create a charming and stunning visual effect when an exposed lamp is required.

Applications: General domestic and commercial



| Order Code | Watts | Colour Temp (K) /CRI | Lumens (Im) | Dimmable | Lamp Base | Lumen/ Watts | Hrs Lamp Life (max) | Weight (g) | Dimensions (LxDia mm) |
|---------------|-------|-------------------------|----------------|----------|--------------|-----------------|------------------------|---------------|--------------------------|
| 146238 | 1.9W | 2000K / 80 | 200 | Ν | E27 | 111 | 15,000 | 47 | 140x64 |



FILAMENT ST64 LED | ECONOMY SERIES with 2 Year Warranty

4.5W FILAMENT ST64 LED







WATTAGE > 4.5W

LUMENS > 470

HOURS LAMP LIFE > 15,000

DIMMABLE > NO

COLOUR TEMP. > 2700K

LAMP BASE > E27

THE MEGAMAN 4.5W ST64

FILAMENT LED is designed with a 2700K colour temperature to provide a warm illumination perfect for creating mood lighting. This new trendy decorative lamp range is perfect for restaurant and bar applications.

Applications: General domestic and commercial



| Order Code | Watts | Colour Temp (K) /CRI | Lumens (Im) | Dimmable | Lamp Base | Lumen/ Watts | Hrs Lamp Life (max) | Weight (g) | Dimensions (LxDia mm) |
|---------------|-------|-------------------------|----------------|----------|--------------|-----------------|------------------------|---------------|--------------------------|
| 146234 | 4.5W | 2700K / 80 | 470 | Ν | E27 | 104 | 15,000 | 44 | 140x64 |





2YR

WARRANTY

FILAMENT ST64 LED | ECONOMY SERIES with 2 Year Warranty

7W FILAMENT ST64





WATTAGE > 7W

LUMENS > 810

HOURS LAMP LIFE > 15,000

DIMMABLE > NO

COLOUR TEMP. > 2700K

LAMP BASE > E27

THE MEGAMAN 7W ST64

FILAMENT LED is designed with a 2700K colour temperature to provide a warm illumination perfect for creating mood lighting. This new trendy decorative lamp range is perfect for restaurant and bar applications.

Applications: General domestic and commercial

LAMP BASE



| Order Code | Watts | Colour Temp (K) /CRI | Lumens (Im) | Dimmable | Lamp Base | Lumen/ Watts | Hrs Lamp Life (max) | Weight (g) | Dimensions (LxDia mm) |
|---------------|-------|-------------------------|----------------|----------|--------------|-----------------|------------------------|---------------|--------------------------|
| 146236 | 7W | 2700K / 80 | 810 | Ν | E27 | 115 | 15,000 | 47 | 140x64 |

MEGAMAN® LED LAMPS | FILAMENT ST64 LED

MEGAMAN

MEGAMAN®

T8 TUBE LED | **PROFESSIONAL SERIES** with 3 Year Warranty





T8 TUBE LED | PROFESSIONAL SERIES with 3 Year Warranty

9W/16W/23W T8 TUBE





WATTAGE > 9W/16W/23W

LUMENS > 920-2400

HOURS LAMP LIFE > 30,000

DIMMABLE > NO

COLOUR TEMP. > 4000K

LAMP BASE > G13

THE MEGAMAN LED TUBE is

compatible with traditional magnetic ballasts making it a perfect alternative to traditional T8 fluorescent tubes.

Requires use of starter replacement, and shouldn't usually require re-wiring.

Applications: General domestic and commercial



| Order Code | Watts | Colour Temp (K) /CRI | Lumens (lm) | Dimmable | Lamp Base | Lumen/ Watts | Hrs Lamp Life (max) | Weight (g) | Dimensions (LxDia mm) |
|---------------|-------|-------------------------|----------------|----------|--------------|-----------------|------------------------|---------------|--------------------------|
| 174110 | 9W | 4000K / 80 | 920 | Ν | G13 | 102 | 30,000 | 105 | 603x28 (2ft) |
| 174112 | 16W | 4000K / 80 | 1700 | Ν | G13 | 106 | 30,000 | 194 | 1212x28 (4ft) |
| 174114 | 23W | 4000K / 80 | 2400 | Ν | G13 | 104 | 30,000 | 230 | 1513x28 (5ft) |



PAR30s LED | ECONOMY SERIES with 2 Year Warranty

10.5W PAR30s LED





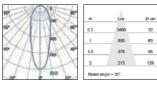


WATTAGE > 10.5W LUMENS > 700 HOURS LAMP LIFE > 15,000 **DIMMABLE > NO COLOUR TEMP. > 2800K/4000K** LAMP BASE > E27

MEGAMAN'S PAR30s is a direct replacement for the traditional halogen PAR30s in size and shape. With diffuser glass design, it delivers even light distribution.

Applications: General domestic and commercial

141825 / 141846





| Order Code | Watts | Colour Temp (K) /CRI | Lumens (lm) | Dimmable | Lamp Base | Lumen/ Watts | Hrs Lamp Life (max) | Weight (g) | Dimensions (LxDia mm) |
|---------------|-------|-------------------------|----------------|----------|--------------|-----------------|------------------------|---------------|--------------------------|
| 141825 | 10.5W | 2800K / 80 | 700 | Ν | E27 | 66 | 15,000 | 102 | 88x95 |
| 141846 | 10.5W | 4000K / 80 | 700 | Ν | E27 | 66 | 15,000 | 102 | 88x95 |

GX53 LED | ECONOMY SERIES with 2 Year Warranty

5W GX53 LED







WATTAGE > 5W

LUMENS > 300

HOURS LAMP LIFE > 15,000

DIMMABLE > NO

COLOUR TEMP. > 2800K/4000K

LAMP BASE > GX53

ECONOMY SERIES GX53 is a slim profile lamp, designed for surface mounted and recessed cabinet lighting.

Applications: General domestic and commercial



| Order Code | Watts | Colour Temp (K) /CRI | Lumens (Im) | Dimmable | Lamp Base | Lumen/ Watts | Hrs Lamp Life (max) | Weight (g) | Dimensions (LxDia mm) |
|---------------|-------|-------------------------|----------------|----------|--------------|-----------------|------------------------|---------------|--------------------------|
| 147365 | 5W | 2800K / 80 | 300 | Ν | GX53 | 60 | 15,000 | 43 | 24x75 |
| 147379 | 5W | 4000K / 80 | 300 | Ν | GX53 | 60 | 15,000 | 43 | 24x75 |



GX53 LED | ECONOMY SERIES with 2 Year Warranty

6W GX53 LED







WATTAGE > 6W

LUMENS > 520

HOURS LAMP LIFE > 15,000

DIMMABLE > NO

COLOUR TEMP. > 2800K/4000K

LAMP BASE > GX53

ECONOMY SERIES 6W GX53 is a slim profile lamp, designed for surface mounted and recessed cabinet lighting.

Applications: General domestic and commercial



| Order Code | Watts | Colour Temp (K) /CRI | Lumens (Im) | Dimmable | Lamp Base | Lumen/ Watts | Hrs Lamp Life (max) | Weight (g) | Dimensions (LxDia mm) |
|---------------|-------|-------------------------|----------------|----------|--------------|-----------------|------------------------|---------------|--------------------------|
| 147540 | 6W | 2800K / 80 | 520 | Ν | GX53 | 86 | 15,000 | 56 | 24x75 |
| 147542 | 6W | 4000K / 80 | 520 | Ν | GX53 | 86 | 15,000 | 56 | 24x75 |

2YR

WARRANTY

G9 LED | ECONOMY SERIES with 2 Year Warranty







WATTAGE > 2W

LUMENS > 180

HOURS LAMP LIFE > 15,000

DIMMABLE > NO

COLOUR TEMP. > 2800K

LAMP BASE > 69

MEGAMAN* 2W GU9 LED is the perfect eco-saving replacement for energy hungry Halogen G9s. Thanks to their intelligently designed profiles, our G9 LED range is able to fit easily into the compact luminaires they're designed to fit into..

Applications: General domestic and commercial



| Order Code | Watts | Colour Temp (K) /CRI | Lumens (Im) | Dimmable | Lamp Base | Lumen/ Watts | Hrs Lamp Life (max) | Weight (g) | Dimensions (LxDia mm) |
|---------------|-------|-------------------------|----------------|----------|--------------|-----------------|------------------------|---------------|--------------------------|
| 142400 | 2W | 2800K / 80 | 180 | Ν | G9 | 90 | 15,000 | 7 | 43x19 |



G9 LED | ECONOMY SERIES with 2 Year Warranty

3.5W G9 DIMMING LED







WATTAGE > 3.5W

LUMENS > 300

HOURS LAMP LIFE > 15,000

DIMMABLE > YES

COLOUR TEMP. > 2800K

LAMP BASE > 69

MEGAMAN* 2W G9 LED is the perfect eco-saving replacement for energy hungry Halogen G9s. Thanks to their intelligently designed profiles, our G9 LED range is able to fit easily into the compact luminaires they're designed to fit into..

Applications: General domestic and commercial



| Order Code | Watts | Colour Temp (K) /CRI | Lumens (Im) | Dimmable | Lamp Base | Lumen/ Watts | Hrs Lamp Life (max) | Weight (g) | Dimensions (LxDia mm) |
|---------------|-------|-------------------------|----------------|----------|--------------|-----------------|------------------------|---------------|--------------------------|
| 142403 | 3.5W | 2800K / 80 | 300 | Y | G9 | 85 | 15,000 | 7 | 55x18 |

G4 LED | ECONOMY SERIES with 2 Year Warranty

1.8W G4





WATTAGE > 1.8W

LUMENS > 180

HOURS LAMP LIFE > 15,000

DIMMABLE > NO

COLOUR TEMP. > 2800K

LAMP BASE > G4

MEGAMAN[®] latest G4 LED lamp is now even smaller, which means it is now suitable for even more decorative fittings. Utilising revolutionary back to back mounted LED chips, meaning it performs exactly the same as the halogen lamp it was designed to replace.

Applications: General domestic and commercial



| Order Code | Watts | Colour Temp (K) /CRI | Lumens (Im) | Dimmable | Lamp Base | Lumen/ Watts | Hrs Lamp Life (max) | Weight (g) | Dimensions (LxDia mm) |
|---------------|-------|-------------------------|----------------|----------|--------------|-----------------|------------------------|---------------|--------------------------|
| 142950 | 1.8W | 2800K / 80 | 180 | N | G4 | 100 | 15,000 | 2 | 37x10 |





CLUSTERLITE® | PROFESSIONAL SERIES with 3 Year Warranty

27W /32W/33W CLUSTERLITE® ACTIVE COOLING LED







WATTAGE > 27W/32W/33W

LUMENS > 2800-5000

HOURS LAMP LIFE > 35,000

DIMMABLE > NO

COLOUR TEMP. > 4000K

LAMP BASE > E27

MEGAMAN® CLUSTERLITE® offers

impressive lumen output, making it the perfect replacement for metal halide lamps. Immense illumination output for large-scale commercial and industrial applications. Active cooling promotes better control of the thermals allowing for improved lamp performance, efficiency and life.

Applications:

Large-scale and demanding commercial applications



| Order Code | Watts | Colour Temp (K) /CRI | Lumens (Im) | Dimmable | Lamp Base | Lumen/ Watts | Hrs Lamp Life (max) | Weight (g) | Dimensions (LxDia mm) |
|---------------|-------|-------------------------|----------------|----------|--------------|-----------------|------------------------|---------------|--------------------------|
| 804602 | 27W | 4000K / 80 | 2800 | Ν | E27 | 103 | 35,000 | 304 | 195x63 |
| 804604 | 32W | 4000K / 80 | 4160 | Ν | E27 | 130 | 35,000 | 310 | 195x63 |
| 804606 | 33W | 4000K / 80 | 5000 | Ν | E27 | 151 | 35,000 | 308 | 195x63 |



CLUSTERLITE® | PROFESSIONAL SERIES with 3 Year Warranty

46W CLUSTERLITE® ACTIVE COOLING LED







WATTAGE > 46W

LUMENS > 7000

HOURS LAMP LIFE > 35,000

DIMMABLE > NO

COLOUR TEMP. > 4000K

LAMP BASE > E27

MEGAMAN® CLUSTERLITE® offers

impressive lumen output, making it the perfect replacement for metal halide lamps. Immense illumination output for large-scale commercial and industrial applications. Active cooling promotes better control of the thermals allowing for improved lamp performance, efficiency and life.

Applications:

Large-scale and demanding commercial applications

LAMP BASE



Order Watts Colour Temp Weight Lumens Dimmable Lamp Lumen/ Hrs Lamp Dimensions Code (K) /CRI (lm) Base Watts Life (max) (g) (LxDia mm) 804608 46W 4000K / 80 7000 Ν E27 152 35.000 367 225x63



CLUSTERLITE® | PROFESSIONAL SERIES with 3 Year Warranty

32W CLUSTERLITE® PASSIVE COOLING LED







WATTAGE > 32W

LUMENS > 4200

HOURS LAMP LIFE > 30,000

DIMMABLE > NO

COLOUR TEMP. > 4000K

LAMP BASE > E27

MEGAMAN* 32W CLUSTERLITE* LED offers impressive lumen output, making it the perfect replacement for metal halide lamps. Immense illumination output for large-scale commercial and industrial applications. Passive cooling promotes simpler design, along with no running noise.

Applications: Large-scale and demanding commercial applications



| Order Code | Watts | Colour Temp (K) /CRI | Lumens (Im) | Dimmable | Lamp Base | Lumen/ Watts | Hrs Lamp Life (max) | Weight (g) | Dimensions (LxDia mm) |
|---------------|-------|-------------------------|----------------|----------|--------------|-----------------|------------------------|---------------|--------------------------|
| 804610 | 32W | 4000K / 80 | 4200 | Ν | E27 | 131 | 30,000 | 311 | 195×63 |





PRODUCT INDEX

LED FIXTURES

Find the MEGAMAN® LED Fixtures you are looking for by using either product order code or product name.

PRODUCT INDEX | LED FIXTURES

| 30212 | 6 | 142616 | 110 | 146230 | 145 | 164014 | 41 | 190796 | 25 |
|----------------|---------|--------|-----|--------|----------|--------|----------|--------|----------|
| 30212 30212 | 60 | 142618 | 110 | 146230 | 145 | 164014 | 41 | 190798 | 25 25 |
| 0212 | 6 | 142618 | 110 | 146234 | 148 | 174110 | 151 | 190798 | 23 |
| 0214 | 60 | 142620 | 111 | 146238 | 149 | 174110 | 151 | 190800 | 22 |
| 0214 | 7 | 142622 | 112 | 140238 | 147 | 174112 | 151 | 190800 | 24 |
| 30340 30342 | 7 | 142624 | 112 | 147305 | 153 | 180294 | 12 | 191000 | 23 |
| 40500 | 7 99 | 142626 | 108 | 147540 | 153 | 180294 | 12 | 191002 | 23 |
| 40502 | 99 | 142632 | 108 | 147542 | 154 | 180344 | 19 | 191004 | 23 |
| 40502 | 104 | 142632 | 133 | 148174 | 123 | 180344 | 19 | 191008 | 23 |
| 40506 | 104 | 142634 | 133 | 148390 | 123 | 180348 | 19 | 519030 | 29 |
| 40508 | 104 | 142950 | 157 | 148392 | 118 | 180350 | 19 | 519036 | 23 |
| 40510 | 98 | 143264 | 141 | 161001 | 43 | 180360 | 21 | 519038 | 28 |
| 40512 | 98 | 143300 | 124 | 161003 | 43 | 180362 | 21 | 519040 | 28 |
| 40514 | 98 | 143302 | 124 | 161003 | 43 | 180364 | 21 | 519040 | 28 |
| 10514 | 107 | 143304 | 124 | 161004 | 43 | 180366 | 21 | 707171 | 130 |
| 40518 | 107 | 143304 | 124 | 161010 | 42 | 180368 | 21 | 709927 | 14 |
| 40520 | 107 | 143308 | 125 | 161013 | 42 | 180370 | 21 | 710264 | 15 |
| 40522 | 105 | 143310 | 125 | 161013 | 42 | 180372 | 21 | 710267 | 14 |
| 40524 | 105 | 143312 | 125 | 161016 | 42 | 180374 | 21 | 710274 | 15 |
| 40526 | 105 | 143314 | 125 | 161017 | 42 | 180376 | 21 | 710286 | 14 |
| 41510 | 103 | 143316 | 115 | 161019 | 42 | 180378 | 21 | 710286 | 16 |
| 41580 | 101 | 143318 | 115 | 161020 | 42 | 180380 | 19 | 710297 | 17 |
| 41825 | 152 | 143350 | 125 | 161022 | 42 | 180382 | 19 | 710298 | 17 |
| 41846 | 152 | 143352 | 125 | 161023 | 42 | 180384 | 19 | 710325 | 17 |
| 42220 | 103 | 143354 | 125 | 161025 | 42 | 180386 | 19 | 710327 | 17 |
| 42222 | 103 | 143356 | 125 | 161026 | 42 | 180388 | 19 | 710337 | 138 |
| 42224 | 103 | 143360 | 114 | 161028 | 42 | 180390 | 19 | 710338 | 13 |
| 42400 | 155 | 143362 | 114 | 161029 | 42 | 180392 | 19 | 710339 | 140 |
| 42403 | 156 | 143370 | 115 | 161031 | 42 | 180394 | 19 | 710354 | 16 |
| 42532 | 116 | 143372 | 115 | 161032 | 42 | 180396 | 19 | 710386 | 17 |
| 42534 | 116 | 143374 | 115 | 161034 | 42 | 180398 | 19 | 710387 | 17 |
| 42544 | 126 | 143376 | 115 | 161035 | 42 | 190550 | 9 | 710390 | 100 |
| 42546 | 126 | 143390 | 129 | 161035 | 42 | 190552 | 9 | 710390 | 10 |
| 42550 | 120 | 143392 | 129 | 161038 | 42 | 190554 | 9 | 710430 | 15 |
| 42554 | 120 | 143394 | 129 | 161040 | 42 | 190556 | 9 | 710430 | 16 |
| 42558 | 127 | 143919 | 141 | 161041 | 42 | 190574 | 8 | 710438 | 16 |
| 42560 | 127 | 144000 | 106 | 161043 | 42 | 190576 | 8 | 710464 | 117 |
| 42564 | 127 | 144002 | 106 | 161044 | 42 | 190578 | 8 | 710465 | 117 |
| 42566 | 127 | 144004 | 39 | 161046 | 42 | 190580 | 8 | 710466 | 117 |
| 42568 | 119 | 144006 | 39 | 161047 | 42 | 190582 | 8 | 710467 | 117 |
| 42570 | 119 | 146210 | 135 | 161047 | 42 | 190584 | 8 | 710474 | 84 |
| 42576 | 120 | 146212 | 136 | 161049 | 42 | 190586 | 8 | 710476 | 85 |
| 42578 | 120 | 146212 | 138 | 161050 | 42 | 190588 | 8 | 710478 | 85 |
| 42580 | 120 | 146216 | 140 | 161052 | 42 | 190706 | 10 | 710479 | 85 |
| 42580 | 122 | 146218 | 137 | 161052 | 42 | 190740 | 22 | 710480 | 88 |
| +2580 42582 | 122 | 146220 | 137 | 161053 | 42 | 190740 | 22 | 710480 | 89 |
| +2582 42582 | 121 | 146220 | 139 | 161055 | 42 | 190740 | 24 | 710481 | 90 |
| 42582 42584 | 122 | 146222 | 141 | 164004 | 42 37 | 190742 | 22 | 710482 | 90 |
| 42584 42586 | 130 | 146224 | 142 | 164004 | 37 | 190742 | 24 22 | 710485 | 91 |
| 42586 42588 | 130 | 146226 | 143 | 164006 | 41 | 190750 | 22 | 710485 | 92 86 |

MEGAMAN®

PRODUCT INDEX | LED FIXTURES

| ORDER CODE | PAGE Number | | | | | PRODUCT NAME | PAGE NUMBER |
|---------------|----------------|--------|-----|---------------|-----|-----------------|----------------|
| 710488 | 87 | 711088 | 26 | 711346 | 26 | BERTO | 7 |
| 710489 | 86 | 711102 | 22 | 711347 | 22 | BERTO | 61 |
| 10489 | 87 | 711107 | 127 | 711365 | 127 | DINO 2 | 23 |
| 10491 | 85 | 711108 | 127 | 711366 | 127 | DINO FARM | 25 |
| /10492 | 86 | 711109 | 131 | 711385 | 131 | EKON | 32 |
| 710492 | 87 | 711110 | 131 | 711403 | 131 | ESTELA 2 | 33 |
| 710505 | 142 | 711111 | 131 | 711411 | 131 | FARRON | 21 |
| 710506 | 142 | 711112 | 131 | 711412 | 131 | FONDA | 17 |
| 10507 | 143 | 711113 | 131 | 711413 | 131 | GABIO | 9 |
| 710508 | 143 | 711114 | 131 | 711417 | 131 | GARRON | 73 |
| 710509 | 143 | 711126 | 77 | 711418 | 77 | GEO 2 | 11 |
| 710675 | 61 | 711128 | 77 | 711419 | 77 | KANA | 81 |
| 710676 | 61 | 711140 | 77 | 711420 | 77 | KATIA | 69 |
| 10677 | 13 | 711142 | 77 | 711421 | 77 | KEO | 63 |
| 710689 | 31 | 711163 | 126 | 790704 | 126 | MARCO | 41 |
| 710691 | 31 | 711181 | 120 | 804602 | 120 | MARCO MIDI | 39 |
| 710709 | 31 | 711182 | 120 | 804604 | 120 | MARCO MINI | 37 |
| 710729 | 10 | 711183 | 27 | 804606 | 27 | MILENA | 31 |
| 710830 | 12 | 711260 | 63 | 804608 | 63 | MILENALITE | 79 |
| 710842 | 12 | 711260 | 63 | 804610 | 63 | RENZO | 15 |
| 710842 | 79 | 711263 | 63 | 710502BACKLIT | 63 | ROCCA | 75 |
| | | | | | | | |
| 710872 | 79 | 711264 | 62 | 710502SIDELIT | 62 | RONDA | 71 29 |
| 710873 | 79 | 711285 | 65 | 710502BACKLIT | 65 | TEGO | |
| 710874 | 79 | 711286 | 65 | 710502SIDELIT | 65 | TEGO 2 | 27 |
| 710875 | 79 | 711288 | 65 | | | TEGO SLIM | 77 |
| 710876 | 79 | 711289 | 65 | | | TITO | 32 |
| 710889 | 13 | 711291 | 65 | | | TONO | 19 |
| 710890 | 13 | 711292 | 67 | | | TOTT 2 | 13 |
| 710891 | 13 | 711293 | 67 | | | VOSS | 65 |
| 710931 | 11 | 711295 | 67 | | | VOSS | 67 |
| 710933 | 6 | 711320 | 62 | | | XAVIER | 33 |
| 710933 | 60 | 711321 | 62 | | | | |
| 710940 | 6 | 711322 | 62 | | | | |
| 710940 | 60 | 711323 | 62 | | | | |
| 710941 | 6 | 711329 | 69 | | | | |
| 710941 | 60 | 711330 | 69 | | | | |
| 710971 | 10 | 711331 | 69 | | | | |
| 711044 | 54 | 711332 | 69 | | | | |
| 711045 | 55 | 711334 | 73 | | | | |
| 711046 | 52 | 711335 | 73 | | | | |
| 711047 | 53 | 711336 | 73 | | | | |
| 11048 | 56 | 711337 | 73 | | | | |
| /11049 | 49 | 711338 | 73 | | | | |
| 11050 | 48 | 711339 | 73 | | | | |
| 711051 | 47 | 711340 | 73 | | | | |
| 711052 | 46 | 711341 | 73 | | | | |
| 711081 | 61 | 711342 | 75 | | | | |
| 711082 | 61 | 711343 | 75 | | | | |
| 711085 | 26 | 711344 | 75 | | | | |
| 711087 | 26 | 711345 | 75 | | | | |



6

MEGAMAN[®] PERFORMA FONDA. Plug-and-play IP66 and IK10 LED bulkhead.

Go to page 16 to see the full details.









GU10 LED | ECONOMY SERIES with 2 Year Warranty

GEO 2 IP65 LED HIGH BAY with Selectable Wattage

36-150W | 4000K | 10500-21000Im | 50,000hrs | Dimmable













121212121

Megaman (UK) Limited Megaman House 2 Quadrant Park Mundells Welwyn Garden City Herts AL7 1FS

T: +44 (0)1707 386000 F: +44 (0)1707 386001 E: sales@megamanuk.com



Follow us @megamanukItd

© MEGAMAN® (UK) LTD APRIL 2022

All information stated is correct at the time of printing and subject to change without prior notice.



ARE

HEGAMAN

TROATAN





and a second