INSTALLATION MANUAL

Eastbrook

Eastbrook Road, Gloucester GL4 3DB Technical Helpline: 01452 317890 email: technical@eastbrookco.com

Eastbrook Code	Adjustment	Eastbrook Code	Adjustment
69.0069	970-1000	69.0070	1070-1100
69.0071	1170-1200	69.0072	1370-1400
69.0073	1570-1600		



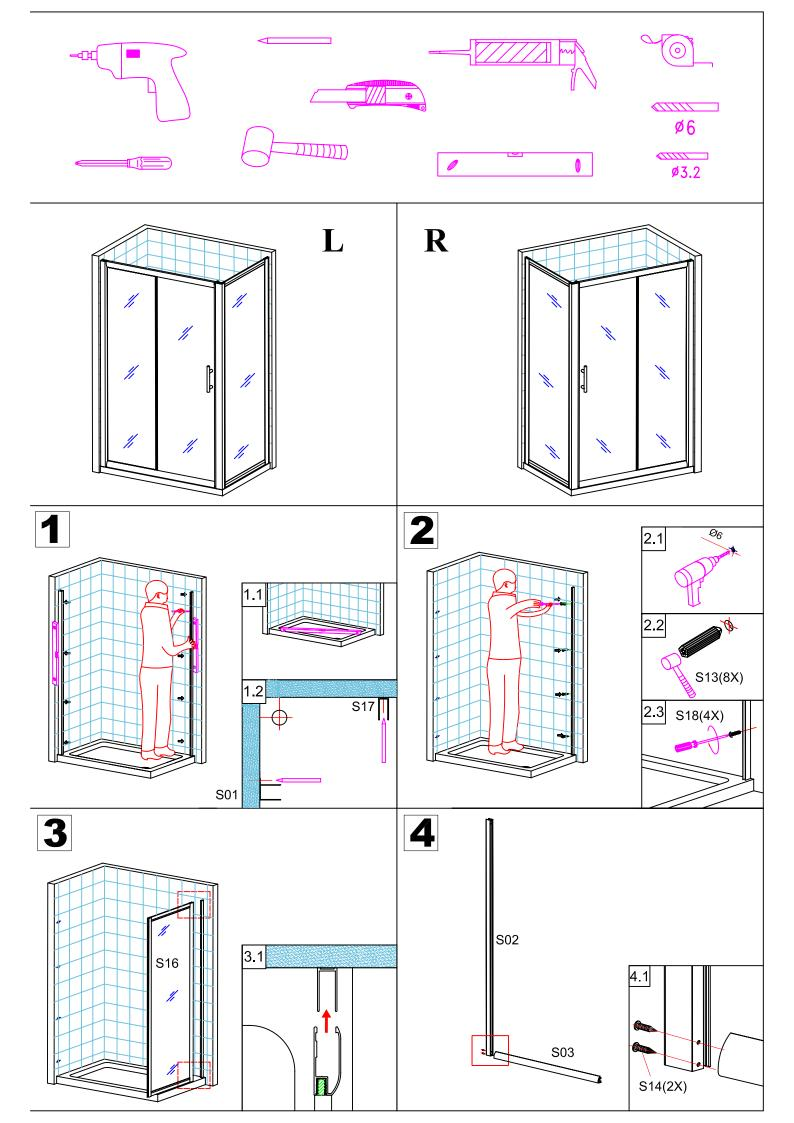


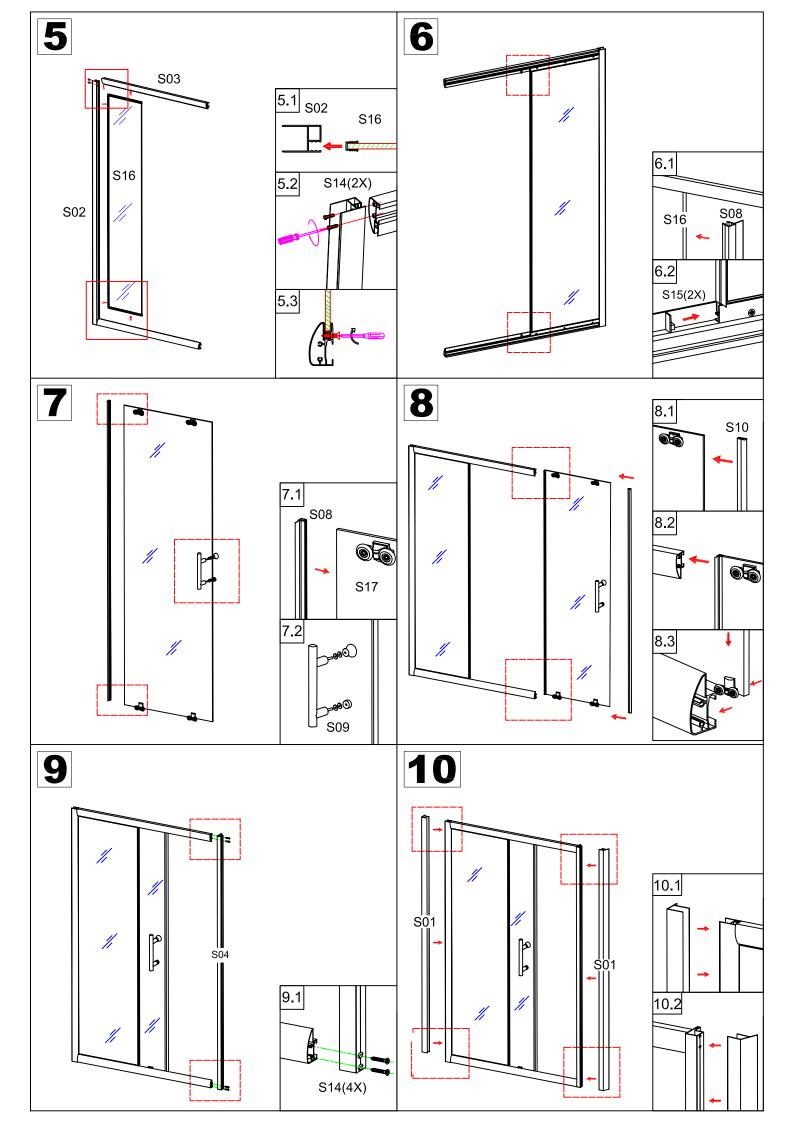


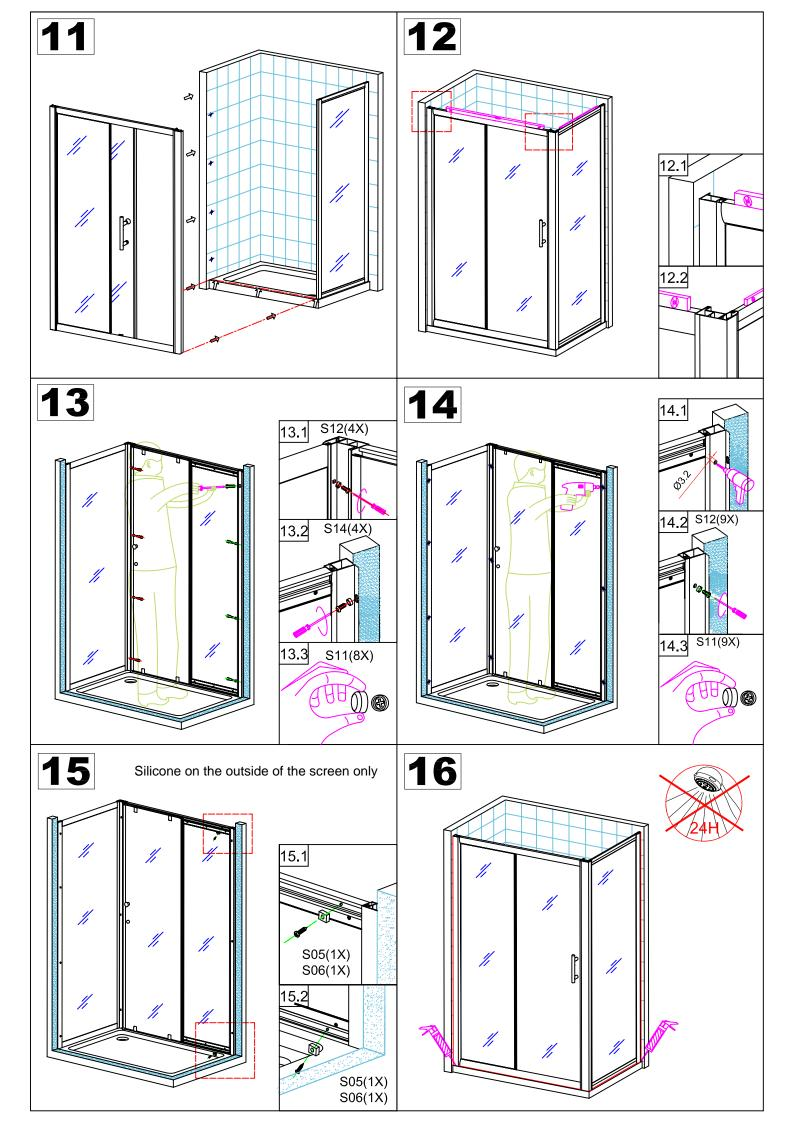




B532+B551 S05 S06 S18 S14 S03 S11 S11 S13 **S**07 S15 S14 S14 S16 S12 SÖ8 S09 |∥ S04 S02 S17 S16 SÖ8 S10 S07 S06 S12 S05 S03 S12 This product should only be fixed by a fully qualified installer S01 S04 S02 S03 S05 S06 ST4 2X S07 S09 S08 S10 S11 S12 ST4 2X 1X 17X 13X 3X 1X S13 S14 S15 S18 30 ST4 ST4 12X 2X 4X







Cleaning & Maintenance

Don't clean the shower enclosure with irritant detergent such as alcohol, bleach or other chemical cleaners.

Only clean with warm soapy water.

After the installation is completed, should you find that there is notable noise when the glass door moves, you may add a small quantity of lubricant onto the roller wheel, slipping hook and the track.

Helpline: 01452 317890