# W. C. fixing sets WCN





Eastbrook Road, Gloucester GL4 3DB Technical Helpline: 01452 317890 email: technical@eastbrookco.com



### Description

#### **WCN**

- · Standard WC fixing with chrome or white coloured cap.
- · Brass screw with hexagon head and slot.
- A large snap-fit sleeve compensates for fairly large or slightly mis-formed holes drilled through the porcelain.
- · Also suitable for fixing mirrors and ceramic shelves.

#### S 8 D 70

- · WC fixing with white and chrome-coloured cap.
- · Brass screw with hexagon head and slot.

#### S8RD

- Standard WC fixing with white and chrome-coloured cap.
- · Brass screw with hexagon head and slot.
- The plug's collar cleanly closes off the drill hole and enables the cap to fit securely into place.

### WL

- Fixing set consisting of S-Plug, wood screw and washer.
- For fixing boilers, stationary electric appliances, gas heaters, cisterns, etc.

## Advantages/benefits

- · Simple and quick installation.
- · Shapely designed and easy to clean.
- · Snap-fit sleeve ensures that the cap is seated securely and permanently.

# Examples of use

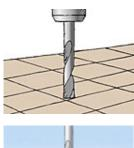


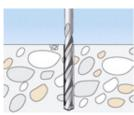


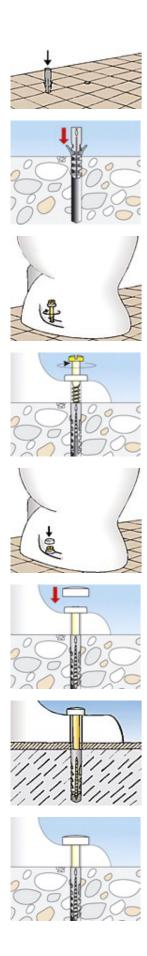
# Installation

# Type of installation

- WCN and S 8 D preferred flush and push-through installation.
- **S 8 RD** for push-through installation.
- WL for flush installation.







Туре		ETA DIBt	ID	Contents per plastic bag [pcs]		Outer carton [pcs]	GTIN (EAN Code)
	060561	-	5				4006209605615
WCN 2	060562	-		2 wall plugs S 8, 2 brass screws 6 x 70 6kt., 2 cover caps chrome, 2 snap-fit sleeves	50	50	4006209605622