

CONGRATULATIONS

You are the proud owner of an exclusive Kelmscott Aluminium Radiator which has been specially produced by our craftsmen who would wish you to enjoy many years of satisfaction from it.

INSTALLATION

This product must be installed by a fully qualified engineer.

- Please consider using an Eastbrook Valve Set this will ensure that your radiator looks its best with matching radiator valves.
- On commissioning, flush the central heating system thoroughly using a proprietary solution to
 ensure that aggressive substances such as fluxes and manufacturing residue, from which internal
 surfaces of your radiator can sustain irreparable damage are removed. An appropriately
 approved corrosion inhibitor <u>must</u> be subsequently added to the heating system in order to
 protect the radiator and other parts of the central heating system to promo te extended operating
 lifespan.

MAINTENANCE

- From time to time it is advisable to clean your towel rail with a warm damp cloth. Never use any form of abrasive cleaner or chemical.
- Corrosion inhibitor must also be regularly maintained, please cosult your engineer for details.

IMPORTANT

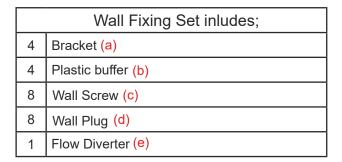
Kelmscott Aluminium Radiators are not suitable for use on direct central heating systems. Please consult your engineer or supplier.

WARRANTY

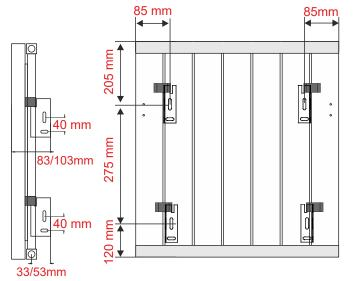
Your Kelmscott Aluminium Radiator is fully warrented for five years in respect of defective materials and workmanship and subject to installation being carried out by a qualified engineer in accordance with good practice and corrosion inhibitors being regularly maintained.

REMEMBER Excellence is worth looking after.

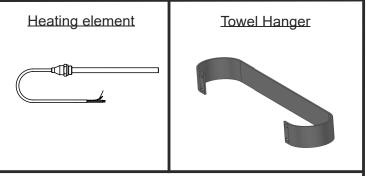
HELPLINE Phone: 01452 317890
HELPLINE email: technical@eastbrookco.com



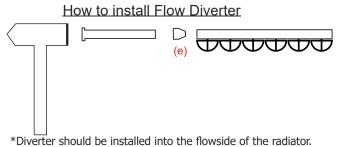
Bleed valve & blanking plug come installed on the radiator.



*600mm height radiators have one hanger fixing position located 150mm from the top of the radiator.



Heating Element and Towel Hanger sold seperately



Profile Quantity of radiator	Install the flow diverter
4,5,6,7	Between the first and second profile
9,12,15,17	Between the second and third profile

Profile Quantity	4	5	6	7	9	12	15	17
W (mm)	275	345	415	485	625	835	1045	1185

